Confidential
MAFF

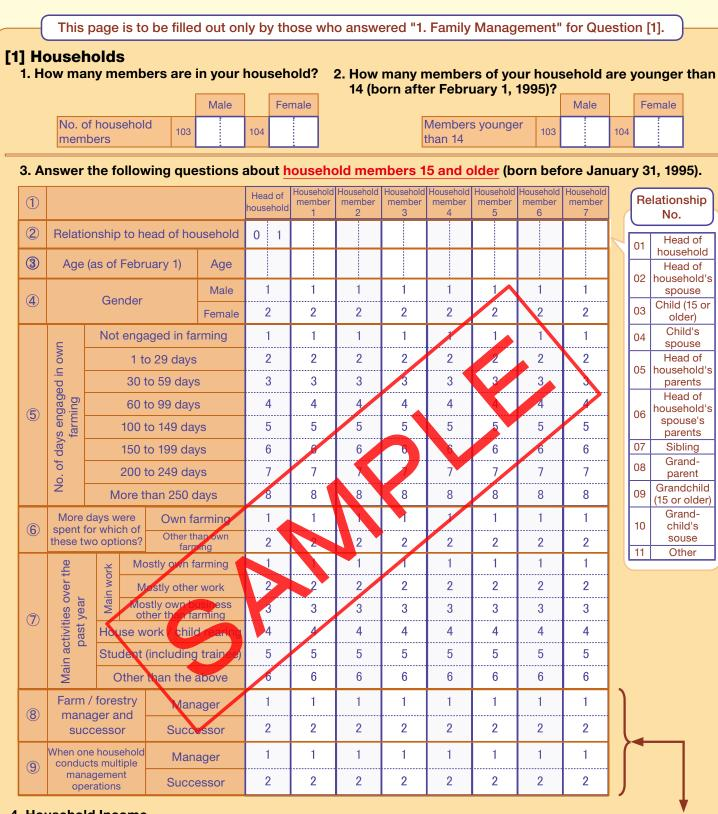
for grazing without dividing up the land for each

household.

Questionnaire for Survey of Agriculture and Forestry Management Entities 2010 World Census of Agriculture and Forestry As of February 1, 2010

Agriculture and Forestry As of February 1, 2010

nis survey form will not be used for any pompiling statistics, so please fill it in fully ar		than	Munic	ipality Former Rui Municipality Comm		Re	f. No.
me of manager or representative of agricultural / fores	try management er	ntity				ime o icipal	
dress	Telepho	ne Numbe				loipu	
					J		
Overview of Management Entity Is the farm or forest managed by a famil a circle in the box corresponding to the		со	rpora	gement performe te institution? D onding to the bes	raw a circle i	n the	e bo
answer.		No	t an in			102	
101				cultural producers' c	opperative	_	
Managed by a family 1				poration		02	
Not managed by a family 2				Incorporated compa	iny	03	
Note: Select "Managed by a family" even if the fa			Dany	Unlimited and limited	d partnerships	04	
or forest is managed by a family consisting one person, or if only one person in a family		tio	Compan	Limited liability com	pany	05	
responsible for the management.		orporation		Mutual company		06	
				Agricultural coopera	tive	07	
The following question is only for those v	who		zatic			_	
answered "Managed by a family" in Questic			gal	Forestry association		80	••••
				Other organization		09	
Are livestock deposit operations being r through the cultivation of pastures? Dra	managed w a circle		Othe	er corporations		10	
in the box corresponding to the best any		Lo	cal go	vernments / property	y wards	11	
724				ecial limited liability co		cluded	l in
Being managet 1			the cat	egory "incorporated co	ompany".	-	,
Not being managed 2				lowing question is			
		S	electe	ed an answer betw Question		[06] i	in
Note: This refers to cases in which deposit fe are accepted to let horses and cows graze or pasture either all year, or just in the summer w management generally handled by local pub organizations, agricultural cooperatives and other	n a ith lic	ma	inage	ital or investment ement provided by other than agric	t funds for ag y a business	in an	
Are pastures jointly cultivated, cut and u grazing? Draw a circle in the box correst		ag Dr	ricult aw a	ural cooperatives circle in the box o swer.	s and municip	paliti	
to the best answer.	sponding						
725		No	provi	1		121	1
Yes 1				Construction / trans		122	1
No 2				Food product produce & drinking service in		123	1
		Pro	vided	Food & drink whole		124	 1
Note: Answer "Yes" when a community or several fa	rm ′es			retailers		124	۱ ۱



4. Household Income

(1) Are there members of the household who over the past year were engaged in work other than own farming? Circle number corresponding to the best answer.

	main household income from own k other than own farming? Circle		
1	No	2	
	Yes	1	

or work other than own farming? Circle number corresponding to the best answer.

Own farming Other than own farming 1

2

The following question is only for those households without a successor (those not circling 2 for questions (8) and (9).)

5. Is there a successor (15 years old or older) currently living apart from the household? Circle number corresponding to the best answer (including expected successors).

	111
Yes	1
No	2

Note: A "successor" is a person who will continue the household's farm management for the next generation.

Notice

For "(5) Number of days engaged in own farming" draw a circle around the answer best representing the number of days in which members of the household 15 and over engaged in eight hours of farm work. (This includes helpers engaged in farm work, as well as entrusted farm operations.)

Example:

Hours engaged in own farming over the past year:

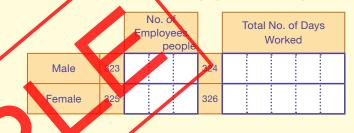
- No such parties \rightarrow Not engaged in own farming
- Worked less than 8 hours (1 hour to 8 hours) → 1 day
- Work 4 hours a day for 100 days → 50 days (A person who works 4 hours a day will complete a full day's work over 2 days, thus half of 100 days is 50 days.)
- Note: For other questions regarding the number of days engaged in work ([3] and [12]), answer using the calculation of 1 day equals 8 hours of work.
- For "(6) Which of the following involved more days of work":
 - Among the two options "own farming" and "other than own farming" draw a circle around the one involving the larger number of days worked for the purpose of earning income.
 - Even for those in "(7) Main Lifestyle Conditions over Past Year" falling under categories such as "housework / child rearing", "student fineluding trainee)" and "other", draw a circle around the answer best representing the number of days in which they were engaged in work, either helping out with own farming or a part-time job other than own farming
 - If the number of days are the same, circle the option where the greater income was earned.
- Draw a circle around the option best describing "(7) Main Lifestyle Conditions over Past Year".
 - Members who mainly work
 - Mainly works managing farming operations \rightarrow "Mainly works at own farming"
 - Mainly works for a company \rightarrow "Mainly works at other employment"
 - Mainly works at a store or other family business other than farming \rightarrow "Mainly works at family business other than farming"
 - Does house work and raises children → "House work / child rearing"
 - Students and trainees → "Student (includes trainees)"
 - Elderly and sick people who usually do not engage in work → "Others"

[3] Farm Workforce

1. Write the total number of permanently hired worker on farm management over the past year (employees with a contract in advance to work at least seven months during the year) and the number of engaged in farming.

	No. of Employees people				Total No. of Days Worked			S		
Male	323				324					
Female	325				326			•		

2. Write the total number of temporary hired worker on farm management over the past year such as day- and seasonal-laborers (including helpers) and the number of days engaged in farming.



Note: In addition to farm trainees and mutual help among farm households (labor exchanges), this also includes children living away from the farm household and other such help.

The following is to be filled out only in cases of incorporated organization such as a company or a voluntary organization or a single household engaged in multiple operations

3. For household members, farm managers, officers and members, write the number of workers for each option regarding the number of days engaged in farming over the past year.

		Male		Female
1 to 29 days	303		304	
30 to 59 days	305		306	
60 to 99 days	307		308	
100 to 149 days	309		310	
150 to 199 days	311		312	
200 to 249 days	313		314	
250 or more days	315		316	
Total				

Note: "Farm manager" is the person in charge of overseeing farm operations. "Officer" is a person serving as an officer for a company, agricultural producer's cooperative corporation or similar organization. "Member" refers to a member of a rural community or similar body.

[4] Land

Please read the Notice on page 5 before completing this section.

1. Please fill in the following section regarding the area of paddy fields.

				(ha)	а
	Owned Paddy Fields	202			
	Lent to others	203	•		
	Abandoned	204			
	Rented from others	205			
(Cultivated paddy fields under management (202 - 203 - 204 + 205)	1	0 0 0 0 0 0 0 0 0 0 0 0 0 0 0 0 0 0 0	•	

What types of crops were grown on your cultivated paddy fields under management over the past year? Write the land areas corresponding to the items in the table below.

	(ha)	a
208		
200		
210		
211		
		lent to
harvesting for pastur ters to pa	g hulled rice (e grass rice. ddy fields us	grains)),
	200 210 211 Shou anageme cludes pao harvesting for pastur ars to pa	208

2. Please fill in the following section regarding the area of land under permanent crops.

				(ha)	а
0	wned Land under Permanent Crops	212			
	Lent to others	213			
	Abandoned	214			
	Rented from others	215			
	and under permanent crops fall into cultivated land under management (212 - 213 - 214 + 215)	2			

3. Please fill in the following section regarding the area of upland fields (including fields exclusively for grazing, excluding land under permanent crops).

				(ha)	а
	Owned Upland Fields	218			
	Lent to others	219			
	Abandoned	220			
	Rented from others	221			
С	Cultivated upland fields under management (218 - 219 - 220 + 221)	3			



		(ha)	а
Orcinary crops	208		
Only feed crops	209		
Temporary meadow	210		
Nothing being grown	211		

(The total for items 224~227 should be equivalent to Cultivated Upland Fields under Management (3).

Note: "Ordinary crops" does not include fields growing only feed crops and temporary meadow. "Only for feed crops" includes upland fields producing grass (but does not include fields producing only grass). Temporary meadow includes grassland created through the grassland construction.

Notice

- Include land located in other municipalities.
- Write the land classification and area matching the current conditions as opposed to the classification and area originally recorded in the land ledger.
- Include dykes in land area.
- Any land that has been abandoned and is currently not being used as farm land is excluded from the categories of "owned rice paddies, land under permanent crops and upland fields".
- The category of "paddy field, land under permanent crops and upland fields lent to others" includes both cultivated land provided to others for rental fess and for free.
- The category of "paddy field, land under permanent crops and upland fields rented from others" includes both cultivated land borrowed from others for rental fess and for free.
- "Abandoned land" refers to previously cultivated land that has not been used for more than a year (fertility management) and for which there are no plans to resume use within a few years.
- Land that has already reverted to wilderness is not included in the category of "abandoned cultivated land".

(ha)

- Recording Land Area Examples
 - Facilities with an area of 10 ares

4. Please fill in the following section regarding the area of forest land.

				(ha)	а
	Owned Forest Land	902		8 9 9 9 9	
	Forest land lent to others	903			
Forest land rented from others 904		904			
Possessed forest land (902 – 903 + 904)					

Note: The category of "Forest land lent to others" includes profitsharing forest land you own that is lent to others. The category of "Forest land rented from others" includes profit-sharing forest land you rent from another party.

5. Write the area of land other than cultivated land, such as forestry and wilderness, used over the past year as wild grassland for mowing and grazing.

	(ha)	а
Area of utilized land other than cultivated land		

What was the area of green houses and grass houses used over the past year for horticulture facility?

			(ha)	а
Green house and grass house area	251			

Note: Green houses / grass houses refers to facilities where farm operations are possible under normal conditions. This does not include facilities exclusively for growing rice saplings or cultivating mushrooms.

[5] Farm Machinery

Write the amounts of the following farm machinery that you own (including machinery used by multiple households that you are storing).

		No. owned
Rice planting machine	271	
Tractor	272	
Combine	273	

Note: When machinery is shared by many households, the household where the machinery is stored shall be seen as the representative owner.

[6] Production of Agricultural Product

When writing the land area, write "1" for cases where the area is less than 1 a (ares) or 1 m^2 .

1. Write the total areas used over the past year for the planting (cultivation) the following crops to be sold (do not include dykes).

										(ha)		а	
S			402										
ereal	Upland rice						403						
and C		V	/hea	ıt			405						
rains		Bar	rley,	rye			406						
Rice, Grains and Cereals		Buc	kwh	eat			407						
Ē	(Othe	r cei	real	s		408						
S	Potate	Potato for raw materials					410						
Potatoes	E	dible	le potatoes			411							
ď		Sweet potato				412							
		Soy	bea	ans			414						Ì
Pulses	/	Adzu	ki be	ean	S		415						
		Othe	er pu	lses	S		416						
	Indu		31										
be	: "Industr et, konny ppermint	/aku	pota ethru	ato, m, la	rape aven	e see	d, ru nedic	sh, h	iops crop	, sesa	ne s othei	rs.	
Veg	etables	431						432					-
Flo	owers 481					482							

 Other crops
 489
 490

 Note: The category of "Other crops" refers to any crops that do not fit into any of the categories in the above questions, specifically rice, grains & cereals, potatoes, pulses, industrial crops, vegetables, flowers and ornamental trees. Examples include seeds and saplings for growing fruits, vegetables and forest trees, feed crops, pasture grass and other such items produced to be sold.

488

Ornamental

trees

483

2. Write the total cultivated area for cultivating fruits to be sold (including immature orchards).

		Ope	en fi	eld	(ha)	а		F	acili	ties	(a)	m²	
Fruits	521						522						

The following section is only to be filled out by those who answered that they are planting (cultivating) industrial crops, vegetables, flowers or fruits to be sold in Question [6] 1 and 2.

3. Draw a circle in boxes corresponding to all items being planted (cultivated) to be sold.

►(1) Industrial crops

Sugarcane ·		1	Sugar beet	421	1
Tobacco	419	1	Konnyaku potato	422	1
Теа	420	1	Other industrial products	423	1

(2) Vegetables

17						
	Tomato	433	1	Cauliflower	453	1
	Eggplant	434	1	Burdock	454	1
	Green pepper	435	1	Komatsuna leaf	455	1
	Cucumber		1	String beans	456	1
	Cabbage	437	1	Field peas	457	1
	Chinese cabbage	+38	1	Clown daisy	458	1
	Lettuce	439	1	Ginger	459	1
	Spinach	440	1	Sweet corn	460	1
	Leekş	441	1	Celery	461	1
	Onions	442	1	Broad bean	462	1
	Daikon radish	443	1	Chingensai (spinach- like vegetable originating in China)	463	1
	Carrots	444	1	Leek	464	1
	Taro	445	1	Garlic	465	1
	Strawberries	446	1	Butterbur	466	1
	Watermelon	447	1	Broccoli	467	1
	Melon	448	1	Potherb mustard	468	1
	Asparagus	449	1	Honewort	469	1
	Green soybeans	450	1	Yam	470	1
	Turnip	451	1	Lotus root	471	1
	Pumpkin	452	1	Other vegetables	472	1

(3) Flowers

Cut flowers	483	1	Potted flowers	485	1
Bulbous flower	484	1	Flower bed seedlings	486	1

►(4) Fruits

Onshu tangerines	523	23 1 Loquat		531	1
Other citrus fruits	524	1	Persimmon	532	1
Apples	525	1	Chestnut	533	1
Grapes	52+	1	Apricot	534	1
Japanese pears	527	1	Plum	535	1
Pears	528	1	Kiwi fruits	536	1
Peaches	529	1	Pineapple	537	1
Cherries	530	1	Other fruits	538	1

4. Livestock Raised for Sale

Notice

- Include livestock involved in joint grazing and livestock entrusted to outside parties.
- Do not include the management of livestock breeding entrusted to you by a company or other party (animals, feed etc. are provided by the company entrusting you with the operations and you only manage the raising of the animals).

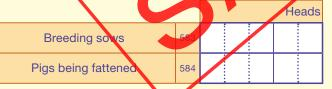
(1) Write the number of dairy cows being raised for sale (raised for their milk).

			Heads
Older than 2 years (24 months)	572		
Younger than 2 years (24 months)	573	•	

(2) Write the number of beef cattle bred for sale.

				Hea	ads
Deef eettle even	Breeding cows	575			
Beef cattle such- as Japanese beef cattle	Cattle being fattened	576			7
Deer Cattle	Calves to be sold	577	•		
Japanese beef cattle and	Cattle being fattened	578			
dairy cattle crossbreed	Calves to be sold	579			
Dairy cattle	Cattle being fattened	580			J
bred for beef	Calves to be sold	581			

(3) Write the number of pigs raised for sale.



(4) Write the number of chickens raised to produce eggs for sale (including nestlings).

				(Chick	kens
Layers	585					

(5) Write the number of broilers shipped over the past year.

Broilers 586				 		COLIC
	Broilers	586				

5. Have you engaged in any other agricultural management other than those specified in [6] 1~4 such as raising cultured mushrooms, breeding horses, sheep, goats or other animals, raising silkworms or bees, etc. to be sold.

	507
Yes	1
No	2

[7] Entrusted Agricultural Work

Draw a circle the appropriate answers regarding entrusted agricultural work you requested to others over the past year.

	Entr	rusted			
		Raising seedlings	731	1	
Paddy rice cultivating		Plowing & irrigating	732	1	
		Rice planting	733	1	
	Pest control	734	1		
		Mowing & threshing	735	1	
		Drying & preparation	736	1	
	A	Il of the above	737	1	
	738	1			
Farming other than the above 739					

Notice

- Farm management trust" to others is involve in the renting of cultivated land and it is not included in the above.
- "Farming other than the above" refers to accepting entrusted agricultural management for crops other than rise and sugar cane, as well as livestock operations. (Includes cases in which only a portion of operations are entrusted, as well as when all operations are entrusted.)

[8] Characteristics of Agricultural Management

1. Did you produce any crops (for sale) in a manner that reduced burdens placed on the environment as compared to norms for your region? Draw a circle for all of the options below that apply.

	No							
	Reduced usage of chemical fertilizers	132	1					
Yes	Reduced use of agricultural chemicals	133	1					
	Used compost in soil preparation	134	1					

2. Did you conduct side-businesses related to agricultural production? Draw a circle for all of the options below that apply.

	No	141	1
	Agricultural product processing	142	1
	Rental farms, "Experience farm"	143	1
	Tourist farms	144	1
Yes	Guest inns	145	1
	Farm restaurants	146	1
	Overseas export	147	1
	Others	148	1

Note: Answer "No" if all raw materials are purchased from somewhere else.

[9] Sales of Agricultural Product

1. What was the total sales amount (sales) of agricultural product for the past year (including sales of livestock, silk cocoons, cultured mushrooms and beekeeping products)? Draw a circle in the box corresponding to the most appropriate answer.

	601	
No sales	01	
Less than 150,000 yen	02	
Between 150,000 and 500,000 yen	03	
Between 500,000 and 1,000,000 yen	04	
Between 1,000,000 and 2,000,000 yen	05	
Between 2,000,000 and 3,000,000 yen	06	
Between 3,000,000 and 5,000,000 yen	07	
Between 5,000,000 and 7,000,000 yen	08	
Between 7,000,000 and 10,000,000 yen	09	
Between 10,000,000 and 15,000,000 yen	10	
Between 15,000,000 and 20,000,000 yen	11	
Between 20,000,000 and 30,000,000 yen	12	
Between 30,000,000 and 50,000,000 yen	13	
Between 50,000,000 and 100,000,000 yen	14	
Between 100,000,000 and 300,000,000 yen	15	
Between 300,000,000 and 500,000,000 yen	16	
More than 500,000,000 yrn	17	

If more than 500,000,000 yen, write the amount in the box below

hundred millio

Notice

602

Here "sales amount" refers to the amount of sales before making deductions for such expenses as fertilizer, agricultural chemicals and feed. The estimated amount of farm products produced for your own consumption is not included.

<The following items are included in the sales amount.>

- Estimated value of your agriculture and livestock products which are used for your processed (manufactured) products, as well as provided to farm inns and restaurants.
- Entrance fees for tourist farms that you operate (only in the case where the entrance fee allows for the harvesting of a certain amount of produce by the visitor.)
- Sales amount for items harvested two years ago and then sold from storage over the past year.
- Estimated amount of sales when a sales contract has been concluded but full payment has not been received.

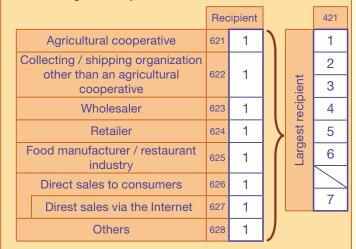
The following section is to be filled out by those who answered they had sales in [9] 1.

2. Draw circles in the corresponding boxes to rank the top three agricultural product sectors in terms of sales over the past year. Also write the percentage of overall sales for these items.

		1st	2nd	3rd	%
Paddy rice / upland rice	603	1	2	3	
Wheat	604	1	2	3	
Miscellaneous cereals, potatoes and pulses	605	1	2	3	
Industrial crops	606	1	2	3	
Open field vecatables	607	1	2	3	
Protected vegetables	608	1	2	3	
Fruits & puts	609	1	2	3	
Flowers & ornamental trees	610	1	2	3	
Other crops	611	1	2	3	
Dairy	612	1	2	3	
Beet cattle	613	1	2	3	
Pig	614	1	2	3	
Chicken	615	1	2	3	
Sericulture	616	1	2	3	
Other livestock	617	1	2	3	

Note: The total for the three percentages may be less than 100% in cases where four or more of the above sectors are being managed. Other crops includes cultivated mashroom. Local chicken and beekeeping is included in other livestock.

3. Draw circles in the appropriate boxes below to indicate all of the recipients of your farm produce shipments over the past year, as well as the largest recipient.



Note: Here the term "direct sales" refers to cases in which farm / livestock products that you produced and processed products are sold directly by you to stores and consumers. This includes sales contracts in which you agree to ship products directly to the consumer.

[10] Entrusted Farm Work

1. Draw a circle in the box corresponding to the amount of income you received over the past year for accepting entrusted farm work, from others.

726

The following section is to be filled out by those who answered they had sales in [10] 1.

2. Write the area for entrusted rice paddy work accepted from another party over the past year.

No sales	01	1				Entr	usted	I Area	ι (ha)	a
Less than 150,000 yen	02	1			Raising seedlings	701				
Between 150,000 and 500,000 yen	03			Entrusted Work	Plowing & irrigating	702				
Between 500,000 and 1,000,000 yen	04			ted \	Rice planting	703				
Between 1,000,000 and 2,000,000 yen	05			itrus		100				
Between 2,000,000 and 3,000,000 yen	06			of Er	Pest control	704				
Between 3,000,000 and 5,000,000 yen	07			Type of	Mowing & threshing	705				
Between 5,000,000 and 7,000,000 yen	08			F	Drying & preparation	706				
Between 7,000,000 and 10,000,000 yen	09									
Between 10,000,000 and 15,000,000 yen	10		·		All of the above	707				
Between 15,000,000 and 20,000,000 yen	11									
	11 12				ite the area for entrus					
Between 15,000,000 and 20,000,000 yen Between 20,000,000 and 30,000,000 yen Between 30,000,000 and 50,000,000 yen					ite the area for entrus cepted from another p	oarty	ove	r the	pas	t year
Between 20,000,000 and 30,000,000 yen Between 30,000,000 and 50,000,000 yen	12				cepted from another p	oarty	ove		pas	t year
Between 20,000,000 and 30,000,000 yen Between 30,000,000 and 50,000,000 yen Between 50,000,000 and 100,000,000 yen Between 100,000,000 and 300,000,000 yen	12 13 14				cepted from another p Plowing and sort	oarty	ove	r the	pas	t year
Between 20,000,000 and 30,000,000 yen Between 30,000,000 and 50,000,000 yen Between 50,000,000 and 100,000,000 yen	12 13 14			ac	cepted from another p	Entr	ove	r the	pas	t year
Between 20,000,000 and 30,000,000 yen Between 30,000,000 and 50,000,000 yen Between 50,000,000 and 100,000,000 yen Between 100,000,000 and 300,000,000 yen Between 300,000,000 and	12 13 14			ac	Plowing and soft	Entr 708	ove	r the	pas	t year
Between 20,000,000 and 30,000,000 yen Between 30,000,000 and 50,000,000 yen Between 50,000,000 and 100,000,000 yen Between 100,000,000 and 300,000,000 yen Between 300,000,000 yen	12 13 14 15 18			a of Entrusted Your	Ploying and soil propagation Planting	Entr 708 709	ove	r the	pas	t year
Between 20,000,000 and 30,000,000 yen Between 30,000,000 and 50,000,000 yen Between 50,000,000 and 100,000,000 yen Between 100,000,000 and 300,000,000 yen Between 300,000,000 yen	12 13 14 15 18 17			ac	cepted from another p Ploying and soil preparation Planting Tillage and ridging	Entr 708 709 710	ove	r the	pas	t year

4. Draw circles corresponding to any other entrusted agricultural work you accepted over the past year.

		epted /ork
Wheat cultivation	714	1
Soybean cultivation	715	1
Vegetable cultivation	716	1
Fruit cultivation	717	1
Feed crop cultivation	718	1
Industrial crop (excluding sugar cane) cultivation	719	1
Other crops	720	1
Livestock breeding	721	1
Dairy farm helper	722	1

vegetables, fruits, nuts, and feed crops. • Write the actual area for "area of entrusted farm

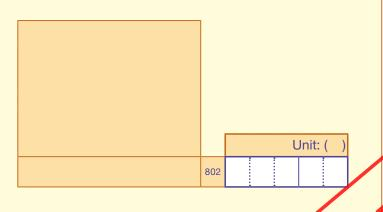
Notice

- "Farm management trust" from others involve in the renting of cultivated land and it is not included in the above.
- "Industrial crops (excluding sugarcane) refers to accepting entrusted farm work for industrial crops such as tobacco, tea, sugar beet, konnyaku potato, rape seed, rush, hops, sesame seeds, peppermint, pyrethrum, lavender, medicinal crops and others.
- "Other crops" refers to accepting entrusted farm work involving crops other than paddy rice, wheat, soybean, industrial crops (including sugarcane),
- work".

[11] Prefecture-specific Items

Please write the corresponding items.

	Unit: ()
801	





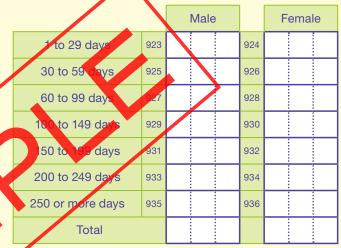
	Unit: ()				
805					

Notice

- This section should be filled out not only by forest owners' cooperatives, companies and other corporate bodies, but also any households that manage forest operations.
- Write the total number of days worked with one day equivalent to 8 hours of work (refer to the Notice on page 3 for further details).

[12] Forestry Labor Force

1. Among household members, people in charge of management, officers and shared owners of forests, write the number of those engaged in forestry work over the past year for each of the "number of days" options.



2. Write the total number of regular employees for forestry management over the past year (employees with a contract in advance to work at least seven months during the year) and the number of days engaged in forestry management.

		No. of Employees people			Тс	No. o /orke	f Day ed	/S
Male	943			944				
Female	945			946				

3. Write the total number of temporary employees on forestry management over the past year such as day- and seasonal-laborers (including helpers) and the number of days engaged in forestry management.

				No. of Employees people			Total No. of Days Worked			ys	
	Male	953				954					
F	emale	955				956					

4. Write the number of employees, both regular and temporary, who were engaged in forestry management for 150 or more days over the past year.

	Р	eople		
Total	953			

Notice

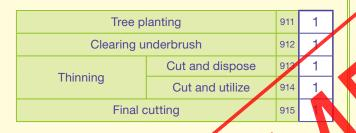
- Forestry work includes work by employees and entrusted work.
- The term "clearing underbrush" includes pruning, vine cutting, culling, removing fallen trees and other such work.
- For the "actual work area", refer to the example provided below and write the area for each item.

<Example>

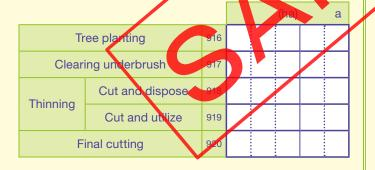
Even when the clearing of underbrush is performed twice for the same 1 ha of land, do not write 2 ha (still write only 1 ha).

[13] Forestry Work

1. Draw a circle in boxes corresponding to each of the appropriate items regarding forestry operations over the past five years within the forest land that you own (based on Question [4] 4).



2. Write the area of actual operations over the past year in the forest land that you own (based on Question [4] 4).



[14] Production of Raw Materials

1. Write the amount of raw materials produced over the past year from trees you cut in the forest land that you own (based on Question [4] 4).

				m ²
Raw materials amount	971			

2. Write the amount of raw materials produced over the past year through entrusted operations and/ or the purchase of standing trees (include wood from thinning operations used for raw materials).

				 	m
F	Raw material production amount	972			
	From purchased standing trees	973			

[15] Sales of Forestry Products

1. What was the total forestry products sales amount (sales) for the past year? Draw a circle in the box corresponding to the most appropriate answer.



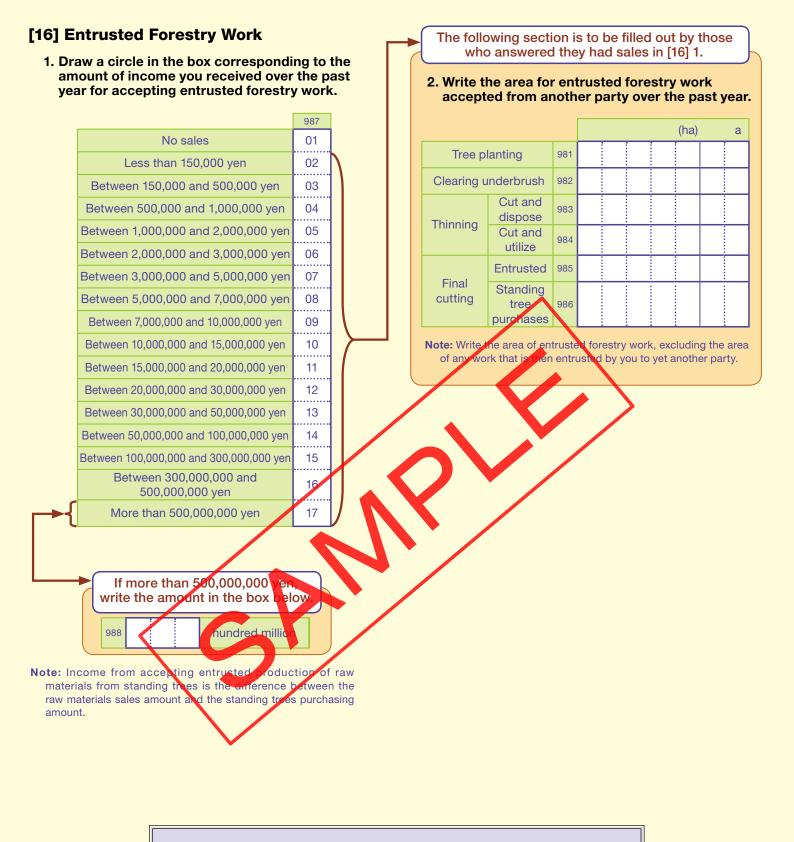
The following section is to be filled out by those who answered they had sales in [15] 1.

2. Draw circles in boxes corresponding to forestry products sold over the past year.

Lumber	Standing trees	961	1
Lumber	Raw materials	962	1
Pulpwood for chips		963	1
Special forest products		964	1

Note: The term "special forest products" includes such items as firewood and charcoal, as well as mountain vegetables and bamboo shots collected in the forest. However, it does not include cultured mushrooms and forestry saplings.

Also, this does not include cases in which the raw materials produced and sold came from standing trees purchased from another party.



Thank you very much for your cooperation.

List of Prefecture-specific Items in the Agricultural and Forestry Management Entity Questionnaire for the 2010 World Census of Agriculture and Forestry

	[11] Prefecture-specific Items 801			
	Questionnaire Items		Uni	t
Hokkaido	Cultivated land under management is divided among how many housing complexes? Write the number of housing complexes.			
Aomori	How many riding-type speed sprayers do you own?		spray	ers
Iwate	How many binders do you own?		binde	ers
Miyagi	What was the amount of farm produce sales (including processed goods) through farm stalls (direct sales) over the past year?			
Akita	How many hinai chickens were shipped over the past year?			
Yamagata	What was the cultivation area for the following fruit grown to be sold?	Cherries	(ha)	а
Fukushima	How much compost did you introduce over the past year?		t	
Ibaragi	How much of the [Abandoned paddy fields] in Question [4] 1 do you want to rent to others?		(ha)	а
Tochigi	What was the area of paddy fields using compost over the past year?		(ha)	а
Gunma	Over the past year what was the total planting (cultivation) area for the following item to be sold ?	Cabbage	(ha)	а
Saitama	Over the past year what was the sales total for agricultural, livestock and processed products y to stores and consumers?	ou produced and sold directly	10,000	yen
Chiba	Write the number of workers newly hired over the past five years (engaged in farming for at least 150 days/y	ear).	peop	le
Tokyo	What was the amount of sales over the past year for agricultural and livestock products delivered	ed to the market?	10,000	yen
Kanagawa	For produce sales in Question [9], what amount was sold directly to stores and consumers over	the past year?	10,000	yen
Niigata	What was the total shipping amount for the following item over the past year?	Tulips (cut)	flowe	ers
Toyama	Over the past year what was the cultivation area for rice paddy seeds to be sold?		(ha)	а
Ishikawa	How many more years do you think you can continue managing paddy field cultivation?		year	s
Fukui	Do you participate in maintenance / management activities conducted by rural communities and land improv around [1] if the answer is YES.	ement districts? Draw a circle	-	
Yamanashi	What was the cultivation area for the following fruit grown to be sold?	Peaches	(ha)	а
Nagano	Over the past year what was the sales amount of farm produce and processed products that you produced and sold on your own or through farm stalls?			
Gifu	Over the past year what was the sales amount for farm produce and processed goods sold at morning markets and other direct sales outlets?			
Shizuoka	Write the cultivation areas for sales for the following item.	Теа	(ha)	а
Aichi	Over the past year what was the total planting area for the following item grown to be sold?	Cabbage	(ha)	а
Mie	Write the rice paddy field area you would be willing to rent to others in the future.		(ha)	а
Shiga	Over the past year how much rice was sold directly to consumers?		kg	
Kyoto	Over the past year did you engage in organic farming (cultivation without farm chemicals or chemical fertilize [1] if the answer is YES.	ers) for sale? Draw a circle around	-	
Osaka	Write the amount of direct farm produce sales through farm stalls and morning markets over the	e past year.	1,000	yen
Hyogo	Among your cultivated paddy fields under management, what portion over the past year was us	ed exclusively for feed crops?	(ha)	а
Nara	Over the past year what as the sales amount of produce shipped outside of the market (farm st	alls, mail order, etc.)?	1,000	yen
Wakayama	What was the cultivation area for the following fruit grown to be sold?	Onshu tangerine	(ha)	а
Tottori	Write the amount of flower bed saplings shipped over the past year.		saplir	igs
Shimane	Write the paddy field area that you want to rent to others in the future.		(ha)	а
Okayama	Over the past year what was the total area used to cultivate black soy beans to be sold?		(ha)	а
Hiroshima	Over the next five years do you intend to continue your current farm management or expand the scale of you [1] if the answer is YES.	r operations? Draw a circle around	-	
Yamaguchi	Over the past year what was the cultivation area for cut flower grown to be sold?		(a)	m²
Tokushima	What was the cultivation area for the following fruit grown to be sold?	Sudachi (citrus)	(ha)	а
Kagawa	Over the past year what was the cultivation area for lettuce grown to be sold?		(ha)	а
Ehime	Are you participating in measures to improve the preservation of farm land, water and environments? Draw a circle ar	ound [1] if the answer is YES.	-	
Kochi	How many PCs do you use for farm management?		PC	3
Fukuoka	Regarding approaches to sustainable agriculture (environmentally friendly farming), what was the area desig organic farming without the use of farm chemicals and chemical fertilizers?	nated over the past year for	(a)	m²
Saga	Write the amount of term leased land over the past year from among land used for cultivating g	rain for sales.	(ha)	а
Nagasaki	How much of the rice paddies, upland fields or land under permanent crops that you own is under the name Area under name of deceased party			
-	of a deceased party? Furthermore, how much of that land has been abandoned? How many <i>tatami</i> mats did you produce over the past year?		(ha) mat	a s
	What is the area of paddy fields, land under permanent crops and upland fields (including those used exclus	ively for grazing) that you would be		
Oita	willing to rent to others?		(ha)	а
-	How many PCs do you own that are used for farm management? Over the past year what was the cultivation area for sugar cane used as a processing raw material (excludin	g use as a material for distilled	PC	
Kagoshima	spirits and starch)?		(ha)	а
Okinawa	Over the past year what was the cultivation area for the following item grown to be sold?	Protected green papaya cultivation	(ha)	а

List of Prefecture-specific Items in the Agricultural and Forestry Management Entity Questionnaire for the 2010 World Census of Agriculture and Forestry

	Census of Agriculture and Forestry	
	[11] Prefecture-specific Items 802 Questionnaire Items	Unit
Hokkaido	Write the distance from the house (or office in the case of a company) to the field that is the farthest away.	km
Aomori	Over the past year what was the area of rice straw you harvested on behalf of another party?	(ha) a
	How many foreign students / trainees have you accepted for the purpose of learning agricultural skills?	
Iwate	What was your export value of livestock products (including processed products) over the past year?	students
Miyagi		10,000 yen
Akita	What was the JAS-certified organic paddy rice cultivation area over the past year?	(ha) a
	What was the cultivation area for the following fruit grown to be sold? Apples	(ha) a
Fukushima	Over the past year what was the cultivation area for peaches grown to be sold?	(ha) a
Ibaragi	How much of the [Abandoned land under permanent crops] in Question [4] 2 do you want to rent to others?	(ha) a
Tochigi	What was the rice paddy area used for rice straw over the past year?	(ha) a
Gunma	Over the past year what was the total planting (cultivation) area for the following item grown to be sold? Spinach	(ha) a
Saitama	What was the total area of crops planted for feed (including soiling rice, feed rice, others) over the past year?	(ha) a
Chiba	Write the number of farm workers newly hired over the past five years who are currently younger than 40.	people
Tokyo	What was the amount of sales over the past year for agricultural and livestock products provided outside of the market (direct sales, others)?	10,000 yen
Kanagawa	For produce sales in Question [9], what amount was through consigned production?	10,000 yen
Niigata	What was the total shipping amount for the following item over the past year? Tulips (bulbs)	bulbs
Toyama	Among the abandoned cultivated fields, what is the area being used for grazing?	(ha) a
Ishikawa	What is the size of paddy field cultivation you hope to have in five years?	(ha) a
Fukui	Over the past year how many times did you participate in maintenance / management activities conducted by rural communities and land improvement districts?	times
Yamanashi	What was the cultivation area for the following fruit grown to be sold? Japanese plums	(ha) a
Nagano	Over the past five years have you made new hires involving people outside of the agricultural industry? Draw a circle around [1] if the answer is	-
-	YES. Among the farm land you own, what is the area of farm land (rice paddies, upland fields, land under permanent crops) that you would be willing to	
Gifu	rent to others?	(ha) a
Shizuoka	Over the past year what was the total cultivation area for the following item grown to be sold? Onshu tangerines	(ha) a
Aichi	Over the past year what was the total planting area for the following item grown to be sold? Chrysanthemums	(ha) a
Mie	By how much would you like to expand your paddy rice operations through renting land from others?	(ha) a
Shiga	Over the past year what was the planting (cultivation) area used for organic farming (cultivation without the use of farm chemicals or chemical fertilizers)?	(ha) a
Kyoto	How much of the following pulse item harvested over the past year was consumed by your own family? Adzuki beans	kg
Osaka	Do you have a successor for farm maintenance and management? Draw a circle around [1] if the answer is YES.	-
Hyogo	How many of the following farming machines do you own?	machines
Nara	Write the number of farm produce items you provided over the past year for use in school lunches.	items
Wakayama	What was the cultivation area for the following fruit grown to be sold? Ume (apricots)	(ha) a
Tottori	Over the past year what was the total planting area for the following item grown to be sold? Stock	(ha) a
Shimane	Write the area for cultivating tea to be sold.	(ha) a
	What was the cultivation area for the following fruit grown to be sold? Peaches	(ha) a
	Over the next five years do you plan to reduce the scale of your current agricultural operations? Draw a circle around [1] if the answer is YES.	-
	Over the past year how much in fruits and vegetables did you ship to morning markets and other such direct sales outlets?	yen
	What was the cultivation area for the following fruit grown to be sold? Yuzu (citrus)	(ha) a
Kagawa	Write the amount of <i>onshu</i> tangerines harvested over the past year to be sold.	t
	Are you participating in measures to improve the preservation of farmland, water and environments, as well as direct payment systems for	L.
Ehime	mountainous areas? Draw a circle around [1] if you are participating in both.	-
Kochi	Write the area for cultivating tea to be sold.	(ha) a
Fukuoka	Regarding approaches to sustainable agriculture (environmentally friendly farming), what was the farm produce cultivation area over the past year for which the usage of farm chemicals was reduced by half the normal amount in your region?	(a) m ²
Saga	Write the area of previously abandoned farm land for which cultivation was restarted during the past five years.	(ha) a
Nagasaki	How much of the rice paddies, upland fields or land under permanent crops that you own is under the name of a deceased party? Furthermore, how much of that land has been abandoned?	(ha) a
Kumamoto	Over the past year what area of your rice paddies was used for producing "non-staple food rice"?	(ha) a
Oita	By how much do you want to expand your paddy fields, land under permanent crops or upland fields (including those used exclusively for	(ha) a
	grazing), either by renting or purchasing?	
Miyazaki	What is the area of weather-resistance, in-door (green house, etc.) cultivation?	(a) m ²
Kagoshima	Write the area used over the past year to cultivate Japanese <i>daikon</i> radish for use as a processing raw material.	(ha) a
Okinawa	Over the past year what was the total cultivation area for the following item grown to be sold?	(ha) a

List of Prefecture-specific Items in the Agriculture and Forestry Management Entity Questionnaire for the 2010 World Census of Agriculture and Forestry

	Census of Agriculture and Forestry [11] Prefecture-specific Items 803			
	Questionnaire Items		Un	it
Hokkaido	Write the area (size) covered by sustainable agriculture approaches.		(ha)	a
Aomori	Over the past year what was the size of the area you sprayed with compost on behalf of another party?			
Iwate	Over the past year how much of your farm produce sales came from consigned production agreements?			
Miyagi	Write the number of foreigners accepted over the past year to learn farming techniques who were engaged in farm work for 150 or more days.			
Akita	What was your JAS-certified organic vegetable cultivation area over the past year?		(ha)	а
Yamagata	What was the cultivation area for the following fruit grown to be sold?	Grapes	(ha)	а
Fukushima	What amount of your sales for the last year was through contracted production?		10,000	yen
Ibaragi	What is the area of paddy fields, upland fields or land under permanent crops that you want to rent from others agricultural operations?	in order to expand your	(ha)	а
Tochigi	Write the area of paddy fields used over the past year to grow straw rice for feed.		(ha)	а
Gunma	Over the past year what was the total planting (cultivation) area for the following item grown to be sold?	Cucumbers	(ha)	а
Saitama	Over the next five years, how much farm land would you be willing to rent to other farms?		(ha)	а
Chiba	How much compost did you introduce over the past year?		t	
Tokyo	Over the past five years how much farm land was sold in order to pay inheritance tax?		(ha)	а
Kanagawa	Do you keep a record of farming chemical usage? Draw a circle around [1] if the answer is YES.		-	
Niigata	What was the total shipping amount for the following item over the past year?	Strawberries	(t)	kg
Toyama	Over the past year what was the total cultivation area for bulb-type flowers grown to be sold?		(ha)	а
Ishikawa	If you reduce or stop paddy field cultivation in the future, would you rent the unused sections of the fields? Dra	w a circle around [1] if the answer	-	
Fukui	is YES. What is the area of farm land with set user rights?		(ha)	а
Yamanashi	What was the cultivation area for the following fruit grown to be sold?	Grapes	(ha)	a
Nagano	What is the cultivation area for gentian (autumn bellflower) grown to be sold?		(ha)	a
Gifu	Write the amount of farming chemicals used for your cultivated land under management over the	past vear.	(na) kg	u
Shizuoka	Over the past year what was the total planting area for the following item grown to be sold?	Melons	(ha)	а
Aichi	What as the cultivation area for "onshu tangerines" grown to be sold?	Onshu tangerines	(ha)	a
Mie	What is the area of paddy fields you are considering entrusting to others in the future?		(ha)	a
	Over the past year what was the area of organic vegetable planting / cultivation (cultivation without the use of I	arm chemicals and chemical		
Shiga	fertilizers)?	Disel and hears	(ha)	а
Kyoto	How much of the following pulse item harvested over the past year was consumed by your own family?	Black soy beans	kg	
Osaka	Do you own farmland in an urbanization promotion zone? Draw a circle around [1] if the answer i		-	
Hyogo	How many of the following farming machines do you own?	Riding-type speed sprayer	spray	ers
Nara	How much compost did you use over the past year?	<u> </u>	t (h.e.)	
-	What was the cultivation area for the following fruit grown to be sold?	Kaki (persimmons)	(ha)	а
Tottori	Over the past year what was the total planting area for the following item grown to be sold?	Broccoli	(ha)	а
Shimane	What was the tea sales amount over the past year?		10,000	•
Okayama	What was the cultivation area for the following fruit grown to be sold? Over the next five years do you plan to entrust your farm management to some one else (such as a successor	Grapes	(ha)	а
Hiroshima	management organization)? Draw a circle around [1] if the answer is YES.	or community agricultural	-	
Yamaguchi	Among the crops grown on your fields over the past year, what was the total amount for grains (wheat, barley,	rye) and soy beans.	(ha)	а
Tokushima	Over the past year what was the planting area for the following vegetable grown to be sold?	Rape blossoms	(ha)	а
Kagawa	What was the cultivation area for the following fruit grown to be sold?	Kiwi	(ha)	а
Ehime	Write the area of idle farmland.		(ha)	а
Kochi	Among the paddy fields you own, how much do you want to rent to others?		(ha)	а
Fukuoka	Regarding approaches to sustainable agriculture (environmentally friendly farming), over the past year what w cultivation using less than half the amount of chemical fertilizer common in your region?	as the area for farm produce	(a)	m²
Saga	How much of the rice produced over the past year was for your own consumption (including rice grown by relatives)?			
Nagasaki	What area of rice cultivation over the past year was rice straw to be sold, transferred or used you	rself for livestock?	(ha)	а
Kumamoto	Do you keep a production history for the top farm product in terms of sales from Question [9] 2? Draw a circle	around [1] if the answer is YES.	-	
Oita	Over the past year what was the sales amount of farm produce and processed items through "individual sales" and "o	elivery to direct sales outlets"?	10,000	yen
Miyazaki	Over the past year what was the area of in-door (green house, etc.) cultivation using heat from a		(a)	m²
Kagoshima	Write the area used over the past year to cultivate produce other than sugar cane and Japanese <i>daikon</i> radis material.	h for use as a processing raw	(ha)	а
Okinawa	Over the past year what was the total cultivation area for the following item grown to be sold?	Protected mango cultivation	(ha)	а

List of Prefecture-specific Items in the Agricultural and Forestry Management Entity Questionnaire for the 2010 World Census of Agriculture and Forestry

	Census of Agriculture and Forestry [11] Prefecture-specific Items 804			
	Questionnaire Items		Un	it
Hokkaido	How many tractors were used during the past year?			
Aomori	Over the past year, what was the area of crop cultivation during the winter season using in-door (green house, etc.) facilities?			
Iwate	Over the past year what was the sales amount for farm produce and processed products you produced that where not sold on the market but sold by you directly to stores and consumers?			
Miyagi	Write the amount of sales for processed farm products over the past year.		10,000	yen
Akita	What was the shitake mushroom bed production amount over the past year?		kg	
Yamagata	What was the cultivation area for the following fruit grown to be sold?	Pears	(ha)	а
Fukushima	How many of your workers engaged in forestry management are covered by industrial accident	insurance?	worke	ers
Ibaragi	Write the number of vegetable transplanters and harvesters that you own.	Vegetable transplanters	transpla	nters
Tochigi	What was the planted area of Udo over the past year.	1	(a)	m²
Gunma	Over the past year what was the total planting (cultivation) area for the following items grown to be sold?	Eggplants	(ha)	а
Saitama	Over the next five years by how much do you want to expand your cultivation land, by buying or	renting additional land?	(ha)	а
Chiba	Over the past year what was the planting area of the following vegetable grown to be sold?	Spring onions	(ha)	а
Tokyo	Over the past year were volunteers, trainees, etc. accepted to work in the fields of agriculture or forestry? If Y	ES, place a in the [1] section.	-	
Kanagawa	Over the past year how much compost did you use?		t	
Niigata	What was the volume of shipping over the past year for the following item?	Asparagus	(t)	kg
Toyama	Over the past year what was the total planting (cultivating) area for "potted flowers" and "flower bed saplings"		(ha)	a
-	If a rural community agricultural management organization were established, would you participate in joint rice	-	(na)	u
Ishikawa	around [1] if the answer is YES.		-	
Fukui	For how many years have you operated a guest farm?		year	rs
Yamanashi	What was the cultivation area for the following fruit grown to be sold?	Special distilling grapes	(ha)	а
Nagano	Write the area used for cultivating apples to be sold.		(ha)	а
Gifu	Over the past year, what was the amount of chemical fertilizer used for your cultivated land?		kg	
Shizuoka	Over the past year what was the total planting area for the following item grown to be sold?	Strawberries	(ha)	а
Aichi	How many quails are being bred for the purpose of selling their eggs and meat?		quai	ls
Mie	Over the past year what was the sales amount for farm produce sold directly to farm stalls and c	onsumers?	10,000	yen
Shiga	How many people did you or your family hire for farm work over the past five years?		peop	le
Kyoto	·		-	
Osaka	Do you own farmland in a productive green area? Draw a circle around [1] if the answer is YES.		-	
Hyogo	How many of the following farming machines do you own?	Manure spreader	sprea	der
Nara	What was the size of the area sprayed with compost over the past year?		(ha)	а
Wakayama	What was the cultivation area for the following fruit grown to be sold?	Peaches	(ha)	а
Tottori	Over the past year what was the total planting area for the following item grown to be sold?	Grass	(ha)	а
Shimane	Write the area for cultivating Japanese pears to be sold.		(ha)	а
Okayama	Do you use PCs for farm management? Draw a circle around [1] if the answer is YES.		()	
Hiroshima	Over the past year what was the area for cultivating paddy fields using the "sparse planting" met	hod?	(ha)	а
	What was the area in which grains (wheat, barley, rye) were grown over the past year as paddy		(ha)	a
Tokushima	Over the past year what was the planting area for the following vegetable grown to be sold?	Okra	(ha)	a
		Onshu tangerines		
Kagawa	What was the cultivation area for the following fruit grown to be sold?	Unshu langennes	(ha)	a
Ehime	How much of the forest you own is entrusted to others for its management?		(ha)	а
Kochi	How much rice did you sell on your own over the past year?		kg	
Fukuoka	Over the past year did you deliver farm produce to farm stalls? Draw a circle around [1] if the an What is the lowest sales price for 60kg of brown rice (one bag) under which you could continue rice cultivation		-	
Saga	same as during an average year)?		yen/6	Okg
Nagasaki	Over the past year how much compost (barnyard manure) did you use?		t	
Kumamoto	Over the next five years do you want to incorporate your farm management? Draw a circle around [1]	if the answer is YES.	-	
Oita	Do you currently participate (or want to participate) in a rural community. Draw a circle around [1] if th	e answer is YES.	-	
Miyazaki	How much compost did you use over the past year?		t	
Kagoshima	Over the past year have you made deliveries to farm produce direct sales facilities (manned or unmanned)? I	Draw a circle around [1] if the	-	
Okinawa	answer is YES. What was the cultivation area for the following item grown to be sold?	Open field cultivation of shikuwasha	(ha)	а
		citrus	(,	

List of Prefecture-specific Items in the Agricultural and Forestry Management Entity Questionnaire for the 2010 World Census of Agriculture and Forestry

[11] Prefecture-specific Items 805 Questionnaire Items What was the area in which compost or slurry were applied during the past year?	Unit (ha) a		
	(1)(<i>u</i>) a		
·	-		
Do you use the Internet for agricultural management? Draw a circle around [1] if the answer is YES.	-		
	10,000 yen		
Do you participate in community farming that satisfies the Farm Income Stabilization Program requirements? Draw a circle around [1] if the	10,000 you		
answer is YES.	-		
	(ha) a		
profession? If YES, write the number of people.	people		
Write the number of vegetable transplanters and harvesters that you own. Vegetable harvesters	harvesters		
Over the past year what was the area of paddy rice cultivation using underground water?	(ha) a		
Over the past year what was the total planting (cultivation) area for the following crop grown to be sold? Konnyaku potatoes	(ha) a		
Over the past year were any fruits that you produced sold directly to stores and consumers? Draw a circle around [1] if the answer is YES.	-		
Over the past year what was the planting area for the following vegetable grown to be sold? Tomatoes	(ha) a		
· ·	-		
Over the past year what was the planting (cultivation) area for organic crops grown to be sold?	(ha) a		
Over the past year what was the shipping amount for the following crop? Lilies (bulbs)	bulbs		
What is the total sales amount over one year for "processed farm produce" and "direct sales to consumers"?	10,000 yen		
Over the past year what was the area of paddy field harvesting (cutting, threshing) entrusted to others?	(ha) a		
	people		
	(ha) a		
	(t) kg		
-	t		
	(ha) a cochin		
	times		
	people		
What is the total area of your owned farm land that you want to rept to othere?	(ha) a		
	(ha) a combines		
	1,000 yen		
	10,000 yen		
	(ha) a		
	10,000 yen		
	-		
	(ha) a		
multilateral functions? Draw a circle around [1] if the answer is YES.	-		
a Over the past year what was the planting (cultivation) area for orchids grown to be sold?			
Do you use the Internet for agricultural management? Draw a circle around [1] if the answer is YES.	-		
As for the artificial forests within the forest land you own, how much has not been managed for roughly more than 10 years?			
What was the area for cultivating yuzu (citrus) to be sold?			
What was the area of bamboo forest provided over the past year for the production of bamboo shoots?	(ha) a		
For how many more years will your family be able to continue farm management?			
i Over the past year what was the cultivation area not using synthetic farm chemicals and chemical fertilizers?			
Over the next five years do you want to expand your cultivated land under management? Draw a circle around [1] if the answer is YES.	-		
Do you use the Internet for agricultural management? Draw a circle around [1] if the answer is YES.	-		
Over the past year what was the area used to cultivate sugar cane for eating?	(a) m ²		
Write the area of the forest you own in the municipality where you live.	(ha) a		
	Over the past year what was the amount of sales of agricultural products to be used as processing materials? Do you participate in community faming that satisfies the Fami Income Stabilization Program requirements? Draw a circle around [1] if the mover is VSE. What was the cultivation area for the following fruit grown to be sold? Peaches Over the past tyeer what was the trans of paddy rice cultivation using underground water? Over the past year what was the total planning cultivation using underground water? Over the past year what was the total planning cultivation is and not hollowing orog grown to be sold? More the past year what was the total planning (cultivation) area for dre following orog grown to be sold? Over the past year what was the planning area for the following orog? Culties the sold year what was the planning area for the following orog? Cover the past year what was the planning area for the following orog? Cover the past year what was the planning area for the following orog? Cover the past year what was the planning area for the following orog? Cover the past year what was the planning area for the following orog? Cover the past year what was the planning area for "processed farm produce" and "direct sales to consumers"? Over the past year what was the planning area for "weet com" grown to be sold? Cover the past year what was the planning area for "weet com" grown to be sold? Cover the past year what was the total planning area for "weet com" grown to be sold? Cover the past year what was the total planning area for the following crop grown to be sold? Cover the past year how many people straped overnight at your guest farmhouse? Cover the past year how many for for the purpose of selling their gas and meat? Cover the past year how many for for the purpose of selling their gas and meat? Cover the past year how many for for the purpose of selling their gas and meat? Cover the past year how many formed for the proves of selling their gas and meat? Cover the past year		