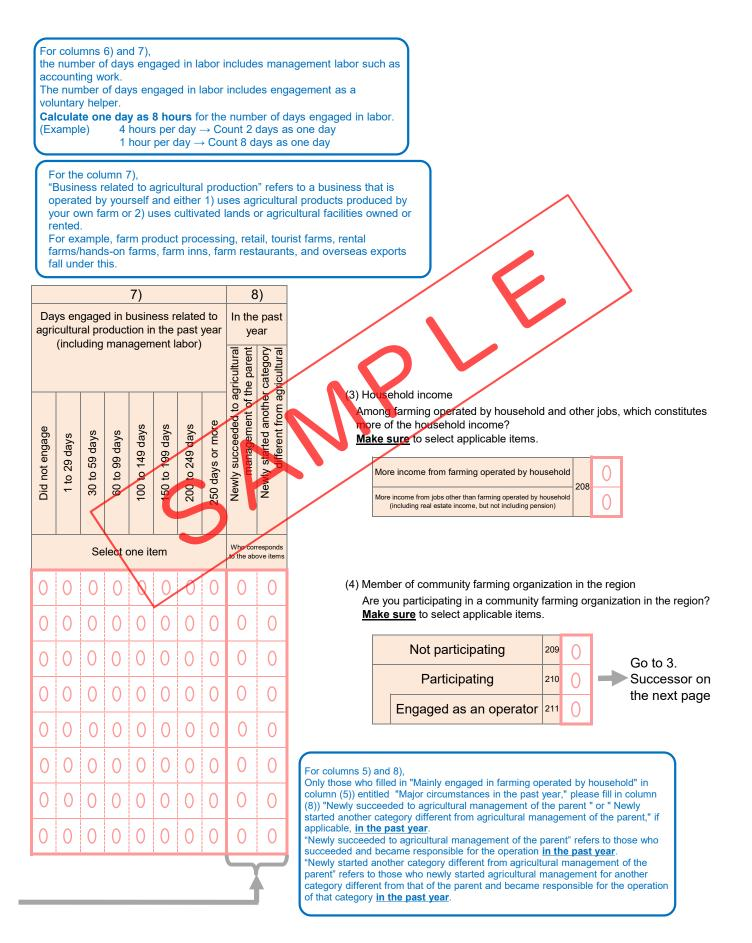
Fundamen Agri	Fidentia AFF al statistics in acc the Statistics Acc culture and Fo tructure Statist	ordance with trestry Mascot Character "Tsucchi"	culture and	nsus of Agricultur Questionnaire d Forestrv Man (As of February 1st,	e for agement E		,i
				rmer cipality Rural community	Survey district	Object number	政府統計
				8888	8888	888	This is a statistical survey in accordance with the Statistical Act. All possible measures are taken to protect the confidentiality of the questionnaire information.
- Ple sta the - Us * En a p Ex: * If yc ente at th	ease fill c tistics, ; purpose e a blac ter one r rotrusior ample bu do not h er multiple le left end.	e a look at "How to fill out but the forms truthfully as and <b>the law stipulates n</b> as of taxation etc. and to o <b>k pencil</b> or a <b>mechanica</b> number in each frame <b>jus</b> from the frame.	this questionna ot to disclose observe confide I pencil to fill o stified to the rig Connect Example	aire is not to be used and use the individu- entiality. ut the form and use ght without 5 4 0 Make a clearance e 1 2 3	an eraser to the	ned from this form for	t entries.
- Qu	estionn	aire can be filled out an	d submitted o	nline.			
			Survey j	items to be fil	led out		
an - In	d the ite this que d the ite If you a	stionnaire, fill out Ag ms in the color). stionnaire, fill out Fo ms of the color in the re engaged in forestry in , agricultural labor)" in t	restry manage frame)	ment (the items of f	he color in t	he 🗌 frame,	
[1]	Over	view of managem	nent entitie	es (all items to	be filled	out by all perso	ns)
1.	Type of Is the m	management anagement incorporate <b>are</b> to select one item fr	d into a corpora	ation etc.?			
			101	management on p		o 1. Labor force inside th	
				Group manageme page 4	nt entity: Go to 2	. Labor force inside the g	roup management on
		Agricultural producers' ooperative corporation	0	<u> </u>			
		Incorporated company	0	To be fille	d out by co	porations only	_
	Company	General/limited partnership	0	Enter the corpora			
	Corr	Limited liability company	0				Go to 2. Labor force
	Incorporated ns Cor	Mutual company					inside the
-	us tions	Agricultural cooperative	0		number will be and efficiency	used to improve the	group management
	und Various organizations	Forestry cooperative	0	Please be care	ful not to ente	er "My Number" (12	on page 4
	org	Other organizations	0	digits) o	f the individua	il by mistake.	
		Other corporations	0				
	Local go	overnment/property ward					
		ted liability company falls ur d company category.	nder				

# [2] Labor force inside the agricultural management

=

Page	s 2 ar	nd 3 a	re to	be	filled	out o	nly b	y inc	livid	ual r	nana	ageme	ent e	ntiti	es.											_
	Cor	pora	ateo	d m	ana	gen	nent	en	titie	es a	are <sup>-</sup>	to fil	Ιοι	ıt p	age	94.										
1. <b>Labo</b>	or fo	rce i	nsi	de t	he iı	ndiv	idua	l m	ana	ger	nen	t														
Wher	n fillin	g out	iten	ns fo	or fore	stry i	nana	gem	ent,	"agı	ricul	ture"	in th	e qu	esti	ons	shou	ıld b	e re	plac	ed w	ith "	fore	stry	<b>'</b> .	
(1) Enter th	ne num	nber of	hous	sehol	d merr	bers																				
									Ma	le (pe	ersons	s) I	Female	e (pers	ons)		Class	sifica	tion c	f rela	itions	hip				
Num	ber of h	nouseho	old me	ember	S			20	2	3	8	203	8	8	3		Head			a h a l d		7: Sibli	Č.			
	ber of h ger (bo							20	5	3		206		8	3	03:	Child		e hous	enola		8: Grai 9: Grai	1.1	nt		
	04: Spouse of the child 05: Darent of the househo													hold		0: Spo 1: Othe		the gra	ndchild							
2) Enter household members aged 15 or older (born on or before January 31st, 2005)															ノ											
1	Mark the persons who were involved in making any of																									
the	the following decisions in the past year. - Decision on selection and scale of production item Vear - Decision on selection and scale of production item - Decision on se																									
- 0	and domestic animal species to be raised - Decision on selection of sales destination - Financing																									
- 1																sehold										
	igricult Employ			ion a	nd ma	nagem	nent				K	decisio anagem	ing operated by household	n other	indeper han fam	ncluding	e, childca									
									t	1		Engaged in the decision agricultural managemen		Mainly engaged in other job	Mainly engaged in an independent business other than farming	ident (ir	Mainly engaged in household care, childcare, and	age	ys	ays	ays	lays	lays	lays	nore	
	1	l)	2	/			rth year	3)	anth			ingaged gricult	engaged in <mark>farn</mark>	iinly en	y engag busines	as a stu	d in hous	Did not engage	to 29 days	to 59 days	to 99 days	100 to 149 days	50 to 199 days	200 to 249 days	250 days or more	
	to the I	onship head of	Se		Enter t	he corre	espondi	ng era	name	follow	ed by	ш	Mainly eng	Ma	Mainl	ainly wa	y engage	Did	1 t	30	60	100	150	200	250 d	
1		ehold	eithei			Era		. <u> </u>		and m	nonth	Select all	Mai			Σ	Main									
	classific	cation of onship	Male	Female	Taisho	Showa	Heisei		Year		Month	items		Sele	ct one	item				Se	elect c	one ite	em			
Owner	8	Ś	0	0	0	0	0		8	8	8		0	0	0	0	0	0	0	0	0	0	0	0	0	
Household member 1	8	8	0	0	0	0	0	8	8	8	8	0	0	0	0	0	0	0	0	0	0	0	0	0	0	
Household member 2	8	8	0	0	0	0	0	8	8	8	8	0	0	0	0	0	0	0	0	0	0	0	0	0	0	
Household member 3	8	8	0	0	0	0	0	8	8	8	8	0	0	0	0	0	0	0	0	0	0	0	0	0	0	
Household member 4	8	8	0	0	0	0	0	8	8	8	8	0	0	0	0	0	0	0	0	0	0	0	0	0	0	
Household member 5	2	χ	0	0	0	0	0	2	2	2	ž	0	0	0	0	0	0	0	0	0	0	0	0	0	0	
Household member 6	8	8	0	0	0	0	0	2	2	2	2	0	0	0	0	0	0	0	0	0	0	0	0	0	0	
Household	2	2	0	0	0	0	0	2	2	2	2	0	0	0	0	0	0	0	0	0	0	0	0	0	0	
member 7	0	0	Ľ	~	Ŭ	Ŭ	v	0	0	0	0	Ľ	Ļ	Ĭ	~	~	Ĭ	Ľ	Ŭ	Ŭ	Ŭ	Ĭ	Ĩ.	Ŭ	Ĭ.	



## 2. Labor force inside the group management

#### When filling out items for forestry management, "agriculture" in the questions should be replaced with "forestry".


(1) Enter information regarding the owner, officials (including authorized representatives), and members for whom the number of days engaged in both farming and business related to agricultural production in the past year was at least 60 days.

officials	s/memt ement	bers wh labor) (	no were or agric	e engag cultural	jed in <b>f</b> a produc	arming tion rel	and the (including ated busin meetings	ess				3)							1)				5)	
need n In addir employ	tion, pe ment a	ermane are not	nt emp include	loymen :d.			arily days enga	ged in		Ū	aged i past	n <b>farn</b> year	<b>ning</b> i ent la			agr	Days engaged in business related to agricultural production in the past year (including management labor)					M circums the pa	Major circumstances in the past year	
labor. (Exampl	e) 4 1	hours   hour pe	oer day	$\to Cor$		ays as	one day	god m	Less than 60 days	ays	days	days	days	more		) days	ays	days	days	days	more	Mainly engaged in farming	Mainly engaged in business other than farming	
	Select the year and the month of birth.										100 to 149 days	150 to 199 days	200 to 249 days	250 days or more		than 60	60 to 99 days	100 to 149 days	150 to 199 days	200 to 249 days	250 days or more	engage	engage ier than	
	Select either item Enter the corresponding era name followed the year and the month of birth.									60	60 to 99 days 100 to 149 days 150 to 199 days 200 to 249 days 250 days or more 250 days or more Less than 60 days 60 to 99 days 100 to 149 days 150 to 199 days 200 to 249 days							250 (	Mainly	Mainly				
	either item Era Birth year and mon Male Female Taisbo Showa Heisei									Se	elect o	one it	em				Se	elect o	one it	em			ct one em	
Owner	$\begin{array}{c c c c c c c c c c c c c c c c c c c $								0	0	0	0	0	0		0	0	0	0	0	0	0	0	
1	Dwner     O <td>0</td> <td>0</td> <td>0</td> <td>0</td> <td>0</td> <td>0</td> <td></td> <td>0</td> <td>0</td> <td>0</td> <td>0</td> <td>0</td> <td>0</td> <td>0</td> <td>0</td>								0	0	0	0	0	0		0	0	0	0	0	0	0	0	
2	0	0	0	0	0	8	8	38	0		0	0	0	0		0	0	0	0	0	0	0	0	
3	0	0	0	0	0	8	88		K	0	0	0	Ø	0		0	0	0	0	0	0	0	0	
4	0	0	0	0	0	8		3 2	0	0	D	0	0	0		0	0	0	0	0	0	0	0	
5	0	0	8	0	0		84	38	0	0	0	0	0	0		0	0	0	0	0	0	0	0	
6	0	0	9	0	0	6	88	3/6	0	0	0	0	0	0		0	0	0	0	0	0	0	0	
7	0	0	6	0	0	8	2	38	0	0	0	0	0	0		0	0	0	0	0	0	0	0	
number o	or persons other than those whose information is entered in (1), enter the umber of persons for whom the number of days engaged in both farming usiness related to agricultural production in the past year was less than 60 Male (persons) 222 223 223 223 223 223 223 223 223 22									ope ow Foi	erated n farm <sup>-</sup> exan	by yo or 2) ople, f	oursel ) uses farm p	f and e cultive produc	either ated t proo	ands c essing	es agri or agrio I, retai	cultur cultura il, tour	al pro al faci rist far	ducts lities c ms, re	produ wnec ental f	nat is uced by d or rer farms/h nder th	ited. ands-	

When filling out items for forestry management, "agriculture" in the questions should be replaced with "forestry".

### 3. Successor

Have you secured a successor (including a candidate) to succeed to **agricultural** management within the next 5 years? **Make sure** to select one item from the following.



#### When filling out items for forestry management, "agriculture" in the questions should be replaced with "forestry".

In permanent employment and temporary employment, do not include household members of the individual management entity under 1 (2) and owner/officials of the group management entity under 2 (1)/(2).

For permanent employment, if there are 5 or more workers permanently employed, use the supplementary form to fill out all those permanently employed. The number of days engaged in labor include management labor.

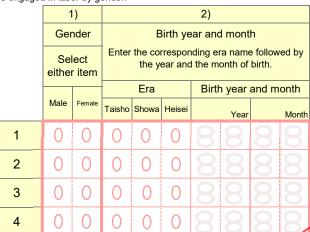
For the total number of days engaged in labor for permanently employed workers, enter the total of the numbers of days engaged in labor for all workers permanently employed, including those filled out in the supplementary form.

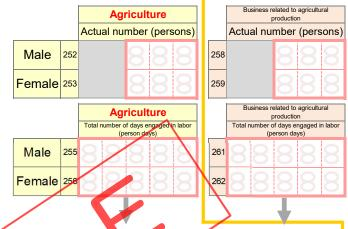
#### Permanent employment

Enter information regarding persons you permanently employed (workers employed with a contract period of at least 7 months) for agricultural management or business related to agricultural production in the past year. In addition, enter the total number of days engaged in labor by gender.

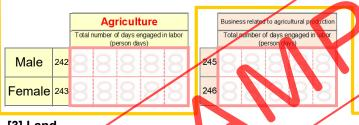
5. Temporary employment

Enter the total of actual number of persons you employed temporarily such as day labor and seasonal labor (including voluntary help) and the number of days they engaged in labor by gender for agricultural management or business related to agricultural production in the past year.





Enter the actual number of workers employed for agriculture management in the past year or for agricultural productionrelated business with a contract period of at least one month.



		r <b>iculture</b> mber (persons)		F	elated to agricultural roduction mber (persons)
Male 26	4	888	267		888
Female 26	5	888	268		888

#### [3] Land

Enter information regarding your land. (Enter current land category and land area and not the land category and land area on a land register. In addition, include the land in municipalities other than the place of your residence.)

ldy field, upland field, d under permanent cr			Da	ddy f	iold				Lin	land	field		1	Lar	d unde	r perm	anento	rons	
nd under permanent ch	ops		Га	(ha)		(a) (se)			υμ	(ha)		(a) (se)		Lai		(ha)		(a) (se)	Enter information in "Leased" when the
Under management	301	8	8	8	8	8	311	8	8	8	8	8	321	8	8	8	8	8	management is practically entrusted to the renter. The land that the current
Owned	302	8	8	8	8	8	312	8	8	8	8	8	322	8	8	8	8	8	state is not a cultivated lan and has already turned into an uncultivated land is
Rented	303	8	8	8	8	8	313	8	8	8	8	8	323	8	8	8	8	8	excluded.
Leased	304	8	8	8	8	8	314	8	8	8	8	8	324	8	8	8	8	8	
Of u	pland fie land f				-	nent,	326	8	8	<b>¥</b>	8	8					t p	hat all ositio	house refers to a facility lows labor in the normal n of the human body.
Land other tha											G	ireei	nhou	ise	etc.		s	eedlir	es only for raising rice ngs and mushroom tion are not included.

Enter the actual area of greenhouse and heated greenhouse that you used for protected horticulture in the past year.

			Actua area	(a) (se)		(㎡)
G	reenhouse	351	8	8	8	8
	Heated greenhouse	352	8	8	8	8

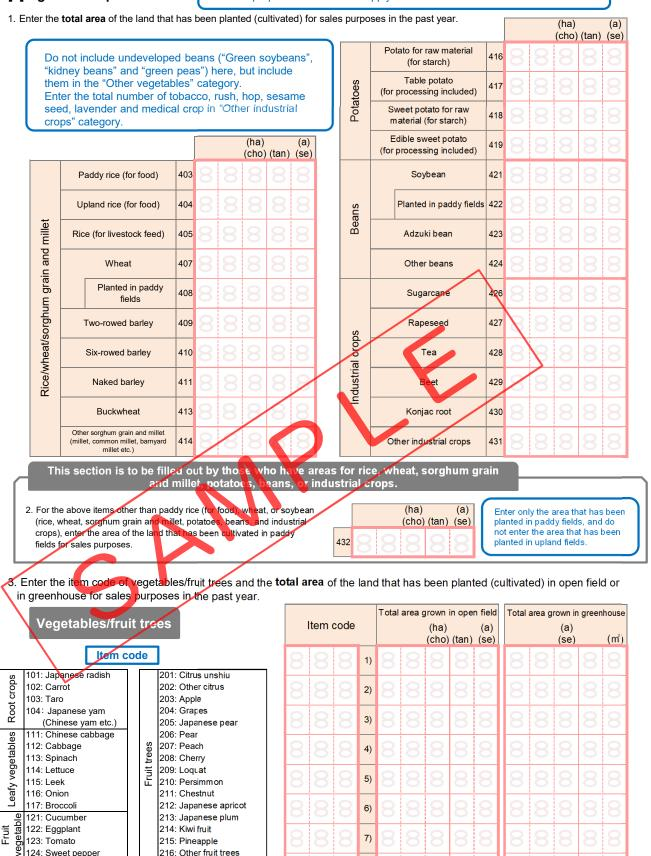
(forest and uncultivated land etc.)

Enter the area in numbers of land other than forest land and uncultivated land that you used as meadow and grazing land in the past year.

			(ha) (cho)	) (tan)	(a) (se)
Area of land other than cultivated land that you used	341	8	88	8	8

[4] Agricultural production

Do not include the land that has been planted (cultivated) from the beginning for non sales purposes or for a self supply.



191: Other vegetables Enter the total number of vegetables such as "bean sprouts", "green soybeans", "sweet corn", "burdock", "Chinese chive", "pumpkins", and "asparagus" that do not fit in any categories to the "Other vegetables" category. The area for fruit trees includes non-bearing orchard.

216: Other fruit trees

124: Sweet pepper

131: Strawberry

132: Melon 133: Watermelon

vegeta

Fruity

8)

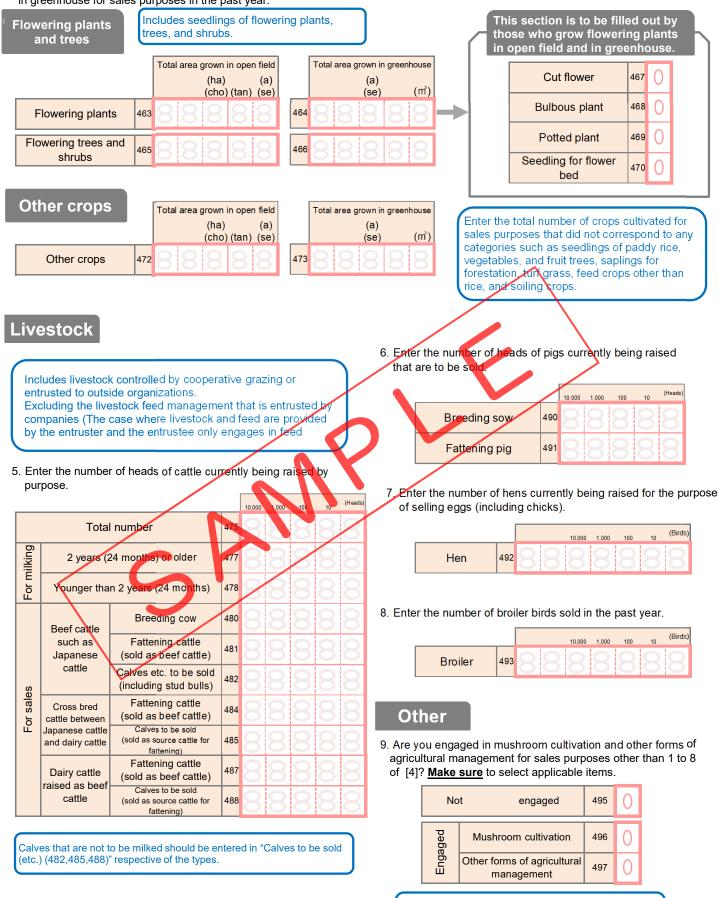
9)

10)

11)

12)

4. Enter the total area of the land that has been planted (cultivated) for flowering plants/trees and other crops in open field or in greenhouse for sales purposes in the past year.




- 7 -


Other forms of agricultural management include raising horses, sheep and goats, beekeeping and

sericulture, etc.

## [5] Agricultural product sales in the past year



"Direct sales to consumers" includes agricultural products produced by your own or the sales of the processed goods that used such agricultural products to consumers. "Other farmers' market" includes jointly operated direct sales store or a direct sales store operated by others.



## [7] Characteristic efforts of agricultural management

- 1. Do you file blue return? <u>Make sure</u> to select one item from the following.
- If you answered that you file blue return, how long have you been filing blue return on a continual basis?
  <u>Make sure</u> to select one item from the following.

	Not engaged		0						
p	Orderly bookkeeping	701	0		1 year	2 years	3 years	4 years	5 years or more
Engaged	Simplified bookkeeping		0	702	0	0	0	0	0
ū	Cash basis		0						

Orderly bookkeeping" refers to systematic bookkeeping methods that can derive profit and loss statements and balance sheets (generally refers to as double-entry bookkeeping (amount of special deduction for blue return: 650,000 yen)). "Simplified bookkeeping" refers to bookkeeping using simplified account books other than "Orderly bookkeeping" (amount of special deduction for blue return: 100,000 yen). "Cash basis" refers to cases where exception for income accounting on a cash basis is received (amount of special deduction for blue return: 100,000 yen).

Corporated management entities filing blue return should fill out "Orderly bookkeeping".

3 Are you engaged in organic farming? If you are engaged in organic farming, enter the area for each item.

	Not engaged	0		(ha) (a)	Organic farming refers to farming without using chemical fertilizers, agricultural chemicals, and
Γ	Engaged	0		(na) (a) (cho) (tan) (se)	genetic recombination technology, and does not
		Ť	Paddy rice 704	88888	include cultivation with reduced chemical fertilizers/agricultural chemicals
			Soybean 705	88886	Natural farming or farming without using chemical fertilizers, agricultural chemicals, and genetic
		4	Vegetable 706	88888	recombination technology, fall under organic farming even if certification for JAS standards for organic
			Fruit 707	28208	vegetables has not been obtained. However, if you are planting (cultivating) only for self supply and not for sales purposes, it is not included.
			Others 708	88858	

4. Do you utilize data (information or finance, market conditions, production bistory, growing conditions, weather conditions, cultivation management etc.) for carrying out efficient and effective agricultural management?

In so doing, how do you utilize the data? <u>Make sure</u> to select one item from the following.



## [8] Business related to agricultural production

Make sure to select one item corresponding to the total amount of sales revenue related to agricultural production in the past year and enter the percentage of each item that accounts for the total amount if you have the sales amount.

	801		Percentage that accounts for the total an	nount	P	Percent
No sales	0		Farm product processing	802	8	8
Less than 1 million yen	0	ר	Retail	803	8	8
1 million to less than 5 million yen	0		Tourist farm	804		8
5 million to less than 10 million yen	0		Rental farm, hands-on farm etc.	805	8	8
10 million to less than 50 million yen	0	$\rightarrow$	Farm inn	806	8	8
50 million to less than 100 million yen	0		Farm restaurant	807	8	8
100 million to less than 1 billion yen	0		Overseas export	808		8
1 billion yen or more	0		Renewable energy power generation	809	8	8
			Others	810		8

#### Only to be filled out by those who are engaged in forestry management.

## [9] Forest land and forestry labor

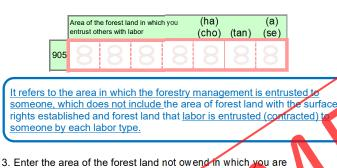
1. Enter the area of forest land.

						(ha) (cho)	(tan)	(a) (se)
Belonging forest land 90	02	8	8	8	8	8	8	8
Forest land leased to others	03	8	8	8	8	8	8	8
Rented forest land 90	04	8	8	8	8		8	8
Owned forest land (902-903+904) 90	01	8	8	8	8	8	8	8
"Forest land leased to othe	ers"	incl	udes	your l	and u	sed b	y othe	ers as

established by others.

"Rented forest land" includes the land owned by others that is used as a profit sharing forest and the forest land owned by others with the surface rights established by you.

Enter the area of the owned forest land in which you
<u>entrust to others</u> with a series of labor tasks (including
maintenance) collectively in a predetermined period.



3. Enter the area of the forest land not owend in which you are <u>entrusted by others</u> with a series of labor tasks (including maintenance) collectively in a predetermined period

906

Area of the forest land in which (ha) (a) you are entrusted with labor (cho) (tan) (se)

It refers to the area that you are entrusted the forestry management with, which does not include the area of forest land with the surface rights established and forest land that you are entrusted (undertake) labor with by each labor type.

- 4. Select all applicable items regarding <u>forestry labor</u> in the owned
  - land <u>in the past 5 years</u> (including the labor you entrusted (contracted) to others)



"Weeding etc." includes pruning, vine cutting, improvement cutting, fallen tree lifting, etc.  Enter <u>the area of the actual labor</u> in the owned forest land <u>in the past year (including the labor you entrusted (contracted</u> to others).

								(ha)		(a)
									(tan)	
	F	Forestation		8		8	8	8	8	8
	w	Weeding etc.		8		8	8	8	8	8
	ing	Thinning-to- waste	914	8	8	8	8	8	8	8
	Thinning	Exploitation thinning	915	8	8	8	8	8	8	8
	Fi	nal cutting	916	8	8	8	8	8	8	8
	j ma	terial proc	duc	tion						
Vat	- erial p	roduction inclu				r from	thinn	ing us	sed as	5
/lat nat	erial p erial. Enter	roduction inclu	udes on ar	the lu	umbe	ateria	l that	you c		;
/lat nat	erial p erial. Enter	roduction inclu	udes on ar	the lu	umbe	ateria	l that	you c		
/lat nat	erial p erial. Enter	roduction inclusion inclusion in the production self in the own	udes on ar ied fo	the lund	umbe	ateria	l that	you c		s (n
/lat nat	erial p erial. Enter	roduction inclu	udes on ar red fo	the lund	umbe	ateria n the	l that	you c		
Matenat	erial p erial. Enter yours	roduction inclu r the production self in the own Material pro- amout the production	udes on ar led fo roduc unt	the lunount prest	of m and i 92 : of m	ateria n the 2 ateria	I that past y	you c /ear.	ut by	(m
Matenat	erial p erial. Enter yours	roduction inclu r the production self in the own Material pro- amout	udes on ar led fo roduc unt	the lunount prest	of m and i 92 : of m	ateria n the 2 ateria	I that past y	you c /ear.	ut by	(m
Matenat	erial p erial. Enter yours	roduction inclu the production self in the own Material production the production ntrusted (und ast year.	udes on ar red fo oduc unt on ar ertak	the lunount prest	of m and i 92 : of m	ateria n the 2 ateria	I that past y	you c /ear.	ut by	(m
Matenat	erial p erial. Enter yours	roduction inclu the production self in the own Material pro- amount the production ntrusted (und	udes on ar roduc unt on ar ertak	the lunount prest	of m and i 92 : of m	ateria n the 2 ateria or star	I that past y	you c /ear.	ut by	(m A
Matenat	erial p erial. Enter yours	roduction inclu the production self in the own Material pr amount the production ntrusted (und ast year.	on ar red for unt on ar ertak	the lunce the lu	of m and i 92 of m abor c	ateria n the 2 ateria or star 3	I that past y	you c /ear.	ut by	(m A
Matimat 1 2.	erial p erial. Enterial. yours Entering the p the p <b>1] Er</b> Enter f	roduction inclu to the production self in the own Material production the production the production the production the actual pro- amount Standing purchase the actual nur ere engaged	op ar red for oduc unt on ar ertak roduc unt i tree e	the lu nount prest ttion ttion ttion	umber of m and i 92 c of m abor c 92 92 92 est rrman	ateria n the 2 ateria or star 3 4 ent o	I that past y	you c /ear.	ut by	(m hase (m
Matemat	erial p erial. Enteri yours Enter the e the p <b>1] Er</b> Enter f	roduction inclu to the production self in the own Material production the production the production the production the actual pro- amount Standing purchase the actual nur ere engaged	op ar red for oduc unt on ar ertak roduc unt i tree e	the lu nount prest ttion ttion ttion	umber of m and i 92 c of m abor c 92 92 92 est rrman	ateria n the 2 ateria or star 3 4 ent o	I that past y	you c /ear.	ut by	(m hase (m

If you filled out "4. Permanent employment" and "5. Temporary employment" on page 5, check if those who fall under the above exist.

## [12] Prefecture specific section

- 1 00000 2 00000 3 00000 4 00000
- 5 00000

