

令 和 1 年 —— 2019 ——

# 資源・エネルギー統計年報

(石油)

YEARBOOK OF MINERAL RESOURCES AND PETROLEUM PRODUCTS STATISTICS (Petroleum)

経済産業省資源エネルギー庁資源・燃料部

Natural Resources and Fuel Department Agency for Natural Resources and Energy Ministry of Economy, Trade and Industry (METI)

## 利用上の注意

| 1.  | 原油   |    |
|-----|--|----|
| (1) | 原油地域別、国別輸入                                       | 5  |
| (2) | 原油油種別輸入  | 9  |
| (3) | 非精製用出荷內訳   | 21 |
| (4) | 原油処理及び原油在庫                                       |    |
|     | ① 原油処理   | 25 |
|     | ② 原油在庫   | 25 |
| 2.  | 石 油 製 品  |    |
| (1) | 石油製品需給総括   |    |
|     | ① 令和1年   | 27 |
|     | ② 令和1年度  | 29 |
| (2) | 石油製品製造業者・輸入業者受払                                  |    |
|     | ① 令和1年   | 31 |
|     | ② 令和 1 年度  | 33 |
| (3) | 石油製品国内向月別販売                                      | 35 |
| (4) | 石油製品の輸出入   |    |
|     | ① 月 別 輸 入  | 37 |
|     | ② 国·地域別月別輸入 ···································· | 39 |
|     | ③ 月 別 輸 出  | 53 |
|     | ④ 国·地域別月別輸出                                      | 55 |
| (5) | 石油製品月別業態別在庫                                      | 73 |
| (6) | 石油製品製造業者・輸入業者                                    |    |
|     | 月別消費者・販売業者向販売                                    | 75 |
| (7) | 製造業者・輸入業者品種別、月別消費者・                              |    |
|     | 販売業者向販売及び在庫内訳                                    | 77 |

| 参   | 考 貸 料                |    |
|-----|----------------------|----|
| 1.  | 石油備蓄量推移              | 79 |
| 2.  | 石油輸入価格推移             | 79 |
| 3.  | 原油契約期間別、供給者区分別、      |    |
|     | 地域別、国別輸入             |    |
| (1) | 原油契約期間別、月別輸入、СІF総額、  |    |
|     | 平均API度及び平均硫黄分        | 81 |
| (2) | 原油供給者区分別、月別輸入        | 82 |
| (3) | 原油国別、契約期間別輸入、        |    |
|     | 平均API度及び平均硫黄分(令和1年)  | 83 |
| (4) | 原油国別、契約期間別輸入、        |    |
|     | 平均API度及び平均硫黄分(令和1年度) | 84 |
| (5) | 原油国別、契約期間別、СІF総額     |    |
|     | (令和1年)               | 85 |
| (6) | 原油国別、契約期間別、СІF総額     |    |
|     | (令和1年度)              | 85 |
| (7) | 原油国別船積数量、FOB、運賃総額及び  |    |
|     | 保険料総額(令和1年)          | 86 |
| (8) | 原油国別船積数量、FOB、運賃総額及び  |    |
|     | 保険料総額(令和1年度)         | 86 |
|     |                      |    |
| 調   | 査 票 様 式              | 87 |
|     |                      |    |

## Table of Contents

#### Notes for Utilization

| 1.  | Crude Oil  |    |
|-----|--|----|
| (1) | Import of Crude Oil by Area and Country  | 5  |
| (2) | Import by Kind of Crude Oil  | 9  |
| (3) | Shipment of Crude Oil for Non-Refining   | 21 |
| (4) | Crude Oil Processing and Inventory   |    |
|     | ① Crude Oil Processing   | 25 |
|     | ② Inventory of Crude Oil   | 25 |
| 2.  | Petroleum Products   |    |
| (1) | Supply and Demand Summary of<br>Petroleum Products   |    |
|     | ① C.Y. 2019  | 27 |
|     | ② F.Y. 2019  | 29 |
| (2) | Receipt and Shipment of Petroleum<br>Products by Manufacturers and Importers                               |    |
|     | ① C.Y. 2019  | 31 |
|     | ② F.Y. 2019  | 33 |
| (3) | Domestic Sales of Petroleum Products by  |    |
|     | Month  | 35 |
| (4) | Import and Export of Petroleum Products  |    |
|     | ① Import by Month  | 37 |
|     | ② Monthly Import by Area and Country   | 39 |
|     | ③ Export by Month  | 53 |
|     | Monthly Export by Area and Country   | 55 |
| (5) | Monthly Inventory of Petroleum Products by Type of Business  | 73 |
| (6) | Monthly Sales to Consumers, Wholesalers and Retailers of Petroleum Products by Manufacturers and Importers | 75 |
| (7) | Monthly Inventory and Sales to<br>Consumers, Wholesalers and Retailers by<br>Manufacturers and Importers   | 77 |

## Reference

| 1.     | Changes in Oil Stock  | 79 |
|--------|---|----|
| 2.     | Customs Clearance Prices of Crude   |    |
|        | Oil and Petroleum Products (CIF)  | 79 |
| 3.     | Import of Crude Oil by Contract,<br>Supplier, Area and Country                                      |    |
| (1)    | Import of Crude Oil, Value (CIF), Average API gravity and Average Sulfur by Month and Contract      | 81 |
| (2)    | Import of Crude Oil by Month and Supplier   | 82 |
| (3)    | Import of Crude Oil, Average API gravity and Average Sulfur by Country and Contract(C.Y.2019)       | 83 |
| (4)    | Import of Crude Oil, Average API gravity<br>and Average Sulfur by Country and<br>Contract(F,Y.2019) | 84 |
| (5)    | Import of Crude Oil Value(CIF) by Country and Contract(C.Y.2019)                                    | 85 |
| (6)    | Import of Crude Oil Value(CIF) by Country and Contract(F.Y.2019)                                    | 85 |
| (7)    | Shipped Quantity,FOB,Freight and<br>Insurance by Country (C.Y.2019)                                 | 86 |
| (8)    | Shipped Quantity,FOB,Freight and<br>Insurance by Country (F.Y.2019)                                 | 86 |
| Questi | ionnaire  | 87 |

#### 利用上の注意

この年報は、統計法に基づく石油製品需給動態統計調査規則(基幹統計)により実施された資源・エネルギーに関する石油製品の需給について、令和1年の調査結果を編集公表するものです。

掲載数値は、「資源・エネルギー統計月報」で公表した後、さらに補正する必要のあるものについて修正した確定数値です。

#### 1. 調査の対象

この年報に収録した調査票の種類及び調査の範囲は、次表のとおりです。

| 調査票名                | 調査の範囲  |  |  |  |  |
|---------------------|--|--|--|--|--|
| 石油製品需給動態統計調査 (基幹統計) |  |  |  |  |  |
| 石油製品製造業者・輸入業者月報     | 石油製品の製造業者、輸入業者若しくは特定石油販売業者又は<br>原油受け入れ業者に属する全ての事業所 |  |  |  |  |
| 石油輸入調査(一般統計)        |  |  |  |  |  |
| 石油輸入調査票             | 原油を輸入する全ての事業所                                      |  |  |  |  |

#### 2. 調査項目の定義について

この年報の主な調査事項の定義は次のとおりです。

- (1) 生産:調査の対象事業所(以下「調査対象」という。)が、国内で実際に生産(受託生産を含む。)した数量をいいます
- (2) 消費:調査対象が他の製品の原材料、加工用及び燃料として消費した数量をいいます。
- (3) 出荷:調査対象及び調査対象が契約の主体となって借受けている倉庫又は保管場所から、実際に出荷した数量をいいます。
- (4) 在庫:調査対象及び調査対象が契約の主体となって借受けている倉庫又は保管場所に、実際に保管してある数量をいいます。
- (5) 輸入:調査対象が国内(国内の保税地域向けを除く。)に輸入した数量をいいます。
- (6) 輸出:調査対象が国外(国内の保税地域向けを含む。) に輸出した数量をいいます。
- (7) 国内向販売:調査対象が調査対象以外(消費、卸売又は小売事業所)へ販売した数量(理論値)をいいます。

#### 3. その他

- (1) この年報で使用している記号の区分は下記のとおりです。
  - 「-」は実績なし 「X」は秘匿
- (2) 令和2年1~3月分の数値については、年間補正により、令和2年年報において修正される可能性があります。
- (3) この年報に掲載された統計を他に転載するときは、必ず「資源・エネルギー統計年報(経済産業省)」による旨を明記してください。
- (4) 平成25年年報より経済産業省生産動態統計と別々に調査結果を公表しています。
- (5) 生産、在庫の数値には一部経済産業省生産動態統計の公表値を含みます。

#### 4. 問い合わせ先

この年報の内容についてのお問い合わせは、下記宛てにご連絡ください。

経済産業省 資源エネルギー庁 資源・燃料部政策課(統計担当)

〒100-8931 東京都千代田区霞が関一丁目3番1号 電話03-3501-1511(代) 内線4631

### Notes for Utilization

The objective of this yearbook is to compile and publish the results of the 2019 surveys concerning the supply and demand of petroleum products, which are conducted under METTs regulations for the Current Survey of Petroleum Products Supply and Demand (Fundamental Statistics) and the Statistics Report based on the Statistics Law.

The results of the monthly survey are published as a 'Monthly Report of Mineral Resources and Petroleum Products Statistics'. After being published in the monthly report, figures may be revised. This yearbook revises those figures.

#### Subject of the survey

The kinds of survey sheets and scope of the survey in this yearbook are as in the following table.

| Regulations                 | and kinds of survey sheets               | Scope of the survey   |  |  |  |  |
|-----------------------------|--|---|--|--|--|--|
| Current Survey of Petroleur | n Products ,Supply and Demand(Fundamenta | al Statistics)  |  |  |  |  |
| Petroleum Products m        | anufactures and importers                | All petroleum products manufactures, importers, specific oil distributors and crude oil receivers |  |  |  |  |
| The oil import Survey (Gene | eral Statistics)                         |   |  |  |  |  |
| The oil import survey       |  | All importers of crude oil  |  |  |  |  |

#### 2. Definition of survey items

The definitions of key survey items referred to in this yearbook are as follows:

- (1) **Production**: The quantity actually produced (including produced as a consignee) by the establishment that is the object of the survey (hereafter, 'the survey object').
- (2) Consumption: The quantity of products consumed as materials, process goods and fuels in the survey object.
- (3) **Shipment**: The quantity of products actually shipped from the survey object's warehouse or rental warehouse used mainly by the survey object.
- (4) Inventory: The quantity actually stored in the survey object's warehouses and rental warehouses used mainly by the survey object.
- (5) Import: The quantity that the survey object imported from foreign countries (not including bonded areas in the country).
- (6) Export: The quantity that the survey object exported to foreign countries (including bonded areas in the country).
- (7) **Domestic Sales**: The quantity that the survey object sold to other than the survey object (consumers, wholesalers and retailers) (a theoretical value).

#### 3. Others

- (1) Abbreviations used in this yearbook are as follows:
- $\lceil \rfloor$  No results  $\lceil X \rfloor$  Concealed
- (2) In the yearbook of 2020 there is a possibility that the numerical values from January to March, 2020 are corrected as the result of annual revision.
- (3) When reprinting the statistics contained in this yearbook in other printed matter, the fact that they are based on the yearbook of Mineral Resources and Petroleum Products (Ministry of Economy, Trade and Industry) must be clearly indicated.
- (4) This yearbook is published separately from the Current Production Statistics Survey from 2013.
- (5) The data of Production and Inventory include partly those of the Current Production Statistics.

#### 4. Contact information

If you have any questions about the contents of this yearbook, please contact the following:

Policy Planning Division, Natural Resources and Fuel Department

Agency for Natural Resources and Energy

Ministry of Economy, Trade and Industry

1-3-1 Kasumigaseki, Chiyoda-ku, Tokyo 100-8931, Japan

Tel: +81-3-3501-1511, Extension 4631

## 1. 原油 / Crude Oil

## (1)原油地域別、国別輸入 / Import of Crude Oil by Area and Country

|               |             |                          |            | _                  |           |           |         |           |
|---------------|-------------|--------------------------|------------|--------------------|-----------|-----------|---------|-----------|
| 年・期・月         | 合計          | 東・中央アジア<br>計             | カザフスタン     | 南方計                | ベトナム      | マレーシア     | ブルネイ    | インドネシア    |
|               | Total       | East and<br>Central Asia | Kazakhstan | South East<br>Asia | Viet Nam  | Malaysia  | Brunei  | Indonesia |
| 平成27年         | 195,873,223 | 1,186,454                | 1,186,454  | 7,293,483          | 1,725,330 | 1,062,675 | 140,912 | 4,348,760 |
| 28            | 192,723,682 | 762,742                  | 762,742    | 5,182,891          | 586,659   | 1,031,215 | 317,870 | 3,247,147 |
| 29            | 187,638,721 | 1,847,420                | 1,847,420  | 4,203,820          | 1,025,612 | 851,350   | 91,402  | 2,235,456 |
| 30            | 177,477,098 | 2,019,665                | 2,019,665  | 2,937,844          | 516,234   | 836,043   | 130,531 | 1,455,036 |
| 令和 1          | 175,488,885 | 1,092,458                | 1,092,458  | 1,827,860          | 586,629   | 751,894   | 368,422 | 120,915   |
| 平成30年度        | 177,042,853 | 1,512,802                | 1,512,802  | 2,644,886          | 471,604   | 777,150   | 170,784 | 1,225,348 |
| 令和 1          | 173,043,632 | 1,639,334                | 1,639,334  | 1,579,067          | 641,613   | 628,993   | 283,038 | 25,423    |
| 平成31年 1~ 3月   | 45,620,835  | _                        | _          | 514,198            | 55,158    | 278,164   | 85,384  | 95,492    |
| 4~ 6          | 42,724,871  | 758,271                  | 758,271    | 481,560            | 235,371   | 152,674   | 93,515  | -         |
| 令和 1年 7~ 9    | 43,597,221  | -                        | -          | 468,483            | 203,488   | 191,574   | 47,998  | 25,423    |
| 10~12         | 43,545,958  | 334,187                  | 334,187    | 363,619            | 92,612    | 129,482   | 141,525 |           |
| 令和 2年 1~ 3月   | 43,175,582  | 546,876                  | 546,876    | 265,405            | 110,142   | 155,263   | -       | -         |
| 平成31年 1月      | 16,019,659  | _                        | _          | 255,203            | _         | 121,966   | 37,745  | 95,492    |
| 十成31年 1万<br>9 | 13,769,988  | _                        | _          | 146,104            | 55,158    | 90,946    | 51,145  | 55,452    |
| 3             | 15,831,188  | _                        | _          | 112,891            | -         | 65,252    | 47,639  | _         |
| 4             | 14,475,565  | 166,492                  | 166,492    | 118,625            | 118,625   | -         | -       | _         |
| 令和 1年 5       | 14,999,708  | 258,137                  | 258,137    | 61,229             | -         | 61,229    | _       | _         |
| 6             | 13,249,598  | 333,642                  | 333,642    | 301,706            | 116,746   | 91,445    | 93,515  | _         |
| 7             | 15,122,411  | ,                        | ,          | 184,058            | 63,402    | 95,233    |         | 25,423    |
| 8             | 15,289,169  | _                        | _          | 175,425            | 92,670    | 34,757    | 47,998  | ,         |
| 9             | 13,185,641  | -                        | _          | 109,000            | 47,416    | 61,584    | ´ -     |           |
| 10            | 13,623,925  | 164,157                  | 164,157    | 79,235             | 47,446    | 31,789    | -       | _         |
| 11            | 14,033,336  | · -                      | · <u>-</u> | 74,205             | ´ =       | 26,326    | 47,879  | -         |
| 12            | 15,888,697  | 170,030                  | 170,030    | 210,179            | 45,166    | 71,367    | 93,646  | _         |
| 令和 2年 1月      | 14,533,624  | _                        | _          | 107,359            | 64,086    | 43,273    | _       | _         |
| 2             | 13,242,909  | 301,585                  | 301,585    | 46,056             | 46,056    | _         | _       | _         |
| 3             | 15,399,049  | 245,291                  | 245,291    | 111,990            | _         | 111,990   | _       |           |

|             |            |           |                         |        |            |                   |            | $\longrightarrow$ |
|-------------|------------|-----------|-------------------------|--------|------------|-------------------|------------|-------------------|
|             | 中東(つづき)    |           |                         |        |            |                   |            | _                 |
| 年·期·月       | カタール       | オマーン      | アラブ首長国 連邦               | イエメン   | 欧州計        | 英国                | ロシア        | 北米計               |
|             | Qatar      | Oman      | United Arab<br>Emirates | Yemen  | Europe     | United<br>Kingdom | Russia     | North America     |
| 平成27年       | 16,044,537 | 1,317,526 | 49,350,204              | 37,159 | 16,604,381 | -                 | 16,604,381 | 155,040           |
| 28          | 17,797,956 | 2,403,304 | 46,984,264              | -      | 11,549,050 | -                 | 11,549,050 | 516,713           |
| 29          | 13,706,709 | 1,747,022 | 45,250,794              | _      | 10,705,375 | 96,599            | 10,608,776 | 1,813,492         |
| 30          | 14,337,731 | 2,988,696 | 45,017,010              | 83,352 | 7,869,542  | _                 | 7,869,542  | 3,016,747         |
| 令和 1        | 15,567,254 | 3,352,539 | 52,366,989              | _      | 8,915,306  | -                 | 8,915,306  | 3,739,047         |
| 平成30年度      | 14,202,518 | 3,284,662 | 44,894,178              | 83,352 | 7,785,624  | _                 | 7,785,624  | 4,176,553         |
| 令和 1        | 16,061,501 | 2,935,373 | 56,523,849              | _      | 8,248,029  | _                 | 8,248,029  | 2,747,325         |
| 平成31年 1~ 3月 | 3,840,201  | 767,830   | 11,134,470              | _      | 2,042,299  | _                 | 2,042,299  | 1,362,979         |
| 4~ 6        | 3,597,502  | 946,586   | 13,082,557              | _      | 1,920,219  | _                 | 1,920,219  | 867,950           |
| 令和 1年 7~ 9  | 4,434,568  | 1,029,959 | 13,860,826              | _      | 2,764,938  | _                 | 2,764,938  | 727,541           |
| 10~12       | 3,694,983  | 608,164   | 14,289,136              | _      | 2,187,850  | _                 | 2,187,850  | 780,577           |
| 令和 2年 1~ 3月 | 4,334,448  | 350,664   | 15,291,330              | _      | 1,375,022  | -                 | 1,375,022  | 371,257           |
| 平成31年 1月    | 1,274,791  | 238,098   | 4,151,269               | _      | 705,820    | _                 | 705,820    | 646,366           |
| 2           | 1,168,911  | 234,558   | 3,514,260               | _      | 526,603    | _                 | 526,603    | 399,860           |
| 3           | 1,396,499  | 295,174   |                         | _      | 809,876    | _                 | 809,876    | 316,753           |
| 4           | 1,201,699  | 221,341   | 3,428,742               | _      | 812,017    | _                 | 812,017    | 157,795           |
| 令和 1年 5     | 1,243,606  | 400,941   | 5,058,796               | _      | 693,574    | _                 | 693,574    | 324,776           |
| 6           | 1,152,197  | 324,304   | 4,595,019               | _      | 414,628    | _                 | 414,628    | 385,379           |
| 7           | 1,473,803  | 468,124   | 4,490,886               | _      | 800,331    | _                 | 800,331    | 543,312           |
| 8           | 1,574,341  | 237,425   | 5,431,630               | _      | 1,040,913  | -                 | 1,040,913  | 184,229           |
| 9           | 1,386,424  | 324,410   | 3,938,310               | _      | 923,694    | _                 | 923,694    | _                 |
| 10          | 1,009,696  | 159,088   | 5,126,319               | _      | 578,269    | _                 | 578,269    | _                 |
| 11          | 969,859    | 236,853   | 4,309,005               | _      | 813,567    | _                 | 813,567    | 462,199           |
| 12          | 1,715,428  | 212,223   | 4,853,812               | _      | 796,014    | _                 | 796,014    | 318,378           |
| 令和 2年 1月    | 1,481,737  | 271,622   | 4,646,611               | _      | 522,491    | _                 | 522,491    | 156,442           |
| 2           | 1,345,350  | 79,042    | 4,684,667               | -      | 402,922    | -                 | 402,922    | 167,320           |
| 3           | 1,507,361  | -         | 5,960,052               | -      | 449,609    | -                 | 449,609    | 47,495            |

|           | T .         |            |           |           |              | \ \ \ \ \ \ \ \ \ \ \ \ \ \ \ \ \ \ \ | 122          | 1                  |
|-----------|-------------|------------|-----------|-----------|--------------|---------------------------------------|--------------|--------------------|
|           |             |            | Į.        |           |              |                                       |              |                    |
| スリランカ     | 中東計         | イラン        | イラク       | バーレーン     | サウジアラビア      | クウェート                                 | 中立地帯         | Year,              |
|           |             |            |           |           |              |                                       |              | Quarter<br>& Month |
| Sri Lanka | Middle East | Iran       | Iraq      | Bahrain   | Saudi Arabia | Kuwait                                | Neutral Zone | & MOIIII           |
|           |             |            | -         |           |              |                                       |              |                    |
| 15,806    | 160,317,956 | 9,886,088  | 3,217,614 | _         | 65,580,322   | 14,516,794                            |              | C.Y. 2015          |
| -         | 166,947,448 | 13,217,243 | 4,557,488 | _         | 68,828,354   | 13,158,839                            | _            | C.Y. 2016          |
| -         | 162,826,225 | 9,993,792  | 3,243,225 | -         | 75,176,583   | 13,708,100                            | -            | C.Y. 2017          |
| -         | 156,613,048 | 7,393,975  | 3,254,304 | 2,488,745 | 67,524,797   | 13,524,438                            | _            | C.Y. 2018          |
| _         | 156,043,026 | 2,719,294  | 2,465,339 | 2,911,341 | 61,967,631   | 14,692,639                            | _            | C.Y. 2019          |
|           |             |            |           |           |              |                                       |              |                    |
| _         | 156,243,031 | 6,664,356  | 2,595,566 | 3,356,177 | 67,695,379   | 13,466,843                            |              | F.Y. 2018          |
| _         | 155,022,946 | 675,915    | 1,987,092 | 2,435,815 | 58,969,806   | 15,433,595                            | _            | F.Y. 2019          |
|           |             |            |           |           |              |                                       |              |                    |
| -         | 40,846,246  | 2,043,379  | 478,247   | 1,032,915 | 18,089,857   | 3,459,347                             | _            | Q1 2019            |
| _         | 37,459,027  | 675,915    | 607,049   | 313,570   | 14,405,383   | 3,830,465                             | _            | Q2                 |
| -         | 38,647,377  | _          | 469,967   | 829,033   | 14,272,885   | 3,750,139                             | _            | Q3                 |
| _         | 39,090,376  | _          | 910,076   | 735,823   | 15,199,506   | 3,652,688                             | _            | Q4                 |
| _         | 39,826,166  | _          | _         | 557,389   | 15,092,032   | 4,200,303                             | _            | Q1 2020            |
|           |             |            |           |           |              |                                       |              |                    |
| _         | 14,108,836  | -          | 325,276   | 331,484   | , ,          | 1,095,307                             |              | Jan. 2019          |
| _         | 12,406,225  | 601,030    |           | 467,229   | 5,122,498    | 1,297,739                             | -            | Feb.               |
|           | 14,331,185  | 1,442,349  | 152,971   | 234,202   | 6,274,748    | 1,066,301                             | _            | Mar.               |
|           | 12,840,961  | 675,915    | 607,049   | 19,937    | 5,113,927    | 1,572,351                             | _            | Apr.               |
| _         | 13,085,300  | _          | _         | 293,633   | 4,859,357    | 1,228,967                             | _            | May                |
|           | 11,532,766  | _          | _         |           | 4,432,099    | 1,029,147                             | _            | Jun.               |
|           | 13,134,829  | _          | 304,579   | 310,045   | 5,015,907    | 1,071,485                             | _            | Jul.               |
|           | 13,476,196  | _          | 165,388   | 240,221   | 4,548,245    | 1,278,946                             | _            | Aug.               |
| -         | 12,036,352  | _          | -         | 278,767   | 4,708,733    | 1,399,708                             | _            | Sep.               |
| -         | 12,471,593  | _          | 305,146   | 197,675   | 4,395,377    | 1,278,292                             | -            | Oct.               |
| -         | 12,501,610  | _          | 152,834   |           | 5,345,407    | 1,247,083                             | -            | Nov.               |
| -         | 14,117,173  | _          | 452,096   | 297,579   | 5,458,722    | 1,127,313                             | _            | Dec.               |
| -         | 13,578,026  | _          | -         | 323,652   | 5,283,998    | 1,570,406                             | -            | Jan. 2020          |
| _         | 11,821,945  | _          | _         | 82,852    | 4,436,534    | 1,193,500                             | _            | Feb.               |
|           | 14,426,195  | _          | _         | 150,885   | 5,371,500    | 1,436,397                             | _            | Mar.               |

| カナダ    | アメリカ合衆国                     | 中南米計                            | メキシコ      | コロンビア     | ベネズエラ     | エクアドル     | アフリカ計     | Year,<br>Quarter |
|--------|-----------------------------|---------------------------------|-----------|-----------|-----------|-----------|-----------|------------------|
| Canada | United States<br>of America | Central and<br>South<br>America | Mexico    | Colombia  | Venezuela | Ecuador   | Africa    | & Month          |
| -      | 155,040                     | 6,282,634                       | 2,575,949 | 1,622,209 | 469,102   | 1,615,374 | 2,250,413 | C.Y. 2015        |
| -      | 516,713                     | 6,864,761                       | 5,163,606 | 548,710   | 160,531   | 991,914   |           | C.Y. 2016        |
| -      | 1,813,492                   | 5,005,894                       | 2,532,351 | 443,929   | 475,238   | 1,554,376 | 795,611   | C.Y. 2017        |
| _      | 3,016,747                   | 3,792,241                       | 1,908,649 | 185,818   | _         | 1,697,774 | 619,926   | C.Y. 2018        |
| 47,092 | 3,691,955                   | 2,678,816                       | 319,147   | 158,877   | _         | 2,200,792 | 742,099   | C.Y. 2019        |
| _      | 4,176,553                   | 3,421,222                       | 1,470,603 | 265,915   | -         | 1,684,704 | 757,250   | F.Y. 2018        |
| 47,092 | 2,700,233                   | 2,591,277                       | 400,249   | _         | -         | 2,191,028 |           | F.Y. 2019        |
| _      | 1,362,979                   | 616,555                         | _         | 158,877   | _         | 457,678   | 156,181   | Q1 2019          |
| _      | 867,950                     | 983,655                         | 319,147   | _         | _         | 664,508   | 139,044   | Q2               |
| _      | 727,541                     | 738,601                         | · –       | _         | _         | 738,601   | 91,612    | Q3               |
| 47,092 |                             | 340,005                         | _         | _         | _         | 340,005   | 355,262   |                  |
| _      | 371,257                     | 529,016                         | 81,102    | -         | -         | 447,914   |           | Q1 2020          |
| _      | 646,366                     | 272,523                         | _         | 158,877   | _         | 113,646   | _         | Jan. 2019        |
| _      | 399,860                     | 227,051                         | _         | ´ –       | _         | 227,051   | 50,185    | Feb.             |
| _      | 316,753                     | 116,981                         | _         | _         | _         | 116,981   | 105,996   |                  |
| _      | 157,795                     | 351,740                         | 159,773   | _         | _         | 191,967   | · –       | Apr.             |
| _      | 324,776                     | 399,983                         | 159,374   | _         | _         | 240,609   | 108,459   |                  |
| _      | 385,379                     | 231,932                         | ,         | _         | _         | 231,932   | 30,585    |                  |
| _      | 543,312                     | 375,074                         | _         | _         | _         | 375,074   | 49,626    |                  |
| _      | 184,229                     | 267,514                         | _         | _         | _         | 267,514   | 41,986    |                  |
| _      | ,                           | 96,013                          | _         | _         | _         | 96,013    |           | Sep.             |
| _      | _                           | 99,621                          | _         | _         | _         | 99,621    | 196,125   | *                |
| 47,092 | 415,107                     | -                               | _         | _         | _         | -         | 159,137   |                  |
|        | 318,378                     | 240,384                         | _         | _         | _         | 240,384   | ,         | Dec.             |
| _      | 156,442                     | 153,173                         | _         | _         | _         | 153,173   | _         | Jan. 2020        |
| _      | 167,320                     | 275,143                         | 81,102    | _         | _         | 194,041   | 212,722   | · ·              |
| _      | 47,495                      | 100,700                         | ,         | _         | _         | 100,700   |           | Mar.             |

| _             |
|---------------|
| $\overline{}$ |

|             | アフリカ(つづき) |        |         |         |          |         |         |         |
|-------------|-----------|--------|---------|---------|----------|---------|---------|---------|
| 年•期•月       | アルジェリア    | リビア    | スーダン    | ガーナ     | カメルーン    | チャド     | ガボン     | アンゴラ    |
|             | Algeria   | Libya  | Sudan   | Ghana   | Cameroon | Chad    | Gabon   | Angola  |
| 平成27年       |           |        | 369,052 | -       | _        | 656,273 | 630,510 | 594,578 |
| 28          | 161,036   | _      | 47,320  | _       | -        | 108,759 | _       | _       |
| 29          | 26,917    | _      | _       | 157,618 | _        | _       | _       | 611,076 |
| 30          | 202,159   | _      | _       | _       | _        | _       | _       | 387,291 |
| 令和 1        | 498,520   | _      | _       | _       | 58,730   | _       | 41,986  | 142,863 |
| 平成30年度      | 358,340   | _      | _       | _       | _        | _       | _       | 387,291 |
| 令和 1        | 503,445   | 51,616 | -       | -       | 58,730   | _       | 41,986  | 142,863 |
| 平成31年 1~ 3月 | 156,181   | _      | _       | _       | _        | _       | _       | _       |
| 4~ 6        | 80,314    | _      | _       | -       | 58,730   | _       | _       | -       |
| 令和 1年 7~ 9  | 49,626    | _      | _       | _       | -        | _       | 41,986  | _       |
| 10~12       | 212,399   | _      | _       | _       | _        | _       | ,       | 142,863 |
| 令和 2年 1~ 3月 | 161,106   | 51,616 | -       | -       | -        | -       | -       | , –     |
| 平成31年 1月    | _         | _      | _       | _       | _        | _       | _       | _       |
| 2           | 50,185    | _      | _       | _       |          | _       | -       | _       |
| 3           | 105,996   | _      | _       | _       | _        | _       | _       | _       |
| 4           | _         | _      | _       | _       | _        | _       | _       | _       |
| 令和 1年 5     | 49,729    | _      | _       | _       | 58,730   | _       | _       | _       |
| 6           | 30,585    | _      | _       | _       | _        | _       | _       | _       |
| 7           | 49,626    | _      | _       | _       | _        | _       | _       | _       |
| 8           | -         | _      | _       | _       | _        | _       | 41,986  | _       |
| 9           | -         | -      | -       | -       | -        | -       | -       | -       |
| 10          | 112,686   | -      | -       | -       | -        | -       | -       | 83,439  |
| 11          | 99,713    | _      | _       | _       | -        | _       | -       | 59,424  |
| 12          | -         | _      | _       | _       | -        | -       | _       | _       |
| 令和 2年 1月    | -         | _      | _       | _       | _        | _       | _       | _       |
| 2           | 161,106   | 51,616 | _       | _       | _        | _       | _       | _       |
| 3           | -         | _      | -       | _       | _        | -       | -       | _       |

|          |            |           |           | (+                  | ± V.KI/ UIIII.KI/ |
|----------|------------|-----------|-----------|---------------------|-------------------|
|          |            |           |           |                     |                   |
| タンザニア    | モザンビーク     | 大洋州計      | オーストラリア   | パプア<br>ニューギニア       | Year,<br>Quarter  |
| Tanzania | Mozambique | Oceania   | Australia | Papua<br>New Guinea | & Month           |
| _        | -          | 1,782,862 | 1,265,360 | 517,502             | C.Y. 2015         |
| _        | _          | 582,962   | 582,962   | _                   | C.Y. 2016         |
| -        | -          | 440,884   | 410,946   | 29,938              | C.Y. 2017         |
| 11,619   | 18,857     | 608,085   | 579,012   | 29,073              | C.Y. 2018         |
| _        | _          | 450,273   | 416,430   | 33,843              | C.Y. 2019         |
|          |            |           |           |                     |                   |
| 11,619   | _          | 501,485   | 472,545   | 28,940              | F.Y. 2018         |
| · –      | _          | 417,014   | 397,131   | 19,883              | F.Y. 2019         |
|          |            | ,         | ,         | ,                   |                   |
| _        | _          | 82,377    | 68,417    | 13,960              | Q1 2019           |
| _        | _          | 115,145   | 115,145   | ´ -                 | Q2                |
| _        | _          | 158,669   | 158,669   | _                   | Q3                |
| _        | _          | 94,082    | 74,199    | 19,883              |                   |
| _        | _          | 49,118    | 49,118    | -                   | Q1 2020           |
|          |            | 10,110    | 10,110    |                     | Q1 2020           |
| _        | _          | 30,911    | 30,911    | _                   | Ian. 2019         |
| _        | _          | 13,960    | ,         | 13,960              | Feb.              |
| _        | _          | 37,506    | 37,506    |                     | Mar.              |
| _        | _          | 27,935    | 27,935    | _                   | Apr.              |
| _        | _          | 68,250    | 68,250    | _                   | May               |
| _        | _          | 18,960    | 18,960    | _                   | Jun.              |
| _        | _          | 35,181    | 35,181    | _                   | Jul.              |
| _        | _          | 102,906   | 102,906   | _                   | Aug.              |
| _        | _          | 20,582    | 20,582    | _                   | Sep.              |
| _        | _          | 34,925    | 34,925    | _                   | Oct.              |
| _        | _          | 22,618    | 22,618    | _                   | Nov.              |
| _        | _          | 36,539    | 16,656    | 19,883              |                   |
| _        | _          | 16,133    | 16,133    | ,                   | Jan. 2020         |
| _        | _          | 15,216    | 15,216    | _                   | Feb.              |
| _        | _          | 17,769    | 17,769    | _                   | Mar.              |

南方(つづき)

マレーシア(つづき)

年·期·月

令和 1年 5

6

8 9

10

11 12

2 3

令和 2年 1月



| F #n n      | A =1        | 東・中央アジア                  | Lillian by 21 |                 |                      | <del></del>        | % 1. ) ⇒1 |         |
|-------------|-------------|--------------------------|---------------|-----------------|----------------------|--------------------|-----------|---------|
| 年•期•月       | 合計          | 計                        | カサ・フスタン計      |                 |                      | 南方計                | ヘドナム計     |         |
|             | Total       | East and<br>Central Asia | Kazakhstan    | シーピーシー・<br>ブレンド | サブイクムナイ・<br>コンテブンセート | South East<br>Asia | Viet Nam  | ハ゛ック・ホ  |
|             |             |                          |               | Срс-В           | Zaikmn-C             |                    |           | Bach Ho |
| 平成27年       | 195,873,223 | 1,186,454                | 1,186,454     | 1,186,454       | _                    | 7,293,483          | 1,725,330 | 51,494  |
| 28          | 192,723,682 | 762,742                  | 762,742       | 762,742         | _                    | 5,182,891          | 586,659   | 45,100  |
| 29          | 187,638,721 | 1,847,420                | 1,847,420     | 1,765,833       | 81,587               | 4,203,820          | 1,025,612 | 82,994  |
| 30          | 177,477,098 | 2,019,665                | 2,019,665     | 2,019,665       | _                    | 2,937,844          | 516,234   | 116,101 |
| 令和 1        | 175,488,885 | 1,092,458                | 1,092,458     | 1,092,458       | -                    | 1,827,860          | 586,629   | 37,872  |
| 平成30年度      | 177,042,853 | 1,512,802                | 1,512,802     | 1,512,802       | -                    | 2,644,886          | 471,604   | 116,101 |
| 令和 1        | 173,043,632 | 1,639,334                | 1,639,334     | 1,639,334       | -                    | 1,579,067          | 641,613   | 37,872  |
| 平成31年 1~ 3月 | 45,620,835  | _                        | _             | _               | _                    | 514,198            | 55,158    | _       |
| 4∼ 6        | 42,724,871  | 758,271                  | 758,271       | 758,271         | _                    | 481,560            | 235,371   | 37,872  |
| 令和 1年 7~ 9  | 43,597,221  | _                        | _             | _               | _                    | 468,483            | 203,488   | _       |
| 10~12       | 43,545,958  | 334,187                  | 334,187       | 334,187         | _                    | 363,619            | 92,612    | _       |
| 令和 2年 1~ 3月 | 43,175,582  | 546,876                  | 546,876       | 546,876         | _                    | 265,405            | 110,142   | _       |
| 平成31年 1月    | 16,019,659  | _                        | _             | _               | _                    | 255,203            | _         | _       |
| 2           | 13,769,988  | _                        | _             | _               | _                    | 146,104            | 55,158    | _       |
| 3           | 15,831,188  | _                        | _             | _               | _                    | 112,891            | _         | _       |
| 4           | 14,475,565  | 166,492                  | 166,492       | 166,492         | _                    | 118,625            | 118,625   | _       |
| 令和 1年 5     | 14,999,708  | 258,137                  | 258,137       | 258,137         | _                    | 61,229             | _         | _       |
| 6           | 13,249,598  | 333,642                  | 333,642       | 333,642         | _                    | 301,706            | 116,746   | 37,872  |
| 7           | 15,122,411  | _                        | _             | _               | _                    | 184,058            | 63,402    | _       |
| 8           | 15,289,169  | _                        | _             | _               | _                    | 175,425            | 92,670    | _       |
| 9           | 13,185,641  | _                        | _             | _               | _                    | 109,000            | 47,416    | _       |
| 10          | 13,623,925  | 164,157                  | 164,157       | 164,157         | _                    | 79,235             | 47,446    | _       |
| 11          | 14,033,336  | . –                      |               | _               | _                    | 74,205             | _         | _       |
| 12          | 15,888,697  | 170,030                  | 170,030       | 170,030         | _                    | 210,179            | 45,166    | _       |
| 令和 2年 1月    | 14,533,624  | ´ –                      | ´ –           | ,               | _                    | 107,359            | 64,086    | _       |
| 2           | 13,242,909  | 301,585                  | 301,585       | 301,585         | _                    | 46,056             | 46,056    | _       |
| 3           | 15,399,049  | 245,291                  | 245,291       | 245,291         | _                    | 111,990            | , _       | _       |

 $\rightarrow$ 

マレーシア・

32,747

33,087 31,567

34,757

26,326

27,780

28,482

26,551

31,638

31,789

43,273

41,898

|                | タピ <sup>°</sup> ス・フ <sup>*</sup> レント <sup>*</sup> | タヒ <sup>°</sup> ス・トップ <sup>°</sup> | デュラン    | アンシー   | ペ゚ナラ・ブレント゛ | セハ°ト    | センドー   | ストレート・ラン・<br>フューエル・オイル |
|----------------|---|------------------------------------|---------|--------|------------|---------|--------|------------------------|
|                | Tapis-B   | Tapis-T                            | Dulang  | Angsi  | Penara-B   | Sepat   | Cendor | Mysia-Fo               |
| 平成27年          | -   | 8,318                              | 37,727  | -      | 292,510    | 366,233 | -      | 204,086                |
| 28             | -   | _                                  | 367,890 | -      | 34,672     | 259,030 | 92,778 | 178,283                |
| 29             | -   | _                                  | 493,567 | _      | 131,655    | 63,607  | _      | 162,521                |
| 30             | 30,444  | 19,059                             | 208,964 | 39,311 | 100,164    | 238,368 | -      | 116,638                |
| 令和 1           | -   | -                                  | 97,712  | _      | 174,097    | 280,165 | _      | 74,811                 |
| 平成30年度         | -   | 19,059                             | 185,783 | 39,311 | 124,544    | 220,314 | -      | 132,561                |
| 令和 1           | _   | _                                  | 71,190  | -      | 203,631    | 186,264 | -      | 29,946                 |
| 平成31年 1~ 3月    | -   | _                                  | 65,905  | -      | 55,637     | 93,901  | -      | 44,865                 |
| $4\sim 6$      | -   | _                                  | 31,807  | _      | 55,033     | 65,834  | _      | -                      |
| 令和 1年 7~ 9     | -   | _                                  | -       | -      | 31,638     | 66,324  | _      | 29,946                 |
| 10 <b>~</b> 12 | -   | _                                  | _       | _      | 31,789     | 54,106  | _      | _                      |
| 令和 2年 1~ 3月    | -   | _                                  | 39,383  | _      | 85,171     | _       | _      | _                      |
| 平成31年 1月       | _   | _                                  | 28,307  | _      | 31,384     | 31,573  | _      | 30,702                 |
| 2              | _   | _                                  | 37,598  | _      | 24,253     | 29,095  | _      | _                      |
| 3              | -   | -                                  | _       | _      | _          | 33,233  | _      | 14,163                 |

31,807

39,383

|          |          |         |         |          |          | (単       | 位:kl/Unit:kl) |                  |
|----------|----------|---------|---------|----------|----------|----------|---------------|------------------|
|          |          |         |         |          |          |          | マレーシア計        | Year,<br>Quarter |
| ダイフン     | ラントン     | ルピー     | スツテ゛ン   | チム・サオ    | ソン・ドク    | タンロン     | Malaysia      | & Month          |
| Dai Hung | Rangdong | Ruby    | Sutuden | Chim-Sao | Song-Doc | Tanglong |               |                  |
|          | 313,808  | 258,133 | 907,648 | 130,930  | 31,564   | 31,753   | 1,062,675     | C.Y. 2015        |
| _        | _        | 122,884 | 274,594 | 144,081  | _        | _        | 1,031,215     | C.Y. 2016        |
| _        | _        | 242,913 | 363,169 | 336,536  | _        | _        | 851,350       | C.Y. 2017        |
| -        | _        | 111,896 | -       | 288,237  | _        | _        | 836,043       | C.Y. 2018        |
| 126,757  | -        | -       | 236,789 | 185,211  | _        | -        | 751,894       | C.Y. 2019        |
| _        | _        | 56,845  | 55,158  | 243,500  | _        | _        | 777,150       | F.Y. 2018        |
| 190,843  | -        | 46,056  | 181,631 | 185,211  | -        | -        | 628,993       | F.Y. 2019        |
| _        | _        | _       | 55,158  | _        | _        | _        | 278.164       | Q1 2019          |
| 63,355   | _        | _       | 134,144 | _        | _        | _        | 152,674       |                  |
| 63,402   | _        | _       | 47,487  | 92,599   | _        | _        | 191,574       |                  |
| ,        | _        | _       | -       | 92,612   | _        | _        | 129,482       |                  |
| 64,086   | -        | 46,056  | _       | _        | -        | -        |               | Q1 2020          |
| _        | _        | _       | _       | _        | _        | _        | 121.966       | Jan. 2019        |
| _        | _        | _       | 55,158  | _        | _        | _        | 90,946        |                  |
| _        | _        | _       | _       | _        | _        | _        | 65,252        | Mar.             |
| 63,355   | _        | _       | 55,270  | _        | _        | _        | _             | Apr.             |
| _        | _        | _       | _       | _        | _        | _        | 61,229        | May              |
| _        | _        | _       | 78,874  | _        | _        | _        | 91,445        | Jun.             |
| 63,402   | _        | _       | _       | -        | _        | _        | 95,233        | Jul.             |
| -        | -        | _       | 47,487  | 45,183   | _        | _        | 34,757        | Aug.             |
| -        | -        | _       | -       | 47,416   | _        | _        | 61,584        |                  |
| _        | _        | _       | -       | 47,446   | _        | _        | 31,789        |                  |
| _        | _        | _       | _       | _        | _        | _        | 26,326        |                  |
| _        | _        | _       | _       | 45,166   | _        | _        | 71,367        |                  |
| 64,086   | -        | _       | _       | _        | -        | _        |               | Jan. 2020        |
| _        | _        | 46,056  | _       | _        | _        | _        |               | Feb.             |
|          | _        | _       | _       | _        | _        | _        | 111,990       | Mar.             |

| Year,              | イント・ネシア計  |          |         | ブルネイ計   |          |        |                     |         |
|--------------------|-----------|----------|---------|---------|----------|--------|---------------------|---------|
| Quarter<br>& Month | Indonesia | チャンピオン   | ライト・セリア | Brunei  | キト・ゥロン   | ミリ・ライト | ブレンテド・<br>フューエル・オイル | ヘ゛ルタム   |
|                    |           | Champion | L-Seria |         | Kidurong | Miri-L | Blend-Fo            | Bertam  |
| C.Y. 2015          | 4,348,760 | 140,912  | -       | 140,912 | -        | -      | -                   | 153,801 |
| C.Y. 2016          | 3,247,147 | 212,921  | 104,949 | 317,870 | 45,647   | _      | _                   | 52,915  |
| C.Y. 2017          | 2,235,456 | 91,402   | -       | 91,402  | -        | -      | -                   | -       |
| C.Y. 2018          | 1,455,036 | 130,531  | _       | 130,531 | 45,373   | 37,722 | _                   | _       |
| C.Y. 2019          | 120,915   | 273,227  | 95,195  | 368,422 | -        | -      | 49,841              | 75,268  |
| F.Y. 2018          | 1,225,348 | 170,784  | -       | 170,784 | _        | 37,722 | 17,856              | _       |
| F.Y. 2019          | 25,423    | 187,843  | 95,195  | 283,038 | _        | _      | 62,694              | 75,268  |
| Q1 2019            | 95,492    | 85,384   | -       | 85,384  | _        | _      | 17,856              | _       |
| Q2                 |           | 46,074   | 47,441  | 93,515  | -        | _      | -                   | -       |
| Q3                 | 25,423    | 47,998   | -       | 47,998  | -        | _      | 31,985              | 31,681  |
| Q4                 | _         | 93,771   | 47,754  | 141,525 | -        | _      | -                   | 43,587  |
| Q1 2020            | _         | _        | _       | -       | _        | _      | 30,709              | _       |
| Jan. 2019          | 95,492    | 37,745   | -       | 37,745  | _        | _      | -                   | _       |
| Feb.               | _         | _        | _       | _       | _        | _      | -                   | _       |
| Mar.               | _         | 47,639   | _       | 47,639  | _        | _      | 17,856              | _       |
| Apr.               | _         | _        | _       | _       | _        | _      | _                   | _       |
| May                |           | _        | _       | _       | _        | _      | _                   | _       |
| Jun.               |           | 46,074   | 47,441  | 93,515  | _        | _      | _                   | _       |
|                    | 25,423    | _        | _       | _       | -        | _      | 31,985              | 31,681  |
| Aug.               |           | 47,998   | _       | 47,998  | _        | _      | -                   | -       |
| Sep.               |           | -        | _       | _       | -        | _      | -                   | _       |
| Oct.               |           | _        | _       | _       | _        | _      | _                   | _       |
| Nov.               |           | 47,879   | _       | 47,879  | _        | _      | _                   | _       |
| Dec.               |           | 45,892   | 47,754  | 93,646  | _        | _      | _                   | 43,587  |
| Jan. 2020          |           | _        | _       | _       | _        | _      | _                   | -       |
| Feb.               | _         | _        | _       | _       | _        | _      | _                   | _       |
| Mar.               | _         | _        | _       | _       | _        | _      | 30,709              | _       |

 $\rightarrow$ 

|       | 南方(つづき)     |
|-------|-------------|
|       |             |
| 年・期・月 | インドネシア(つづき) |

| 十 朔 刀       | 171 177 ( 3 36 | . /       |           |         |         |         |                  |          |
|-------------|----------------|-----------|-----------|---------|---------|---------|------------------|----------|
|             | シンタ            | ジュリー      | スマトラ・ライト  | ブカハ゜イ   | ミナス・トップ | ウイト゛リー  | セニハ°・<br>コンテンセート | カシ゛・セモカ゛ |
|             | Cinta          | Duri      | Sumatr-L  | Bekapai | Minas-T | Widuri  | Seniph-C         | Kajisemo |
| 平成27年       | 70,906         | 1,646,414 | 1,877,069 | 107,271 | 31,791  | 148,809 | 88,111           | 232,050  |
| 28          | 38,769         | 1,198,437 | 1,328,349 | 64,676  | _       | 53,247  | 140,389          | 106,828  |
| 29          | -              | 466,716   | 983,752   | 63,677  | _       | _       | 30,148           | 68,005   |
| 30          | -              | 356,685   | 658,968   | _       | _       | _       | _                | 89,095   |
| 令和 1        | -              | _         | 28,698    | -       | -       | -       | -                | 25,423   |
| 平成30年度      | _              | 215,003   | 551,329   | _       | _       | _       | _                | 89,095   |
| 令和 1        | -              | _         | -         | _       | _       | -       | _                | 25,423   |
| 平成31年 1~ 3月 | _              | _         | 28,698    | -       | -       | -       | -                | -        |
| 4∼ 6        | -              | -         | _         | _       | _       | _       | -                | -        |
| 令和 1年 7~ 9  | -              | -         | _         | _       | _       | _       | -                | 25,423   |
| 10~12       | -              | -         | _         | -       | _       | _       | -                | -        |
| 令和 2年 1~ 3月 | _              | _         | -         | -       | -       | -       | _                | -        |
| 平成31年 1月    | _              | _         | 28,698    | -       | -       | -       | _                | -        |
| 2           | -              | _         | _         | -       | _       | -       | -                | -        |
| 3           | -              | _         | _         | -       | _       | -       | -                | _        |
| 4           | -              | -         | _         | -       | -       | -       | -                | _        |
| 令和 1年 5     | _              | _         | _         | _       | _       | _       | _                | _        |
| 6           | _              | -         | -         | _       | _       | _       | _                | _        |
| 7           | _              | _         | _         | _       | _       | _       | _                | 25,423   |
| 8           | -              | _         | _         | _       | _       | _       | _                | _        |
| 9           | -              | _         | -         | _       | _       | _       | _                | _        |
| 10          | -              | _         | _         | _       | _       | _       | _                | _        |
| 11          | -              | _         | _         | _       | _       | _       | -                | _        |
| 12          | -              | -         | _         | -       | _       | _       | -                | _        |
| 令和 2年 1月    | -              | _         | _         | _       | _       | _       | _                | _        |
| 2           | -              | _         | _         | _       | _       | _       | _                | _        |
| 3           | -              | _         | _         | _       | _       | _       | _                | _        |

|             | 中東(つづき)   | <u>.</u>  | <u> </u>  | <u> </u>   |                       |         | -         | <u> </u>  |
|-------------|-----------|-----------|-----------|--|-----------------------|---------|-----------|-----------|
| 年·期·月       | イラン(つづき)  |           |           |  |                       |         | イラク計      |           |
|             | イラニアン・ライト | イラニアン・ヘビー | バーレカン     | フォローサ <sup>*</sup> ン・<br>フ <sup>*</sup> レント <sup>*</sup> | サウス・ハ°ース・<br>コンテ`ンセート | ソルーシュ   | Iraq      | バスラ・ライト   |
|             | Iran-L    | Iran-H    | Bahregan  | Forozn-B   | S-Pars-C              | Soroosh |           | Basrah-L  |
| 平成27年       | 410,399   | 2,024,884 | 1,479,208 | 1,749,829  | 3,909,310             | 312,458 | 3,217,614 | 2,670,362 |
| 28          | 693,473   | 4,909,498 | 1,188,818 | 2,401,629  | 3,744,418             | 279,407 | 4,557,488 | 3,847,548 |
| 29          | 579,060   | 4,705,682 | 252,593   | 2,492,735  | 1,963,722             | , –     | 3,243,225 | 3,077,333 |
| 30          | 507,732   | 3,986,274 |           | 2,206,595  | 693,374               | _       | 3,254,304 | 3,095,887 |
| 令和 1        | 128,419   | 1,890,751 | -         | 545,313  | 76,246                | 78,565  | 2,465,339 | 2,011,168 |
| 平成30年度      | 413,819   | 3,664,257 | _         | 2,046,863  | 460,852               | 78,565  | 2,595,566 | 2,284,178 |
| 令和 1        | _         | 675,915   | -         | -  | _                     | _       | 1,987,092 | 1,685,892 |
| 平成31年 1~ 3月 | 128,419   | 1,214,836 | _         | 545,313  | 76,246                | 78,565  | 478,247   | 325,276   |
| 4~ 6        |           | 675,915   | _         |  | _                     | · –     | 607,049   | 607,049   |
| 令和 1年 7~ 9  | -         | _         | _         | _  | _                     | _       | 469,967   | 469,967   |
| 10~12       | -         | _         | _         | _  | _                     | _       | 910,076   | 608,876   |
| 令和 2年 1~ 3月 | -         | -         | -         | -  | _                     | -       | _         | _         |
| 平成31年 1月    | _         | _         | _         | _  | _                     | _       | 325,276   | 325,276   |
| 2           | -         | 521,458   | _         | 39,962   | _                     | 39,610  | _         | _         |
| 3           | 128,419   | 693,378   | _         | 505,351  | 76,246                | 38,955  | 152,971   | -         |
| 4           | -         | 675,915   | _         | -  | -                     | _       | 607,049   | 607,049   |
| 令和 1年 5     | -         | _         | _         | -  | _                     | _       | -         | -         |
| 6           | -         | _         | _         | -  | _                     | _       | -         | -         |
| 7           | -         | _         | _         | _  | -                     | -       | 304,579   | 304,579   |
| 8           | -         | _         | _         | -  | _                     | -       | 165,388   | 165,388   |
| 9           | -         | _         | _         | -  | _                     | _       | _         | _         |
| 10          | -         | _         | _         | _  | _                     | _       | 305,146   | 305,146   |
| 11          | -         | _         | _         | _  | _                     | _       | 152,834   | _         |
| 12          | _         | _         | _         | _  | _                     | _       | 452,096   | 303,730   |
| 令和 2年 1月    | -         | _         | _         | _  | _                     | _       | _         | _         |
| 2           | -         | _         | _         | _  | _                     | _       | _         | _         |
| 3           | _         | _         | _         | _  | _                     | _       | _         | _         |

|            |                    |                 |          |            |                                  | (単          | 位:kl/Unit:kl) |                    |
|------------|--------------------|-----------------|----------|------------|----------------------------------|-------------|---------------|--------------------|
|            |                    |                 |          |            |                                  | _           |               |                    |
|            |                    |                 |          |            | スリランカ<br>Sri Lanka               | 中東計         | 行ン計           | Year,              |
| ハンディル・ミックス | タング・ー・<br>コンテ'ンセート | セノロ・<br>コンデンセート | ケタハ°ン    | ハ゛ンユ・ウリッフ゜ | スリランカ・<br>ストレート・ラン・<br>フューエル・オイル | Middle East | Iran          | Quarter<br>& Month |
| Hndl-Mix   | Tanguh-C           | Senoro-C        | Ketapang | Banyu-Ur   | Srlnk-Fo                         |             |               |                    |
| 146,339    |                    | _               |          |            | 15,806                           | 160,317,956 | 9,886,088     | C.Y. 2015          |
| 130,235    | 13,426             | 36,163          | 79,594   | 57,034     | _                                | 166,947,448 | 13,217,243    | C.Y. 2016          |
| 129,151    | _                  | _               | 446,762  | 47,245     | _                                | 162,826,225 | 9,993,792     | C.Y. 2017          |
| _          | _                  | -               | 350,288  | -          | _                                | 156,613,048 | 7,393,975     | C.Y. 2018          |
| _          | -                  | -               | 66,794   | _          | _                                | 156,043,026 | 2,719,294     | C.Y. 2019          |
|            |                    |                 |          |            |                                  |             |               |                    |
| _          | -                  | -               | 369,921  | _          | _                                | 156,243,031 |               | F.Y. 2018          |
| _          | _                  | _               | _        | _          | _                                | 155,022,946 | 675,915       | F.Y. 2019          |
|            |                    |                 |          |            |                                  |             |               |                    |
| _          | -                  | _               | 66,794   | _          | _                                | 40,846,246  | 2,043,379     |                    |
| _          | _                  | _               | _        | _          | _                                | 37,459,027  | 675,915       |                    |
| _          | _                  | _               | _        | _          | _                                | 38,647,377  | _             | Q3                 |
| _          | _                  | _               | _        | _          | _                                | 39,090,376  | _             | Q4                 |
| _          | _                  | _               | _        | _          | _                                | 39,826,166  | _             | Q1 2020            |
|            |                    |                 | 22 524   |            |                                  | 1110000     |               |                    |
| _          | _                  | _               | 66,794   | _          | _                                | 14,108,836  |               | Jan. 2019          |
| _          | _                  | _               | _        | _          | _                                | 12,406,225  | 601,030       |                    |
| _          | _                  | _               | _        | _          | _                                | 14,331,185  | 1,442,349     |                    |
| _          | _                  | _               | _        | _          | _                                | 12,840,961  | 675,915       |                    |
| _          | _                  | _               | _        | _          | _                                | 13,085,300  |               | May                |
| _          | _                  | _               | _        | _          | _                                | 11,532,766  | _             | Jun.               |
| _          | _                  | _               | _        | _          | _                                | 13,134,829  | _             | Jul.               |
| _          | _                  | _               | _        | -          | _                                | 13,476,196  | _             | Aug.               |
| _          | _                  | _               | _        | _          | _                                | 12,036,352  | _             | Sep.               |
| _          | _                  | _               | _        | _          | _                                | 12,471,593  | _             | Oct.               |
| _          | _                  | _               | _        | _          | _                                | 12,501,610  | _             | Nov.               |
| _          | _                  | _               | _        | _          | _                                | 14,117,173  | _             | Dec.               |
| _          | _                  | _               | _        | -          | _                                | 13,578,026  | _             | Jan. 2020          |
| _          | _                  | _               | _        | _          | _                                | 11,821,945  | _             | Feb.               |
| _          | _                  | _               | _        | _          | _                                | 14,426,195  | _             | Mar.               |

|           |                                |                                   |  | バーレーン<br>Bahrain  | サウシ゛アラヒ゛ア計   |            |           | Year,              |
|-----------|--------------------------------|-----------------------------------|--|-------------------|--------------|------------|-----------|--------------------|
| ヾ゙スラ・ヘビ゛ー | イラク・<br>ストレート・ラン・<br>フューエル・オイル | イラキライト・<br>ストレート・ラン・<br>フューエル・オイル | ェクスポ <sup>°</sup> ート・<br>ブ <sup>*</sup> レント <sup>*</sup> ・オフ <sup>*</sup> ・<br>イラキオリシ <sup>*</sup> ン | バノコ・アラブ・<br>ミディアム | Saudi Arabia | アラピアン・ライト  | アラビアン・ヘビー | Quarter<br>& Month |
| Basrah-H  | Iraq-Fo                        | Ira-L-Fo                          | Exboiror   | Banoc-Am          |              | Arab-L     | Arab-H    |                    |
| 468,027   | 42,391                         | 36,834                            | _  | -                 | 65,580,322   | 22,471,625 | 7,670,353 | C.Y. 2015          |
| 520,860   | 27,915                         | _                                 | 161,165  | _                 | 68,828,354   | 24,355,974 | 8,372,160 | C.Y. 2016          |
| 165,892   | -                              | _                                 | _  | _                 | 75,176,583   | 23,289,838 | 7,432,762 | C.Y. 2017          |
| 158,417   | -                              | -                                 | _  | 2,488,745         | 67,524,797   | 21,528,299 | 5,359,694 | C.Y. 2018          |
| 454,171   | _                              | -                                 | -  | 2,911,341         | 61,967,631   | 22,969,545 | 7,659,329 | C.Y. 2019          |
| 311,388   | _                              | _                                 | _  | 3,356,177         | 67,695,379   | 21,846,192 | 5,492,652 | F.Y. 2018          |
| 301,200   | -                              | -                                 | -  | 2,435,815         | 58,969,806   | 22,936,142 | 7,080,244 | F.Y. 2019          |
| 152,971   | _                              | _                                 | _  | 1,032,915         | 18,089,857   | 5,674,041  | 2,019,088 | Q1 2019            |
| _         | _                              | _                                 | _  | 313,570           | 14,405,383   | 5,718,667  | 1,902,722 | Q2                 |
| _         | -                              | _                                 | _  | 829,033           | 14,272,885   | 5,540,522  | 1,674,970 | Q3                 |
| 301,200   | _                              | _                                 | _  | 735,823           | 15,199,506   | 6,036,315  | 2,062,549 | Q4                 |
| _         | _                              | -                                 | -  | 557,389           | 15,092,032   | 5,640,638  | 1,440,003 | Q1 2020            |
| _         | _                              | _                                 | _  | 331,484           | 6,692,611    | 1,843,194  | 890,102   | Jan. 2019          |
| _         | -                              | -                                 | _  | 467,229           | 5,122,498    | 1,778,322  | 550,936   | Feb.               |
| 152,971   | _                              | _                                 | _  | 234,202           | 6,274,748    | 2,052,525  | 578,050   | Mar.               |
| _         | -                              | -                                 | _  | 19,937            | 5,113,927    | 2,069,989  | 648,973   | Apr.               |
| -         | -                              | _                                 | _  | 293,633           | 4,859,357    | 1,791,841  | 530,125   | May                |
| _         | -                              | -                                 | _  | _                 | 4,432,099    | 1,856,837  | 723,624   | Jun.               |
| -         | -                              | _                                 | _  | 310,045           | 5,015,907    | 1,837,613  | 601,036   | Jul.               |
| _         | _                              | _                                 | _  | 240,221           | 4,548,245    | 1,824,015  | 681,758   | Aug.               |
| _         | -                              | _                                 | _  | 278,767           | 4,708,733    | 1,878,894  | 392,176   | Sep.               |
| _         | _                              | _                                 | _  | 197,675           | 4,395,377    | 2,191,942  | 382,618   |                    |
| 152,834   | _                              | _                                 | _  | 240,569           | 5,345,407    | 1,930,658  | 771,321   | Nov.               |
| 148,366   | _                              | _                                 | _  | 297,579           | 5,458,722    | 1,913,715  | 908,610   |                    |
| _         | -                              | _                                 | _  | 323,652           | 5,283,998    | 2,049,564  | ,         | Jan. 2020          |
| _         | -                              | _                                 | _  | 82,852            | 4,436,534    | 1,746,831  | 528,506   | Feb.               |
| _         | -                              | _                                 | _  | 150,885           | 5,371,500    | 1,844,243  | 389,200   | Mar.               |



|             | 中東(つづき)                                     |                     |                    |   |            |            |                                  |                              |
|-------------|---|---------------------|--------------------|---|------------|------------|----------------------------------|------------------------------|
| 年•期•月       | サウシ・アラヒ・ア (つ~                               | づき)                 |                    |   | クウェート計     |            |                                  |                              |
|             | アラヒ <sup>・</sup> アン・<br>ミテ <sup>・</sup> ィアム | アラビアン・<br>エキストラ・ライト | アラビアン・<br>スーパー・ライト | アラヒ <sup>*</sup> アンライト・<br>ストレートラン・<br>フューエルオイル | Kuwait     | クウェート      | クウェート・<br>ストレート・ラン・<br>フューエル・オイル | クウェート・<br>スーハ゜ー・ライト・<br>クルート |
|             | Arab-M                                      | Arab-E-L            | Arab-S-L           | Ara-L-Fo  |            | Kuwait     | Kwait-Fo                         | Kwait-Sl                     |
| 平成27年       | 9,702,870                                   | 23,273,877          | 2,461,597          |   | 14,516,794 | 14,470,980 | 45,814                           | -                            |
| 28          | 9,232,236                                   | 24,564,966          | 2,274,701          | 28,317  | 13,158,839 | 13,132,040 | 26,799                           | _                            |
| 29          | 7,753,393                                   | 34,143,252          | 2,557,338          | _   | 13,708,100 | 13,708,100 | -                                | _                            |
| 30          | 7,395,914                                   | 31,063,805          | 2,177,085          | _   | 13,524,438 | 12,403,240 | -                                | 1,121,198                    |
| 令和 1        | 2,260,623                                   | 26,618,296          | 2,459,838          | _   | 14,692,639 | 11,706,239 | -                                | 2,986,400                    |
| 平成30年度      | 6,588,147                                   | 31,632,327          | 2,136,061          | _   | 13,466,843 | 11,638,984 | _                                | 1,827,859                    |
| 令和 1        | 2,089,312                                   | 24,458,146          | 2,405,962          | -   | 15,433,595 | 12,550,542 | -                                | 2,883,053                    |
| 平成31年 1~ 3月 | 1,030,742                                   | 8,746,653           | 619,333            | _   | 3,459,347  | 2,752,686  | _                                | 706,661                      |
| 4~ 6        | 251,939                                     | 5,906,460           | 625,595            | _   | 3,830,465  | 3,152,094  | _                                | 678,371                      |
| 令和 1年 7~ 9  | 403,160                                     | 6,043,911           | 610,322            | _   | 3,750,139  | 3,072,655  | _                                | 677,484                      |
| 10~12       | 574,782                                     | 5,921,272           | 604,588            | _   | 3,652,688  | 2,728,804  | _                                | 923,884                      |
| 令和 2年 1~ 3月 | 859,431                                     | 6,586,503           | 565,457            | -   | 4,200,303  | 3,596,989  | -                                | 603,314                      |
| 平成31年 1月    | 380,303                                     | 3,358,631           | 220,381            | _   | 1,095,307  | 905,474    | _                                | 189,833                      |
| 2           | 298,990                                     | 2,294,426           | 199,824            | _   | 1,297,739  | 1,071,631  | _                                | 226,108                      |
| 3           | 351,449                                     | 3,093,596           | 199,128            | _   | 1,066,301  | 775,581    | _                                | 290,720                      |
| 4           | 139,881                                     | 2,034,578           | 220,506            | _   | 1,572,351  | 1,350,975  | _                                | 221,376                      |
| 令和 1年 5     | 96,389                                      | 2,241,718           | 199,284            | _   | 1,228,967  | 1,049,763  | _                                | 179,204                      |
| 6           | 15,669                                      | 1,630,164           | 205,805            | _   | 1,029,147  | 751,356    | _                                | 277,791                      |
| 7           | 80,710                                      | 2,297,717           | 198,831            | _   | 1,071,485  | 952,820    | _                                | 118,665                      |
| 8           | 283,059                                     | 1,553,444           | 205,969            | _   | 1,278,946  | 1,038,324  | _                                | 240,622                      |
| 9           | 39,391                                      | 2,192,750           | 205,522            | _   | 1,399,708  | 1,081,511  | _                                | 318,197                      |
| 10          | 276,015                                     | 1,345,500           | 199,302            | _   | 1,278,292  | 913,376    | _                                | 364,916                      |
| 11          | 137,305                                     | 2,300,197           | 205,926            | -   | 1,247,083  | 938,795    | _                                | 308,288                      |
| 12          | 161,462                                     | 2,275,575           | 199,360            | _   | 1,127,313  | 876,633    | _                                | 250,680                      |
| 令和 2年 1月    | 279,098                                     | 2,226,707           | 206,332            | _   | 1,570,406  | 1,284,696  | _                                | 285,710                      |
| 2           | 298,510                                     | 1,862,687           | _                  | _   | 1,193,500  | 1,034,957  | _                                | 158,543                      |
| 3           | 281,823                                     | 2,497,109           | 359,125            | _   | 1,436,397  | 1,277,336  | _                                | 159,061                      |

|                     | 中東(つづき)               |                    |                                     |                    |           |                                |          |                          |
|---------------------|-----------------------|--------------------|-------------------------------------|--------------------|-----------|--------------------------------|----------|--------------------------|
| 年·期·月               | カタール(つづき)             |                    |                                     | オマーン計              |           |                                |          | アラフ 首長国<br>連邦計           |
|                     | カタール・デュハン・<br>コンデンセート | ローサルファー・コンテンセート    | デ'オト'ライス'ト'・<br>フィールト'・<br>コンテ'ンセート | Oman               | オマーン      | ソハール・<br>コンテ <sup>*</sup> ンセート | ウェスト・ブッカ | United<br>Arab Emirates  |
|                     | Qatard-C              | Lowsul-C           | Deod-F-C                            |                    | Oman      | Sohar-C                        | Westbukh |                          |
| 平成27年               | 29,856                | 1,068,223          | 3,236,218                           | 1,317,526          | 1,217,409 | 100,117                        | _        | 49,350,204               |
| 28                  | -                     | 466,346            | 4,417,191                           | 2,403,304          | 2,355,347 | -                              | 47,957   | 46,984,264               |
| 29                  | -                     | 438,360            | 1,265,976                           | 1,747,022          | 1,747,022 | -                              | _        | 45,250,794               |
| 30                  | -                     | 686,989            | 735,174                             | 2,988,696          | 2,884,109 | -                              | 104,587  | 45,017,010               |
| 令和 1                | -                     | 1,322,147          | 1,576,480                           | 3,352,539          | 3,352,539 | -                              | -        | 52,366,989               |
| 平成30年度              | _                     | 615,985            | 1,130,625                           | 3,284,662          | 3,180,075 | _                              | 104,587  | 44,894,178               |
| 令和 1                | -                     | 1,555,665          | 1,338,575                           | 2,935,373          | 2,935,373 | -                              | , –      | 56,523,849               |
| 平成31年 1~ 3月         |                       | 1.05 999           | 205 451                             | 767 990            | 767,830   |                                | _        | 11 194 470               |
| 平成31年 1~ 3月<br>4~ 6 | _                     | 165,288<br>389,564 | 395,451<br>547,479                  | 767,830<br>946,586 | 946,586   | _                              | _        | 11,134,470<br>13,082,557 |
| 令和 1年 7~ 9          |                       | 456,170            | 157,026                             | 1,029,959          | 1,029,959 | _                              | _        | 13,860,826               |
| 10~12               |                       | 311,125            | 476,524                             | 608,164            | 608,164   | _                              | _        | 14,289,136               |
| 令和 2年 1~ 3月         | _                     | 398,806            | 157,546                             | 350,664            | 350,664   | _                              | _        | 15,291,330               |
| 14-14-2-1 1 0/1     |                       | 000,000            | 101,010                             | 000,001            | 000,001   |                                |          | 10,201,000               |
| 平成31年 1月            | -                     | 165,288            | 79,929                              | 238,098            | 238,098   | -                              | _        | 4,151,269                |
| 2                   | -                     | _                  | 157,888                             | 234,558            | 234,558   | _                              | -        | 3,514,260                |
| 3                   | -                     | _                  | 157,634                             | 295,174            | 295,174   | _                              | -        | 3,468,941                |
| 4                   | -                     | 78,981             | 236,209                             | 221,341            | 221,341   | -                              | -        | 3,428,742                |
| 令和 1年 5             | -                     | 188,123            | 232,386                             | 400,941            | 400,941   | _                              | _        | 5,058,796                |
| 6                   | -                     | 122,460            | 78,884                              | 324,304            | 324,304   | _                              | _        | 4,595,019                |
| 7                   | -                     | 300,043            | _                                   | 468,124            | 468,124   | -                              | -        | 4,490,886                |
| 8                   | -                     | 77,191             | 78,592                              | 237,425            | 237,425   | _                              | -        | 5,431,630                |
| 9                   | -                     | 78,936             | 78,434                              | 324,410            | 324,410   | _                              | _        | 3,938,310                |
| 10                  | -                     | 154,253            | 78,856                              | 159,088            | 159,088   | _                              | _        | 5,126,319                |
| 11                  | -                     | 78,591             | 157,072                             | 236,853            | 236,853   | -                              | _        | 4,309,005                |
| 12                  | -                     | 78,281             | 240,596                             | 212,223            | 212,223   | _                              | _        | 4,853,812                |
| 令和 2年 1月            | -                     | 161,916            | _                                   | 271,622            | 271,622   | -                              | _        | 4,646,611                |
| 2                   | -                     | 157,502            | _                                   | 79,042             | 79,042    | -                              | _        | 4,684,667                |
| 3                   | -                     | 79,388             | 157,546                             | _                  | _         | _                              | -        | 5,960,052                |

|              |         |        |            |           |           | (+        | η <u>ν</u> κι/ Οπιτ.κι/ |                    |
|--------------|---------|--------|------------|-----------|-----------|-----------|-------------------------|--------------------|
| 中立地帯計        |         |        | カタール計      |           |           |           |                         | Year,              |
| Neutral Zone | ワフラ     | イオシン   | Qatar      | カタール      | カタール・マリーン | アル・シャヒーン  | アル・ラヤン                  | Quarter<br>& Month |
|              | Wafra   | Eocene |            | Qatar     | Qatar-M   | A-Shahen  | A-Rayyan                |                    |
| 367,712      | 351,446 | 16,266 | 16,044,537 | 3,613,395 | 4,605,519 | 3,491,326 | -                       | C.Y. 2015          |
| -            | -       | , _    | 17,797,956 | 4,320,686 | 5,042,961 | 3,550,772 | _                       | C.Y. 2016          |
| _            | _       | _      | 13,706,709 | 3,800,121 | 5,262,657 | 2,779,666 | 159,929                 | C.Y. 2017          |
| _            | _       | _      | 14,337,731 | 4,491,663 | 4,337,748 | 3,864,361 | 221,796                 | C.Y. 2018          |
| -            | -       | -      | 15,567,254 | 4,996,484 | 3,427,764 | 4,244,379 | _                       | C.Y. 2019          |
| _            | _       | _      | 14,202,518 | 4,405,302 | 4,051,878 | 3,842,843 | 155,885                 | F.Y. 2018          |
| _            | -       | _      | 16,061,501 | 5,028,926 | 3,533,533 | 4,604,802 |                         | F.Y. 2019          |
| _            | _       | _      | 3,840,201  | 1,121,521 | 975,085   | 1,182,856 | _                       | Q1 2019            |
| _            | _       | _      | 3,597,502  | 1,119,733 | 741,192   | 799,534   | _                       | Q2                 |
| _            | _       | _      | 4,434,568  | 1,541,107 | 960,222   | 1,320,043 | _                       | Q3                 |
| _            | _       | _      | 3,694,983  | 1,214,123 | 751,265   | 941,946   | _                       | Q4                 |
| _            | -       | _      | 4,334,448  | 1,153,963 | 1,080,854 | 1,543,279 | -                       | Q1 2020            |
| _            | _       | _      | 1,274,791  | 408,010   | 384,512   | 237,052   | _                       | Jan. 2019          |
| _            | _       | _      | 1,168,911  | 377,089   | 240,209   | 393,725   | _                       | Feb.               |
| _            | _       | _      | 1,396,499  | 336,422   | 350,364   | 552,079   | _                       | Mar.               |
| _            | _       | _      | 1,201,699  | 401,467   | 238,069   | 246,973   | _                       | Apr.               |
| _            | _       | -      | 1,243,606  | 243,738   | 345,897   | 233,462   | _                       | May                |
| -            | -       | -      | 1,152,197  | 474,528   | 157,226   | 319,099   | _                       | Jun.               |
| _            | _       | -      | 1,473,803  | 465,978   | 313,115   | 394,667   | _                       | Jul.               |
| -            | -       | -      | 1,574,341  | 542,825   | 330,703   | 545,030   | _                       | Aug.               |
| _            | _       | -      | 1,386,424  | 532,304   | 316,404   | 380,346   | -                       | Sep.               |
| _            | -       | -      | 1,009,696  | 324,982   | 155,864   | 295,741   | _                       | Oct.               |
| _            | _       | -      | 969,859    | 478,705   | 156,604   | 98,887    | -                       | Nov.               |
| _            | _       | -      | 1,715,428  | 410,436   | 438,797   | 547,318   | -                       | Dec.               |
| -            | _       | -      | 1,481,737  | 476,841   | 312,342   | 530,638   | -                       | Jan. 2020          |
| -            | _       | -      | 1,345,350  | 153,121   | 466,141   | 568,586   | -                       | Feb.               |
| _            | _       | _      | 1,507,361  | 524,001   | 302,371   | 444,055   | _                       | Mar.               |

|            |           |   |            |            |                                  |            |             | Year,              |
|------------|-----------|---|------------|------------|----------------------------------|------------|-------------|--------------------|
| マーハン       | デュハイ      | シャルシ <sup>*</sup> ヤ・<br>コンテ <sup>*</sup> ンセート | アッハ゜ー・サ・クム | ムハブラス・ブレント | マーハ'ン・<br>ストレート・ラン・<br>フューエル・オイル | ダンス        | ムハ゛ラス・クルート゛ | Quarter<br>& Month |
| Murban     | Dubai     | Sharja-C                                      | U-Zakum    | Mubara-B   | Murbn-Fo                         | Das        | Mubarraz    |                    |
| 15,457,215 | 477,570   | _   | 13,158,140 | 1,046,139  | 423,625                          | 18,787,515 | -           | C.Y. 2015          |
| 12,939,548 | 479,454   | -   | 12,293,056 | 1,315,954  | 243,623                          | 19,712,629 | -           | C.Y. 2016          |
| 13,143,635 | 735,786   | 37,729  | 12,252,668 |            | _                                | 17,873,360 | 76,939      | C.Y. 2017          |
| 13,105,512 | 1,425,845 | _   | 10,653,696 | _          | _                                | 17,911,945 | 1,920,012   | C.Y. 2018          |
| 20,937,579 | 1,030,693 | _   | 7,667,650  | -          | _                                | 20,032,829 | 1,925,548   | C.Y. 2019          |
| 13,723,254 | 1,505,445 | _   | 9,743,670  | _          | _                                | 17,635,050 | 1,984,699   | F.Y. 2018          |
| 24,091,362 | 1,189,254 | -   | 8,452,550  | -          | -                                | 20,224,782 |             | F.Y. 2019          |
| 3,204,307  | 396,507   | _   | 1,913,938  | _          | _                                | 4,812,324  | 505,334     | Q1 2019            |
| 5,996,731  | 237,711   | _   | 1,679,564  | _          | _                                | 4,679,497  | 412,189     | -                  |
| 5,858,195  | 158,964   | _   | 2,097,111  | _          | _                                | 5,040,338  | 391,073     |                    |
| 5,878,346  | 237,511   | _   | 1,977,037  | _          | _                                | 5,500,670  | 616,952     |                    |
| 6,358,090  | 555,068   | -   | 2,698,838  | -          | -                                | 5,004,277  | 597,098     | Q1 2020            |
| 699,569    | 237,671   | _   | 729,187    | _          | _                                | 2,183,616  | 143,714     | Jan. 2019          |
| 1,486,219  | 79,436    | _   | 598,520    | _          | _                                | 1,114,025  | 236,060     | Feb.               |
| 1,018,519  | 79,400    | _   | 586,231    | _          | _                                | 1,514,683  | 125,560     |                    |
| 1,212,844  | 79,370    | _   | 588,183    | _          | _                                | 1,404,975  | 143,370     |                    |
| 2,466,810  | 47,708    | _   | 631,621    | _          | _                                | 1,709,993  | 125,799     | May                |
| 2,317,077  | 110,633   | _   | 459,760    | _          | _                                | 1,564,529  | 143,020     | Jun.               |
| 1,835,311  | _         | -   | 626,989    | _          | _                                | 1,823,616  | 125,591     | Jul.               |
| 2,392,855  | 79,713    | _   | 942,939    | _          | _                                | 1,616,303  | 164,054     | Aug.               |
| 1,630,029  | 79,251    | _   | 527,183    | _          | _                                | 1,600,419  | 101,428     | Sep.               |
| 2,193,390  | 79,405    | -   | 552,402    | _          | -                                | 1,954,332  | 268,170     | Oct.               |
| 1,837,176  | 79,078    | _   | 705,812    | _          | -                                | 1,543,027  | 143,912     | Nov.               |
| 1,847,780  | 79,028    | -   | 718,823    | _          | -                                | 2,003,311  | 204,870     | Dec.               |
| 1,834,491  | 158,728   | _   | 883,107    | _          | _                                | 1,564,878  | 205,407     | Jan. 2020          |
| 2,159,251  | 201,413   | -   | 583,352    | _          | _                                | 1,540,003  | 122,689     |                    |
| 2,364,348  | 194,927   |   | 1,232,379  | _          | _                                | 1,899,396  | 269,002     | Mar.               |



|             | 中東(つづき)            |        |           |                        |            |                         |            |           |
|-------------|--------------------|--------|-----------|------------------------|------------|-------------------------|------------|-----------|
| 年•期•月       | アラフ'首長国連邦<br>(つづき) | イエメン計  |           |                        | 欧州計        | 英国<br>United<br>Kingdom | ロシア計       |           |
|             | ウムルル               | Yemen  | イエメン・レシット | シャプワ・ブレンド・<br>クルード・オイル | Europe     | フォーティス゛                 | Russia     | ソコール      |
|             | Umm-Lulu           |        | Yemen-Re  | Shabwa-B               |            | Forties                 |            | Sokol     |
| 平成27年       | -                  | 37,159 | 37,159    |                        | 16,604,381 | -                       | 16,604,381 | 3,602,617 |
| 28          | -                  | -      | -         | _                      | 11,549,050 | _                       | 11,549,050 | 4,272,044 |
| 29          | -                  | _      | _         | _                      | 10,705,375 | 96,599                  | 10,608,776 | 3,050,987 |
| 30          | -                  | 83,352 | -         | 83,352                 | 7,869,542  | -                       | 7,869,542  | 3,146,103 |
| 令和 1        | 772,690            | _      | _         | _                      | 8,915,306  | _                       | 8,915,306  | 4,377,964 |
| 平成30年度      | 302,060            | 83,352 | _         | 83,352                 | 7,785,624  | _                       | 7,785,624  | 3,922,165 |
| 令和 1        | 548,589            | _      | -         | _                      | 8,248,029  | -                       | 8,248,029  | 3,935,947 |
| 平成31年 1~ 3月 | 302,060            | _      | _         | _                      | 2,042,299  | _                       | 2,042,299  | 1,111,543 |
| 4∼ 6        | 76,865             | _      | _         | _                      | 1,920,219  | _                       | 1,920,219  | 784,947   |
| 令和 1年 7~ 9  | 315,145            | _      | -         | _                      | 2,764,938  | _                       | 2,764,938  | 1,241,517 |
| 10~12       | 78,620             | _      | _         | _                      | 2,187,850  | _                       | 2,187,850  | 1,239,957 |
| 令和 2年 1∼ 3月 | 77,959             | -      | -         | -                      | 1,375,022  | -                       | 1,375,022  | 669,526   |
| 平成31年 1月    | 157,512            | _      | _         | _                      | 705,820    | _                       | 705,820    | 555,014   |
| 2           |                    | _      | _         | _                      | 526,603    | _                       | 526,603    | 334,559   |
| 3           | 144,548            | _      | _         | _                      | 809,876    | _                       | 809,876    | 221,970   |
| 4           | _                  | _      | _         | _                      | 812,017    | _                       | 812,017    | 336,504   |
| 令和 1年 5     | 76,865             | _      | -         | _                      | 693,574    | _                       | 693,574    | 335,684   |
| 6           | -                  | _      | _         | _                      | 414,628    | _                       | 414,628    | 112,759   |
| 7           | 79,379             | _      | _         | _                      | 800,331    | _                       | 800,331    | 338,299   |
| 8           | 235,766            | _      | _         | _                      | 1,040,913  | _                       | 1,040,913  | 451,775   |
| 9           | -                  | _      | -         | _                      | 923,694    | -                       | 923,694    | 451,443   |
| 10          | 78,620             | -      | _         | -                      | 578,269    | -                       | 578,269    | 338,555   |
| 11          | _                  | _      | -         | _                      | 813,567    | _                       | 813,567    | 450,640   |
| 12          | -                  | _      | _         | _                      | 796,014    | _                       | 796,014    | 450,762   |
| 令和 2年 1月    | -                  | -      | -         | -                      | 522,491    | -                       | 522,491    | 335,204   |
| 2           | 77,959             | -      | _         | -                      | 402,922    | _                       | 402,922    | 111,663   |
| 3           | _                  |        |           | _                      | 449,609    |                         | 449,609    | 222,659   |

 $\rightarrow$ 

北米(つづき)

| 在•邯•日 | ア刈カ合衆国(つづき) |
|-------|-------------|

| アラスカ・ノース・<br>スロープ         プロセスト・<br>コンデンセート<br>コンデンセート         プラックホーシー<br>プロセスト・<br>コンデンセート<br>コンデンセート         オーカ・ル・フォート・<br>プロセスト・<br>コンデンセート         ササン・グリーン・<br>キャニオン         マース・<br>マース・<br>キャニオン         WTIート・メスティッか・<br>スイー・プレント・<br>マイー・プレント・         ハ・ッケン<br>スイー・プレント・           平成27年         - | 1 /23 /3    | .,,,,,,,,,,,,,,,,,,,,,,,,,,,,,,,,,,,,,, | ٠,     |         |             |         |         |         |        |
|--|-------------|---|--------|---------|-------------|---------|---------|---------|--------|
| 平成27年     -     50,681     104,359     - </th <th></th> <th></th> <th></th> <th>プロセスト・</th> <th>イーク゛ル・フォート゛</th> <th></th> <th>マーズ</th> <th></th> <th>バッケン</th>  |             |   |        | プロセスト・  | イーク゛ル・フォート゛ |         | マーズ     |         | バッケン   |
| 平成27年     -     50,681     104,359     - </th <th></th> <th>Ans</th> <th></th> <th></th> <th>Egl-Ford</th> <th>Sgc</th> <th>Mars</th> <th>Wti-Dsw</th> <th>Bakken</th>   |             | Ans                                     |        |         | Egl-Ford    | Sgc     | Mars    | Wti-Dsw | Bakken |
| 29     -     -     -     244,890     278,372     641,793     16,598     -       30     -     -     -     403,532     292,853     317,783     77,802     78,271       令和 1     -     -     -     661,738     -     158,298     -     -       平成30年度     -     -     -     665,371     292,853     476,081     77,802     -       令和 1     -     -     -     399,899     -     -     -     -       平成31年 1~ 3月     -     -     -     261,839     -     158,298     -     -       令和 1年 7~ 9     -     -     -     -     -     -     -  | 平成27年       | -                                       | 50,681 | 104,359 | -           | -       | _       | _       |        |
| 30 403,532 292,853 317,783 77,802 78,271 令和 1 661,738 - 158,298 平成30年度 665,371 292,853 476,081 77,802 - 令和 1 399,899   |             | 143,598                                 | 49,808 | 107,788 | _           | -       | _       | -       | _      |
| 令和 1     -     -     -     661,738     -     158,298     -     -       平成30年度<br>令和 1     -     -     -     665,371     292,853     476,081     77,802     -       令和 1     -     -     -     399,899     -     -     -     -     -       平成31年 1~ 3月<br>4~ 6<br>6<br>70 1年 7~ 9     -     -     -     -     158,298     -     -     -       -     -     -     -     191,223     -     -     -     -       -     -     -     -     -     -     -     -   |             | -                                       | -      | -       |             |         |         |         | _      |
| 平成30年度     -     -     -     665,371     292,853     476,081     77,802     -       令和 1     -     -     -     399,899     -     -     -     -     -       平成31年 1~ 3月     -     -     -     261,839     -     158,298     -     -       4~ 6     -     -     -     191,223     -     -     -     -       令和 1年 7~ 9     -     -     -     -     -     -     -   |             | -                                       | _      | -       |             | 292,853 |         | 77,802  | 78,271 |
| 令和 1     -     -     -     399,899     -     -     -     -       平成31年 1~ 3月<br>4~ 6<br>6和 1年 7~ 9     -     -     -     261,839<br>-     -     158,298<br>-     -     -       -     -     -     -     191,223<br>-     -     -     -     -  | 令和 1        | -                                       | -      | _       | 661,738     | _       | 158,298 | _       | -      |
| 平成31年 1~ 3月     -     -     261,839     -     158,298     -     -       4~ 6     -     -     191,223     -     -     -     -       令和 1年 7~ 9     -     -     -     -     -     -     -  | 平成30年度      | _                                       | _      | _       | 665,371     | 292,853 | 476,081 | 77,802  | _      |
| 4~6<br>令和 1年 7~9<br>- 191,223  | 令和 1        | -                                       | -      | -       | 399,899     | -       | -       | _       | -      |
| 令和 1年 7~ 9   | 平成31年 1~ 3月 | _                                       | _      | _       | 261,839     | _       | 158,298 | _       | _      |
|  | 4~ 6        | _                                       | _      | _       | 191,223     | _       | _       | _       | _      |
| 10~12 208,676  | 令和 1年 7~ 9  | -                                       | _      | _       |             | _       | -       | _       | _      |
|  |             | -                                       | _      | _       | 208,676     | _       | _       | _       | _      |
| 令和 2年 1~ 3月  | 令和 2年 1~ 3月 | -                                       | -      | -       | -           | -       | -       | _       | -      |
| 平成31年 1月 99,359  | 平成31年 1月    | -                                       | _      | _       | 99,359      | _       | _       | _       | _      |
| 2 162,480  | 2           | _                                       | _      | -       | 162,480     | -       | -       | _       | _      |
| 3 158,298  | 3           | _                                       | _      | -       | -           | -       | 158,298 | _       | _      |
| 4  | 4           | -                                       | _      | _       | _           | _       | _       | _       | _      |
| 令和 1年 5 82,906   | 令和 1年 5     | -                                       | _      | -       |             | _       | -       | _       | _      |
| 6 108,317  | 6           | -                                       | -      | -       | 108,317     | _       | -       | _       | _      |
| 7  | 7           | _                                       | _      | _       | _           | -       | _       | _       | _      |
| 8  |             | -                                       | _      | _       | _           | _       | _       | _       | _      |
| 9  |             | -                                       | _      | _       | _           | _       | _       | _       | _      |
| 10   |             | _                                       | _      | _       | - 04.014    | _       | _       | _       | _      |
| 11 94,814  |             | _                                       | _      | _       |             | _       | _       | _       | _      |
| 12     -     -     -     113,862     -     -     -     -     -       令和 2年 1月     -     -     -     -     -     -     -     -  |             | _                                       | _      | _       | 113,862     | _       | _       | _       | _      |
| <b>令和 2年 1月</b>  |             | _                                       | _      | _       | _           | _       | _       | _       | _      |
| 3  |             | _                                       | _      | _       | _           | _       | _       | _       | _      |

|                     |             |           |                   |                  |          | (単                          | É位:kl/Unit:kl) |                  |
|---------------------|-------------|-----------|-------------------|------------------|----------|-----------------------------|----------------|------------------|
|                     |             |           |                   |                  | カナタ゛     |                             |                |                  |
|                     |             |           |                   | 北米計              | Canada   | アメリカ合衆国計                    |                | Year,<br>Quarter |
| エム・ハント レット・<br>レシット | エスホ°・フ゛レント゛ | サハリン・ブレント | ヤマール・<br>コンテ`ンセート | North<br>America | コールト・レイク | United States<br>of America | WTIミット・ラント     | & Month          |
| M100R-Fo            | Espo-B      | Sakhal-B  | Yamal-C           |                  | Coldlake |                             | Wtim           |                  |
| 77,647              | 10,075,690  | 2,848,427 | -                 | 155,040          | -        | 155,040                     | -              | C.Y. 2015        |
| _                   | 4,645,271   | 2,631,735 | _                 | 516,713          | _        | 516,713                     | 215,519        | C.Y. 2016        |
| _                   | 5,266,176   | 2,291,613 | _                 | 1,813,492        | _        | 1,813,492                   | 631,839        | C.Y. 2017        |
| -                   | 3,105,191   | 1,569,607 | 48,641            | 3,016,747        | _        | 3,016,747                   | 1,767,392      | C.Y. 2018        |
| -                   | 2,854,377   | 1,682,965 | -                 | 3,739,047        | 47,092   | 3,691,955                   | 2,769,318      | C.Y. 2019        |
| _                   | 2,599,426   | 1,215,392 | 48,641            | 4,176,553        | _        | 4,176,553                   | 2,585,332      | F.Y. 2018        |
| -                   | 2,622,999   | 1,689,083 | _                 | 2,747,325        | 47,092   | 2,700,233                   | 2,126,686      | F.Y. 2019        |
| _                   | 590,279     | 340,477   | _                 | 1,362,979        | _        | 1,362,979                   | 942,842        | Q1 2019          |
| _                   | 831,600     | 303,672   | _                 | 867,950          | _        | 867,950                     | 676,727        | Q2               |
| _                   | 958,088     | 565,333   | _                 | 727,541          | _        | 727,541                     | 727,541        | Q3               |
| _                   | 474,410     | 473,483   | _                 | 780,577          | 47,092   | 733,485                     | 422,208        | Q4               |
| -                   | 358,901     | 346,595   | -                 | 371,257          | -        | 371,257                     | 300,210        | Q1 2020          |
| -                   | _           | 150,806   | -                 | 646,366          | _        | 646,366                     | 547,007        | Jan. 2019        |
| _                   | 118,152     | 73,892    | _                 | 399,860          | -        | 399,860                     | 237,380        | Feb.             |
| _                   | 472,127     | 115,779   | -                 | 316,753          | -        | 316,753                     | 158,455        | Mar.             |
| _                   | 353,830     | 121,683   | -                 | 157,795          | -        | 157,795                     | 157,795        | Apr.             |
| _                   | 242,024     | 115,866   | _                 | 324,776          | _        | 324,776                     | 241,870        | May              |
| _                   | 235,746     | 66,123    | -                 | 385,379          | _        | 385,379                     | 277,062        |                  |
| _                   | 123,845     | 338,187   | _                 | 543,312          | _        | 543,312                     | 543,312        |                  |
| _                   | 477,984     | 111,154   | _                 | 184,229          | _        | 184,229                     | 184,229        | Aug.             |
| _                   | 356,259     | 115,992   | _                 | _                | _        | -                           | _              | Sep.             |
| _                   | 118,143     | 121,571   | _                 | _                | _        | -                           | _              | Oct.             |
| -                   | 117,846     | 245,081   | _                 | 462,199          | 47,092   | 415,107                     | 217,692        |                  |
| _                   | 238,421     | 106,831   | _                 | 318,378          | _        | 318,378                     | 204,516        |                  |
| -                   | 117,915     | 69,372    | _                 | 156,442          | _        | 156,442                     |                | Jan. 2020        |
| _                   | 123,506     | 167,753   | _                 | 167,320          | -        | 167,320                     | 167,320        |                  |
| _                   | 117,480     | 109,470   | _                 | 47,495           | _        | 47,495                      | 47,495         | Mar.             |

|          |                                 |                  | 中南米計                            | メキシコ計     |              |           | コロンヒア計    |                    |
|----------|---------------------------------|------------------|---------------------------------|-----------|--------------|-----------|-----------|--------------------|
|          |                                 |                  | 中角木訂                            | メインコ計     |              |           | コロンに)計    | Year,              |
| ホワイト・クリフ | WTL(ウエスト・<br>テキサス・ライト)<br>クルート゛ | ユティカ・<br>コンテンセート | Central and<br>South<br>America | Mexico    | <i>1</i> 242 | 77        | Colombia  | Quarter<br>& Month |
| Wh-Cliff | Wtl                             | Utica-C          |                                 |           | Isthmus      | Maya      |           |                    |
| _        | _                               | -                | 6,282,634                       | 2,575,949 | 2,526,436    | 49,513    | 1,622,209 | C.Y. 2015          |
| _        | -                               | -                | 6,864,761                       | 5,163,606 | 4,477,379    | 686,227   | 548,710   | C.Y. 2016          |
| _        | _                               | _                | 5,005,894                       | 2,532,351 | 1,730,620    | 801,731   | 443,929   | C.Y. 2017          |
| 79,114   | _                               | _                | 3,792,241                       | 1,908,649 | 592,946      | 1,315,703 | 185,818   | C.Y. 2018          |
| _        | 102,601                         | _                | 2,678,816                       | 319,147   | -            | 319,147   | 158,877   | C.Y. 2019          |
| 79,114   | _                               | _                | 3,421,222                       | 1,470,603 | 276,118      | 1,194,485 | 265.015   | F.Y. 2018          |
| 13,114   | 102,601                         | 71,047           | 2,591,277                       | 400,249   | 270,110      | 400,249   |           | F.Y. 2019          |
|          | 102,001                         | 11,041           | 2,591,211                       | 400,249   |              | 400,249   |           | 1.1.2019           |
| _        | -                               | _                | 616,555                         | _         | _            | _         | 158,877   | Q1 2019            |
| _        | _                               | _                | 983,655                         | 319,147   | _            | 319,147   | _         | Q2                 |
| _        | _                               | _                | 738,601                         | _         | _            | _         | _         | Q3                 |
| _        | 102,601                         | _                | 340,005                         | _         | _            | _         | _         | Q4                 |
| -        | -                               | 71,047           | 529,016                         | 81,102    | -            | 81,102    | _         | Q1 2020            |
| _        | _                               | _                | 272,523                         | _         | _            | _         | 150 077   | Jan. 2019          |
|          |                                 |                  | 272,023                         |           |              |           |           | Jan. 2019<br>Feb.  |
| _        | _                               | _                | 116,981                         | _         | _            | _         |           | Mar.               |
| _        | _                               | _                | 351,740                         | 159,773   | _            | 159,773   |           | Apr.               |
| _        | _                               | _                | 399,983                         | 159,374   | _            | 159,374   |           | May                |
| _        | _                               | _                | 231,932                         | 100,011   | _            | 100,011   | _         | Jun.               |
| _        | _                               | _                | 375,074                         | _         | _            | _         | _         | Jul.               |
| _        | _                               | _                | 267,514                         | _         | _            | _         | _         | Aug.               |
| _        | _                               | _                | 96,013                          | _         | _            | _         | _         | Sep.               |
| _        | _                               | _                | 99,621                          | _         | _            | _         | _         | Oct.               |
| -        | 102,601                         | -                | -                               | _         | _            | _         | _         | Nov.               |
| -        | -                               | -                | 240,384                         | _         | -            | _         | -         | Dec.               |
| -        | -                               | 71,047           | 153,173                         | _         | -            | _         | -         | Jan. 2020          |
| -        | -                               | _                | 275,143                         | 81,102    | -            | 81,102    | -         | Feb.               |
|          |                                 |                  | 100,700                         |           |              |           |           | Mar.               |



|             | 中南米(つづき)   | )        |                     |           |         |           |           |                                 |
|-------------|------------|----------|---------------------|-----------|---------|-----------|-----------|---------------------------------|
| 年·期·月       | コロンビア(つづき  | )        | ベネス・エラ<br>Venezuela | エクアト・ル計   |         |           | アフリカ計     | アルシ <sup>*</sup> ェリア<br>Algeria |
|             | カスティラ・ブレント | サウス・ブレント | サンタ・ハーハラ            | Ecuador   | オリエンテ   | ナホ°       | Africa    | サハラ・ブレント゛                       |
|             | Castla-B   | South-B  | Sant-Bar            |           | Oriente | Napo      |           | Sahara-B                        |
| 平成27年       | 1,622,209  | _        | 469,102             | 1,615,374 | 62,710  | 1,552,664 | 2,250,413 | _                               |
| 28          | 548,710    | -        | 160,531             | 991,914   | _       | 991,914   | 317,115   | 161,036                         |
| 29          | 380,110    | 63,819   | 475,238             | 1,554,376 | _       | 1,554,376 | 795,611   | 26,917                          |
| 30          | 185,818    | _        | _                   | 1,697,774 | _       | 1,697,774 | 619,926   | 202,159                         |
| 令和 1        | 158,877    | _        | _                   | 2,200,792 | 119,843 | 2,080,949 | 742,099   | 498,520                         |
| 平成30年度      | 265,915    | _        | _                   | 1,684,704 | _       | 1,684,704 | 757,250   | 358,340                         |
| 令和 1        |            | -        | -                   | 2,191,028 | 119,843 | 2,071,185 | 798,640   | 503,445                         |
| 平成31年 1~ 3月 | 158,877    | _        | _                   | 457,678   | _       | 457,678   | 156,181   | 156,181                         |
| 4~ 6        | -          | _        | _                   | 664,508   | 59,792  | 604,716   | 139,044   | 80,314                          |
| 令和 1年 7~ 9  | -          | _        | _                   | 738,601   | 60,051  | 678,550   | 91,612    | 49,626                          |
| 10~12       | _          | _        | _                   | 340,005   | ´ –     | 340,005   | 355,262   | 212,399                         |
| 令和 2年 1~ 3月 | -          | -        | _                   | 447,914   | -       | 447,914   | 212,722   | 161,106                         |
| 平成31年 1月    | 158,877    | _        | _                   | 113,646   | _       | 113,646   | _         | _                               |
| 2           | -          | _        | _                   | 227,051   | _       | 227,051   | 50,185    | 50,185                          |
| 3           | _          | _        | _                   | 116,981   | _       | 116,981   | 105,996   | 105,996                         |
| 4           | _          | _        | _                   | 191,967   | _       | 191,967   |           |                                 |
| 令和 1年 5     | -          | _        | _                   | 240,609   | 59,792  | 180,817   | 108,459   | 49,729                          |
| 6           | _          | _        | _                   | 231,932   | _       | 231,932   | 30,585    | 30,585                          |
| 7           | -          | _        | _                   | 375,074   | 60,051  | 315,023   | 49,626    | 49,626                          |
| 8           | -          | _        | _                   | 267,514   | _       | 267,514   | 41,986    | _                               |
| 9           | -          | _        | _                   | 96,013    | _       | 96,013    | _         | _                               |
| 10          | -          | _        | _                   | 99,621    | _       | 99,621    | 196,125   | 112,686                         |
| 11          | _          | _        | _                   | _         | _       | _         | 159,137   | 99,713                          |
| 12          | -          | _        | _                   | 240,384   | _       | 240,384   | _         | _                               |
| 令和 2年 1月    | -          | _        | _                   | 153,173   | _       | 153,173   | _         | _                               |
| 2           | -          | _        | _                   | 194,041   | _       | 194,041   | 212,722   | 161,106                         |
| 3           | -          |          | _                   | 100,700   |         | 100,700   |           | _                               |

| _             |
|---------------|
| $\overline{}$ |
|               |

| -           | アフリカ(つづき)    |         |                                  |          |         |         |          |           |
|-------------|--------------|---------|----------------------------------|----------|---------|---------|----------|-----------|
| 年·期·月       | チャト゛<br>Chad | ガボン計    |                                  |          | アンゴラ計   |         |          |           |
|             | ドバ・ブレンド      | Gabon   | ラビ・エキスポ <sup>°</sup> ート・<br>ブレント | オグエンジョ   | Angola  | ネンハ゛    | シラソル     | ホンコ・・ブレント |
|             | Doba-B       |         | Rabi-Bld                         | Oguendjo |         | Nemba   | Girassol | Hungo-B   |
| 平成27年       | 656,273      | 630,510 | 630,510                          | _        | 594,578 | 293,287 | -        | 157,739   |
| 28          | 108,759      | -       | -                                | -        | -       | _       | -        | _         |
| 29          | -            | _       | _                                | -        | 611,076 | 301,364 | 158,691  | -         |
| 30          | -            | _       | _                                | _        | 387,291 | _       | -        | _         |
| 令和 1        | _            | 41,986  | -                                | 41,986   | 142,863 | -       | -        | -         |
| 平成30年度      | _            | _       | _                                | _        | 387,291 | _       | _        | _         |
| 令和 1        | _            | 41,986  | -                                | 41,986   | 142,863 | -       | -        | -         |
| 平成31年 1~ 3月 | _            | _       | _                                | _        | _       | _       | _        | _         |
| 4∼ 6        | _            | _       | _                                | _        | _       | _       | _        | _         |
| 令和 1年 7~ 9  | -            | 41,986  | _                                | 41,986   | _       | _       | _        | _         |
| 10~12       | -            | _       | _                                | _        | 142,863 | _       | _        | _         |
| 令和 2年 1~ 3月 | _            | -       | -                                | _        | -       | -       | -        | -         |
| 平成31年 1月    | _            | _       | _                                | _        | _       | _       | _        | _         |
| 2           | -            | _       | _                                | _        | _       | _       | _        | _         |
| 3           | -            | _       | _                                | _        | _       | _       | _        | _         |
| 4           | -            | _       | _                                | _        | _       | _       | _        | _         |
| 令和 1年 5     | -            | _       | _                                | -        | -       | _       | -        | _         |
| 6           | -            | _       | _                                | _        | _       | _       | _        | _         |
| 7           | -            | _       | _                                | _        | -       | _       | -        | _         |
| 8           | -            | 41,986  | -                                | 41,986   | _       | _       | _        | _         |
| 9           | -            | -       | -                                | _        | -       | _       | _        | _         |
| 10          | -            | _       | _                                | _        | 83,439  | _       | _        | _         |
| 11          | -            | _       | _                                | -        | 59,424  | _       | -        | _         |
| 12          | -            | _       | _                                | _        | -       | _       | _        | _         |
| 令和 2年 1月    | -            | _       | _                                | _        | _       | _       | _        | _         |
| 2           | -            | _       | _                                | _        | _       | _       | _        | _         |
| 3           | -            | -       | -                                | _        | _       | -       | _        | -         |

|        |        |          |         |         |         | (早                         | <u>1√.:ki/∪nit:ki/</u> |                    |
|--------|--------|----------|---------|---------|---------|----------------------------|------------------------|--------------------|
| リビア計   |        |          | スーダン計   |         |         | カ <sup>*</sup> ーナ<br>Ghana | カメルーン<br>Cameroon      | Year,              |
| Libya  | アムナ    | ブ・アティフル  | Sudan   | ナイル     | ダル・ブレンド | テン・ブレント                    | エホ・メ                   | Quarter<br>& Month |
|        | Amna   | Bu-Attfl |         | Nile    | Dar-B   | Ten-B                      | Ebome                  |                    |
|        | -      | -        | 369,052 | 231,837 | 137,215 | -                          | -                      | C.Y. 2015          |
| -      | _      | -        | 47,320  | _       | 47,320  | _                          | -                      | C.Y. 2016          |
| -      | _      | -        | -       | _       | _       | 157,618                    | -                      | C.Y. 2017          |
| -      | -      | _        | _       | _       | _       | -                          | -                      | C.Y. 2018          |
| _      | -      | _        | -       | -       | -       | -                          | 58,730                 | C.Y. 2019          |
| _      | _      | _        | _       | _       | _       | _                          | _                      | F.Y. 2018          |
| 51,616 | 26,414 | 25,202   | -       | -       | -       | -                          |                        | F.Y. 2019          |
| _      | _      | _        | _       | _       | _       | _                          | _                      | Q1 2019            |
| _      | _      | _        | _       | _       | _       | _                          | 58,730                 |                    |
| _      | _      | _        | _       | _       | _       | _                          |                        | Q3                 |
| _      | _      | _        | _       | _       | _       | _                          | -                      | Q4                 |
| 51,616 | 26,414 | 25,202   | -       | -       | -       | -                          | -                      | Q1 2020            |
| _      | _      | _        | _       | _       | _       | _                          | _                      | Jan. 2019          |
| _      | _      | _        | _       | _       | _       | _                          |                        | Feb.               |
| _      | _      | _        | _       | _       | _       | _                          | _                      | Mar.               |
| _      | _      | _        | _       | _       | _       | _                          | _                      | Apr.               |
| _      | _      | _        | _       | _       | _       | _                          | 58,730                 |                    |
| _      | _      | _        | _       | _       | _       | _                          | _                      | Jun.               |
| _      | _      | _        | _       | _       | _       | _                          | _                      | Jul.               |
| -      | _      | -        | _       | _       | _       | _                          | -                      | Aug.               |
| -      | _      | -        | _       | _       | _       | _                          | -                      | Sep.               |
| -      | _      | -        | _       | _       | _       | _                          | -                      | Oct.               |
| _      | _      | _        | _       | _       | _       | -                          | -                      | Nov.               |
| _      | _      | -        | _       | _       | _       | -                          |                        | Dec.               |
| _      | _      | _        | _       | _       | _       | -                          |                        | Jan. 2020          |
| 51,616 | 26,414 | 25,202   | _       | _       | _       | -                          |                        | Feb.               |
| _      | _      | _        | _       | _       | _       | -                          | _                      | Mar.               |

|                    |           | _         |                               |                     |          |         |            |          |
|--------------------|-----------|-----------|-------------------------------|---------------------|----------|---------|------------|----------|
| Year,              | オーストラリア計  | 大洋州計      | モサ'ンヒ'ーク<br>Mozambique        | タンサ゛ニア<br>Tanzania  |          |         |            |          |
| Quarter<br>& Month | Australia | Oceania   | テマネ・<br>コンテ <sup>*</sup> ンセート | ソンコ・ソンコ・<br>コンデンセート | オロムヘ゛ント゛ | クロブ     | サツルノ・ブレント゛ | キサンジェ    |
|                    |           |           | Temane-C                      | Songo-C             | Olombend | Clov    | Satrno-B   | Kissanje |
| C.Y. 2015          | 1,265,360 | 1,782,862 | -                             | _                   | -        | _       | 143,552    | _        |
| C.Y. 2016          | 582,962   | 582,962   | _                             | _                   | _        | _       | _          | _        |
| C.Y. 2017          | 410,946   | 440,884   | _                             | -                   | _        | -       | _          | 151,021  |
| C.Y. 2018          | 579,012   | 608,085   | 18,857                        | 11,619              | 77,162   | 310,129 | _          | _        |
| C.Y. 2019          | 416,430   | 450,273   | _                             | -                   | 142,863  | -       | _          | -        |
| F.Y. 2018          | 472,545   | 501,485   | _                             | 11,619              | 77,162   | 310,129 | _          | _        |
| F.Y. 2019          |           | 417,014   | -                             | _                   | 142,863  | _       | -          | -        |
| Q1 2019            | 68.417    | 82,377    | _                             | _                   | _        | _       | _          | _        |
|                    | 115,145   | 115,145   | _                             | _                   | _        | _       | _          | _        |
|                    | 158,669   | 158,669   | _                             | _                   | _        | _       | _          | _        |
|                    | 74,199    | 94,082    | _                             | _                   | 142,863  | _       | _          | _        |
| Q1 2020            | ,         | 49,118    | -                             | -                   | -        | -       | -          | -        |
| Jan. 2019          | 30 911    | 30,911    | _                             | _                   | _        | _       | _          | _        |
| Feb.               | ,         | 13,960    | _                             | _                   | _        | _       | _          | _        |
|                    | 37,506    | 37,506    | _                             | _                   | _        | _       | _          | _        |
|                    | 27,935    | 27,935    | _                             | _                   | _        | _       | _          | _        |
|                    | 68,250    | 68,250    | _                             | _                   | _        | _       | _          | _        |
|                    | 18,960    | 18,960    | _                             | _                   | _        | _       | _          | _        |
|                    | 35,181    | 35,181    | _                             | _                   | _        | _       | _          | _        |
| *                  | 102,906   | 102,906   | _                             | _                   | _        | _       | _          | _        |
|                    | 20,582    | 20,582    | _                             | _                   | _        | _       | _          | _        |
|                    | 34,925    | 34,925    | _                             | _                   | 83,439   | _       | _          | _        |
|                    | 22,618    | 22,618    | _                             | _                   | 59,424   | _       | _          | _        |
| Dec.               | 16,656    | 36,539    | _                             | _                   | _        | _       | _          | _        |
| Jan. 2020          | 16,133    | 16,133    | _                             | _                   | _        | _       | _          | _        |
|                    | 15,216    | 15,216    | -                             | _                   | _        | -       | _          | _        |
| Mar.               | 17,769    | 17,769    | _                             | _                   | _        | _       | _          | _        |

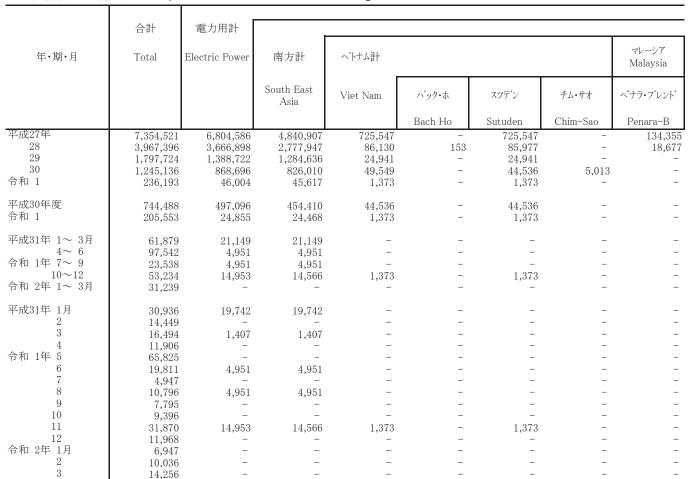
 $\rightarrow$ 

|             | 大洋州(つづき    | )           |                          |         |         |        |         |   |
|-------------|------------|-------------|--------------------------|---------|---------|--------|---------|---|
| 年•期•月       | オーストラリア(つづ | <b>i</b> き) |                          |         |         |        |         |   |
|             | オーストラリア粗油  | ジップ゚スランド    | ノースウエスト・<br>シェルフ・コンデンセート | ワンドゥー   | コサック    | スタク゛   | バラナス    | ハ <sup>*</sup> ユ・ウンタ <sup>*</sup> ン・<br>コンテ <sup>*</sup> ンセート |
|             | Soyu       | Gipsland    | N•W•S-C                  | Wandoo  | Cossack | Stag   | Varanus | Bayu-U-C  |
| 平成27年       | -          | 91,528      |                          | 294,246 | 207,476 | 26,689 | -       | -   |
| 28          | 67,720     | _           | _                        | 264,269 | _       | _      | 32,940  | _   |
| 29          | -          | -           | 48,236                   | 256,598 | -       | _      | -       | _   |
| 30          | -          | -           | 94,981                   | 283,716 | _       | 15,872 | _       | 49,334  |
| 令和 1        | -          | _           | _                        | 259,512 | _       | -      | -       | _   |
| 平成30年度      | _          | _           | 94,981                   | 285,544 | _       | 15,872 | _       | 49,334  |
| 令和 1        | _          | _           | -                        | 240,213 | _       | -      | _       | -   |
| 1. 1        |            |             |                          |         |         |        |         |   |
| 平成31年 1~ 3月 | -          | _           | _                        | 68,417  | _       | _      | _       | _   |
| $4\sim 6$   | -          | _           | _                        | 61,133  | _       | -      | -       | _   |
| 令和 1年 7~ 9  | -          | _           | _                        | 55,763  | _       | _      | _       | _   |
| 10~12       | -          | _           | -                        | 74,199  | _       | -      | _       | -   |
| 令和 2年 1~ 3月 | -          | _           | -                        | 49,118  | _       | _      | _       | -   |
| 平成31年 1月    | _          | _           | _                        | 30,911  | _       | _      | _       | _   |
| 2           | _          | _           | _                        | -       | _       | _      | _       | _   |
| 3           | -          | _           | _                        | 37,506  | _       | _      | _       | _   |
| 4           | -          | _           | _                        | 27,935  | _       | _      | _       | _   |
| 令和 1年 5     | -          | _           | _                        | 14,238  | _       | _      | _       | _   |
| 6           | -          | _           | _                        | 18,960  | _       | _      | _       | _   |
| 7           | -          | _           | _                        | 35,181  | _       | _      | _       | _   |
| 8           | -          | _           | _                        | _       | _       | -      | -       | _   |
| 9           | -          | -           | _                        | 20,582  | _       | _      | _       | -   |
| 10          | -          | _           | -                        | 34,925  | -       | _      | -       | _   |
| 11          | -          | _           | _                        | 22,618  | _       | _      | _       | _   |
| 12          | -          | _           | -                        | 16,656  | _       | _      | _       | _   |
| 令和 2年 1月    | -          | _           | -                        | 16,133  | _       | _      | _       | _   |
| 2           | -          | _           | _                        | 15,216  | _       | _      | _       | _   |
| 3           | -          | _           | _                        | 17,769  | _       | _      | _       | _   |

|             | 大洋州(つづき                | )         | 1         |
|-------------|------------------------|-----------|-----------|
|             |                        |           |           |
| 年・期・月       | パプアニューキ゛ニア             | (つづき)     | Year,     |
|             | ^°7°7•                 |           | Quarter   |
|             | ストレート・ラン・<br>フューエル・オイル | クツフ・・ブレント | & Month   |
|             | Papua-Fo               | Kutubu-B  |           |
| 平成27年       | -                      | 517,502   | C.Y. 2015 |
| 28          | -                      | _         | C.Y. 2016 |
| 29          | 29,938                 | _         | C.Y. 2017 |
| 30          | 29,073                 | -         | C.Y. 2018 |
| 令和 1        | 33,843                 | _         | C.Y. 2019 |
| 平成30年度      | 28,940                 | _         | F.Y. 2018 |
| 令和 1        | 19,883                 | -         | F.Y. 2019 |
| 平成31年 1~ 3月 | 13,960                 | -         | Q1 2019   |
| 4∼ 6        | -                      | -         | Q2        |
| 令和 1年 7~ 9  | -                      | -         | Q3        |
| 10~12       | 19,883                 | -         | Q4        |
| 令和 2年 1~ 3月 | -                      | _         | Q1 2020   |
| 平成31年 1月    | _                      | _         | Jan. 2019 |
| 2           | 13,960                 | -         | Feb.      |
| 3           | -                      | -         | Mar.      |
| 4           | -                      | -         | Apr.      |
| 令和 1年 5     | -                      | _         | May       |
| 6           | -                      | _         | Jun.      |
| 7           | -                      | _         | Jul.      |
| 8           | -                      | _         | Aug.      |
| 9           | -                      | _         | Sep.      |
| 10          | -                      | _         | Oct.      |
| 11          | _                      | _         | Nov.      |
| 12          | 19,883                 | _         | Dec.      |
| 令和 2年 1月    | _                      | _         | Jan. 2020 |
| 2           | _                      | _         | Feb.      |
| 3           | -                      |           | Mar.      |

| _ |                 |                    |              |                    |             |                       | (隼                           | 位:kl/Unit:kl)       |                        |
|---|-----------------|--------------------|--------------|--------------------|-------------|-----------------------|------------------------------|---------------------|------------------------|
| - |                 |                    |              |                    |             |                       |                              | パプアニューキ*ニア<br>計     | Year,                  |
|   | ムティニア・<br>エクセター | エンフィールト゛           | ピルニース゛       | プルート・<br>コンテ`ンセート  | ハ゛ルナウ゛ェス    | ウィートストーン・<br>コンテ'ンセート | イクシス・<br>フィールト・・<br>コンテ・ンセート | Papua New<br>Guinea | Quarter<br>& Month     |
| 1 | Muti-Exe        | Enfield            | Pyrenees     | Pluto-C            | Balnaves    | Whtstn-C              | Ichthy-C                     |                     |                        |
| - | 53,119<br>-     | 106,976<br>106,360 | 178,922<br>- | 258,171<br>111,673 | 48,233<br>- | -<br>-                | _<br>_                       |                     | C.Y. 2015<br>C.Y. 2016 |
|   | -               | 53,007<br>26,814   | -            | 53,105<br>108,295  | -<br>-      | -                     | -                            |                     | C.Y. 2017<br>C.Y. 2018 |
|   | -               | -                  | _            | -                  | -           | 54,012                | 102,906                      | 33,843              | C.Y. 2019              |
|   | -               | 26,814             |              | _                  | _           | 54,012                | 102,906                      |                     | F.Y. 2018<br>F.Y. 2019 |
|   | -               | -                  | _            | _                  | _<br>_      | -<br>54,012           | -<br>-                       | 13,960              | Q1 2019<br>Q2          |
|   | -               | _                  | -            | -                  | -           | -                     | 102,906                      | -                   | Q3                     |
|   | -               | -                  | -            | -                  | -           | -                     | -                            | 19,883<br>-         | Q4<br>Q1 2020          |
|   | -               | -                  | _            | -                  | _           | _                     | _                            | -<br>13,960         | Jan. 2019<br>Feb       |
|   | _               | -                  | _            | _                  | -           | _                     | -                            | _                   | Mar.                   |
|   | -               | -                  | -            | -                  | -           | 54,012                | -                            | -                   | Apr.<br>May            |
|   | -               | -                  | -            | -                  | _           | -                     | -                            | _                   | Jun.<br>Jul.           |
|   | -<br>-          | -<br>-             | -            |                    | -<br>-      |                       | 102,906                      |                     | Aug.<br>Sep.           |
|   | _               | -                  | -            | -                  |             | -                     |                              |                     | Oct.<br>Nov.           |
|   | _               | -                  | -            | -                  | -           | -                     | -                            | 19,883              | Dec.                   |
|   | -               | -                  | -            | -                  | -           | -                     | -                            |                     | Jan. 2020<br>Feb.      |
| _ | _               | _                  | _            | _                  | _           | _                     | _                            | _                   | Mar.                   |

#### (3)非精製用出荷内訳 / Shipment of Crude Oil for Non-Refining



|   | 電力用(つづき)                                   |                                   |                                   |                                  |                                   |  |                                 |   |
|---|--|-----------------------------------|-----------------------------------|----------------------------------|-----------------------------------|--|---------------------------------|---|
|   |  |                                   |                                   |                                  |                                   |  |                                 |   |
| 年・期・月   | アフリカ計                                      | スーダン計                             |                                   |                                  | チャト゛<br>Chad                      | ガボン計                                     |                                 |   |
|   | Africa                                     | Sudan                             | ナイル                               | ダル・ブレンド                          | ドハ゛・ブレント゛                         | Gabon                                    | ラビ・ライト                          | ラビ・エキスポ <sup>°</sup> ート・<br>フ <sup>*</sup> レント <sup>*</sup> |
|   |  |                                   | Nile                              | Dar-B                            | Doba-B                            |  | Rabi-L                          | Rabi-Bld  |
| 平成27年<br>28<br>29<br>30<br>令和 1   | 1,828,961<br>707,628<br>51,079<br>-<br>339 | 302,707<br>175,391<br>-<br>-<br>- | 181,219<br>113,267<br>-<br>-<br>- | 121,488<br>62,124<br>-<br>-<br>- | 561,305<br>217,023<br>-<br>-<br>- | 964,949<br>315,214<br>51,079<br>-<br>339 | 74,889<br>56,005<br>-<br>-<br>1 | 890,060<br>259,209<br>51,079<br>-<br>338                    |
| 平成30年度<br>令和 1  | -<br>339                                   | -<br>-                            | -<br>-                            | -<br>-                           | -<br>-                            | -<br>339                                 | -<br>1                          | -<br>338  |
| 平成31年 $1\sim 3月$<br>$4\sim 6$<br>令和 1年 $7\sim 9$<br>$10\sim 12$<br>令和 2年 $1\sim 3月$ | -<br>-<br>-<br>339<br>-                    | -<br>-<br>-<br>-                  | -<br>-<br>-<br>-                  | -<br>-<br>-<br>-                 | -<br>-<br>-<br>-                  | -<br>-<br>339<br>-                       | -<br>-<br>-<br>1                | -<br>-<br>-<br>338<br>-                                     |
| 平成31年 1月<br>2<br>3<br>4<br>令和 1年 5<br>6<br>7<br>8<br>9                              | -  | -<br>-<br>-<br>-<br>-<br>-        | -<br>-<br>-<br>-<br>-<br>-        | -<br>-<br>-<br>-<br>-<br>-       | -<br>-<br>-<br>-<br>-<br>-        | -<br>-<br>-<br>-<br>-<br>-               | -<br>-<br>-<br>-<br>-<br>-      | -   |
| 10<br>11<br>12<br>令和 2年 1月  | -<br>339<br>-<br>-                         | -<br>-<br>-                       | -<br>-<br>-                       | -<br>-<br>-                      | -<br>-<br>-<br>-                  | -<br>339<br>-<br>-                       | -<br>1<br>-<br>-                | 338<br>-<br>-   |
| 2<br>3  |  |                                   |                                   | =                                | =<br>=                            | =<br>=                                   |                                 |   |

|                    | <b>丝位:</b> kl/Unit:kl)                | (単          |                      |                  |                      |              |              |           |
|--------------------|---------------------------------------|-------------|----------------------|------------------|----------------------|--------------|--------------|-----------|
| Year,              | アラフ <sup>*</sup> 首長国連邦<br>United Arab | 中東計         |                      |                  |                      |              |              | イント・ネシア計  |
| Quarter<br>& Month | Emirates<br>ウムシャイフ<br>U-Shaif         | Middle East | カシ'・セモカ'<br>Kajisemo | ウイト゛リー<br>Widuri | スマトラ・ライト<br>Sumatr-L | ジュリー<br>Duri | シンタ<br>Cinta | Indonesia |
| C.Y. 2015          | - Shan                                | _           | 320,024              | 44,834           | 1,837,834            | 1,756,364    | 21,949       | 3,981,005 |
| C.Y. 2016          | -                                     | _           | 138,960              | 91,955           | 1,072,300            | 1,259,390    | 110,535      | 2,673,140 |
| C.Y. 2017          | -                                     | _           | 6,532                | 30,194           | 765,433              | 442,794      | 14,742       | 1,259,695 |
| C.Y. 2018          | _                                     | _           | _                    | 131              | 447,775              | 328,415      | 140          | 776,461   |
| C.Y. 2019          | 48                                    | 48          | _                    | _                | 39,242               | 5,002        | -            | 44,244    |
| F.Y. 2018          | _                                     | _           | _                    | _                | 227,126              | 182,658      | 90           | 409,874   |
| F.Y. 2019          |                                       | 48          | -                    | -                | 18,093               | 5,002        | -            | 23,095    |
| Q1 2019            | -                                     | _           | _                    | _                | 21,149               | -            | _            | 21,149    |
| Q2                 | _                                     | _           | _                    | _                | 4,951                | _            | _            | 4,951     |
| Q3                 | _                                     | _           | _                    | _                | 4,951                | _            | _            | 4,951     |
| Q4                 | 48                                    | 48          | _                    | _                | 8,191                | 5,002        | _            | 13,193    |
| Q1 2020            | _                                     | _           | _                    | _                | _                    | _            | -            | _         |
| Jan. 2010          | -                                     | _           | -                    | _                | 19,742               | _            | -            | 19,742    |
| 1 00.              | -                                     | _           | _                    | _                | _                    | _            | _            | _         |
| Mar.               | _                                     | _           | _                    | _                | 1,407                | -            | _            | 1,407     |
| Apr.               | _                                     |             | _                    | -                | _                    | _            | -            | _         |
| May                | _                                     | _           | _                    | _                | -                    | _            | _            | -         |
| Jun.               | _                                     | _           | _                    | _                | 4,951                | _            | _            | 4,951     |
| Jul.               | _                                     | _           | _                    | _                | 4,951                | _            | _            | 4,951     |
| Aug.<br>Sep.       | _                                     | _           | _                    | _                | 4,951                | _            | _            | 4,951     |
| Oct.               |                                       | _           | _                    | _                |                      | _            | _            | _         |
| Nov.               |                                       | 48          |                      | _                | 8,191                | 5,002        | _            | 13,193    |
| Dec.               | -                                     | -           | _                    | _                | 0,131                | 5,002        | _            | 10,130    |
| Jan. 2020          | _                                     | _           | _                    | _                | _                    | _            | _            | _         |
| Feb.               | _                                     | _           | _                    | _                | _                    | _            | _            | _         |
| Mar.               |                                       | _           | _                    | _                | _                    | _            | _            | _         |

|  |  |                                 |                       |  |                    |                                       |                                    | 1   |
|--|--|---------------------------------|-----------------------|--|--------------------|---------------------------------------|------------------------------------|---|
|  |  |                                 |                       |  | 石油化学用計             |                                       |                                    |   |
| 大洋州計                                   | オーストラリア計                               |                                 |                       |  | Petro<br>Chemical  | 中東計                                   | イラン<br>Iran                        | Year,<br>Quarter  |
| Oceania                                | Australia                              | ワント・ゥー                          | スタク゛                  | エンフィールト                                |                    | Middle East                           | サウス・ハ°ース・<br>コンテ <sup>*</sup> ンセート | & Month   |
|  |  | Wandoo                          | Stag                  | Enfield                                |                    |                                       | S-Pars-C                           |   |
| 134,718<br>181,323<br>53,007<br>42,686 | 134,718<br>181,323<br>53,007<br>42,686 | 27,742<br>25,657<br>-<br>-<br>- | 49,306<br>-<br>15,872 | 106,976<br>106,360<br>53,007<br>26,814 | 118,519<br>252,575 | 93,912<br>73,433<br>151,234<br>-<br>- | 36,949<br>-<br>-<br>-              | C.Y. 2015<br>C.Y. 2016<br>C.Y. 2017<br>C.Y. 2018<br>C.Y. 2019 |
| 42,686                                 | 42,686                                 | -                               | 15,872<br>-           | 26 <b>,</b> 814<br>-                   | 94,981<br>54,012   |                                       | -<br>-                             | F.Y. 2018<br>F.Y. 2019  |
| -<br>-                                 | _<br>_                                 |                                 | -<br>-                | -                                      | 54,012             | -<br>-                                | -                                  | Q1 2019<br>Q2   |
| -<br>-<br>-                            | -<br>-<br>-                            | -<br>-                          | -<br>-<br>-           | -<br>-<br>-                            | -<br>-<br>-        | -<br>-<br>-                           | -<br>-<br>-                        | Q3<br>Q4<br>Q1 2020   |
| -                                      | -<br>-                                 | -                               | -<br>-                | -                                      | -<br>-             |                                       | _                                  | Jan. 2019<br>Feb.   |
| -<br>-<br>-                            | _<br>_<br>_                            | -<br>-<br>-                     | -<br>-<br>-           | -<br>-<br>-                            | 54,012             | -<br>-<br>-                           | -<br>-<br>-                        | Mar.<br>Apr.<br>May   |
| -<br>-                                 | _<br>_<br>_                            | -<br>-                          | _<br>_<br>_           | -<br>-                                 | -<br>-<br>-        | -<br>-                                | _<br>_<br>_                        | Jun.<br>Jul.<br>Aug.  |
|  | -                                      |                                 | _                     |  | -                  | -<br>-                                |                                    | Sep.<br>Oct.  |
| -<br>-                                 | -                                      | -                               | _<br>_                | -                                      | -<br>-             | _<br>_                                | -<br>-                             | Nov.<br>Dec.  |
|  | -<br>-<br>-                            | -<br>-<br>-                     | -<br>-<br>-           | -<br>-<br>-                            | _<br>_<br>_        | -<br>-<br>-                           | -<br>-<br>-                        | Jan. 2020<br>Feb.<br>Mar.                                     |



|   |                                       |                   |                                  |                                     |   |                  |                               | $\rightarrow$                                     |
|---|---------------------------------------|-------------------|----------------------------------|-------------------------------------|---|------------------|-------------------------------|---|
|   | 石油化学用(つ<br>中東(つづき)                    | づき)               |                                  |                                     | <u> </u>                                      |                  |                               |   |
| 年·期·月   | カタール計                                 |                   |                                  |                                     | アラブ 首長国連邦<br>United Arab<br>Emirates          | アフリカ計            | モサ・ンヒ・ーク<br>Mozambique        | 大洋州計  |
|   | Qatar                                 | カタール・デュハン・コンデンセート | ローサルファー・コンテ゛ンセート                 | デ'オト'ライス'ト'・<br>フィールト'・<br>コンテ'ンセート | シャルシ <sup>*</sup> ャ・<br>コンテ <sup>*</sup> ンセート | Africa           | テマネ・<br>コンデ <sup>*</sup> ンセート | Oceania   |
|   |                                       | Qatard-C          | Lowsul-C                         | Deod-F-C                            | Sharja-C                                      |                  | Temane-C                      |   |
| 平成27年<br>28<br>29<br>30<br>令和 1                           | 93,912<br>36,484<br>113,505<br>-<br>- |                   | 64,056<br>-<br>113,505<br>-<br>- | 36,484<br>-<br>-<br>-               | -<br>37,729<br>-<br>-                         | 18,857           | -<br>-<br>-<br>18,857<br>-    | 207,313<br>45,086<br>101,343<br>203,276<br>54,012 |
| 平成30年度<br>令和 1  |                                       | -<br>-            | _<br>_                           | -<br>-                              | -<br>-  | -<br>-           | _<br>_                        | 94,981<br>54,012                                  |
| 平成31年 1~ 3月<br>4~ 6<br>令和 1年 7~ 9<br>10~12<br>令和 2年 1~ 3月 | -<br>-<br>-<br>-                      | -<br>-<br>-<br>-  | -<br>-<br>-<br>-                 | -<br>-<br>-<br>-                    | -<br>-<br>-<br>-                              | -<br>-<br>-<br>- | -<br>-<br>-<br>-              | 54,01;<br>-<br>-<br>-                             |
| 平成31年 1月<br>2<br>3<br>4<br>令和 1年 5                        | -<br>-<br>-<br>-                      | -<br>-<br>-<br>-  | -<br>-<br>-<br>-                 | -<br>-<br>-<br>-                    | -<br>-<br>-<br>-                              | -<br>-<br>-<br>- | -<br>-<br>-<br>-              | -<br>-<br>-                                       |
| 6<br>7<br>8<br>9  | -<br>-<br>-<br>-                      | -<br>-<br>-<br>-  | -<br>-<br>-<br>-                 | -<br>-<br>-<br>-                    | -<br>-<br>-<br>-                              | -<br>-<br>-<br>- | -<br>-<br>-<br>-              | 54,012<br>-<br>-<br>-<br>-                        |
| 10<br>11<br>12<br>令和 2年 1月                                | -<br>-<br>-<br>-                      | -<br>-<br>-<br>-  | -<br>-<br>-<br>-                 | -<br>-<br>-                         | -<br>-<br>-<br>-                              | -<br>-<br>-      | -<br>-<br>-<br>-              | -<br>-<br>-                                       |
| 2<br>3  |                                       |                   | _<br>                            | _<br>                               | <u> </u>                                      | _<br>            | _<br>_                        |   |

|   | その他用(つづ                                     | <i>‡\</i>                                 |                                 |                                |                                |                         |                            | $\longrightarrow$         |
|---|---|---|---------------------------------|--------------------------------|--------------------------------|-------------------------|----------------------------|---------------------------|
|   | 中東(つづき)                                     | <u> </u>                                  |                                 |                                |                                |                         |                            |                           |
| 年・期・月   | サウジアラビア計                                    |   |                                 |                                | カタール<br>Qatar                  | プラブ 首長国連邦計              |                            |                           |
|   | Saudi Arabia                                | アラビアン・ライト                                 | アラヒ アン・<br>ミテ ィアム               | アラビアン・<br>エキストラ・ライト            | アル・シャヒーン                       | United Arab<br>Emirates | マーバン                       | ダス                        |
|   |   | Arab-L                                    | Arab-M                          | Arab-E-L                       | A-Shahen                       |                         | Murban                     | Das                       |
| 平成27年<br>28<br>29<br>30<br>令和 1   | 50,398<br>31,232<br>8,244<br>5,202<br>5,037 | 8,522<br>7,900<br>8,244<br>5,202<br>5,037 | 36,161<br>23,332<br>-<br>-<br>- | 5,715<br>-<br>-<br>-<br>-<br>- | 17,316<br>1,940<br>-<br>-<br>- |                         | 15,631<br>-<br>-<br>-<br>- | 4,350<br>-<br>-<br>-<br>- |
| 平成30年度<br>令和 1  | 5,121<br>5,099                              | 5,121<br>5,099                            | -<br>-                          | -                              | -<br>-                         | -                       | -                          | -<br>-                    |
| 平成31年 $1\sim 3$ 月<br>$4\sim 6$<br>令和 1年 $7\sim 9$<br>$10\sim 12$<br>令和 2年 $1\sim 3$ 月 | 1,338<br>-<br>1,399<br>2,300<br>1,400       | 1,338<br>-<br>1,399<br>2,300<br>1,400     | -<br>-<br>-<br>-                | -<br>-<br>-<br>-               | -<br>-<br>-<br>-               | -<br>-<br>-<br>-        | -<br>-<br>-<br>-           | -<br>-<br>-<br>-          |
| 平成31年 1月<br>2<br>3<br>4<br>令和 1年 5<br>6<br>7<br>8                                     | 1,338<br>-<br>-<br>-<br>-<br>1,399          | 1,338<br>-<br>-<br>-<br>-<br>1,399        | -<br>-<br>-<br>-<br>-           | -<br>-<br>-<br>-<br>-          | -<br>-<br>-<br>-<br>-<br>-     | -<br>-<br>-<br>-<br>-   | -<br>-<br>-<br>-<br>-      | -<br>-<br>-<br>-<br>-     |
| 9<br>10<br>11<br>12<br>令和 2年 1月<br>2<br>3   | 800<br>1,500<br>-<br>1,400                  | 800<br>1,500<br>-<br>1,400                | -<br>-<br>-<br>-                | -<br>-<br>-<br>-               | -<br>-<br>-<br>-<br>-          | -<br>-<br>-<br>-<br>-   | -<br>-<br>-<br>-           | -<br>-<br>-<br>-          |

|   |  |  |                            |   |   | ()  | 单位:kl/Unit:kl)           |   |
|---|--|--|----------------------------|---|---|---|--------------------------|---|
| オーストラリア計  |  |  |                            | その他用計<br>Other<br>Industries                        | 南方計   | イント <sup>*</sup> ネシア<br>Indonesia             | 中東計                      | Year,<br>Quarter  |
| Australia   | ノースウェスト・<br>シェルフ・コンデ <sup>*</sup> ンセート | プルート・コンテンセート                           | ウィートストーン・コンデンセート           |   | South East<br>Asia                            | ジュリー  | Middle East              | & Month   |
|   | N•W•S-C                                | Pluto-C                                | Whtstn-C                   |   |   | Duri  |                          |   |
| 207,313<br>45,086<br>101,341<br>203,276<br>54,012 | 48,236<br>94,981                       | 207,313<br>45,086<br>53,105<br>108,295 | -<br>-<br>-<br>54,012      | 248,710<br>181,979<br>156,427<br>154,307<br>136,177 | 15,415<br>12,323<br>21,104<br>24,376<br>8,554 | 15,415<br>12,323<br>21,104<br>24,376<br>8,554 | 37,522<br>8,244<br>5,202 | C.Y. 2015<br>C.Y. 2016<br>C.Y. 2017<br>C.Y. 2018<br>C.Y. 2019 |
| 94,981<br>54,012                                  |  | -<br>-                                 | 54,012                     | 152,411<br>126,686                                  | 24,321<br>1,701                               | 24,321<br>1,701                               | 5,121                    | F.Y. 2018<br>F.Y. 2019  |
| 54,012<br>-<br>-<br>-                             | -<br>-<br>-<br>-                       | -<br>-<br>-<br>-                       | 54,012<br>-<br>-<br>-      | 40,730<br>38,579<br>18,587<br>38,281<br>31,239      | 6,853<br>1,701<br>-<br>-<br>-                 | 6,853<br>1,701<br>-<br>-<br>-                 | 1,399<br>2,300           |   |
| -<br>-<br>-<br>54,012                             | -<br>-<br>-<br>-                       | -<br>-<br>-<br>-                       | -<br>-<br>-<br>-<br>54,012 | 11,194<br>14,449<br>15,087<br>11,906<br>11,813      | 2,000<br>2,903<br>1,950<br>1,701              | 2,000<br>2,903<br>1,950<br>1,701              | 1,338<br>-               | Jan. 2019<br>Feb.<br>Mar.<br>Apr.<br>May                      |
| -<br>-<br>-                                       | _<br>_<br>_                            | -<br>-<br>-                            | -<br>-<br>-<br>-           | 14,860<br>4,947<br>5,845                            | -<br>-<br>-                                   | -<br>-<br>-                                   | 1,399<br>-               | Jun.<br>Jul.<br>Aug.  |
| -<br>-<br>-                                       | -<br>-<br>-<br>-                       | -<br>-<br>-<br>-                       | -<br>-<br>-                | 7,795<br>9,396<br>16,917<br>11,968                  | -<br>-<br>-                                   | -<br>-<br>-                                   | 1,500                    |   |
| _<br>_<br>_                                       | -<br>-<br>-                            | _<br>_<br>_                            | _<br>_<br>_                | 6,947<br>10,036<br>14,256                           | _<br>_<br>_                                   | -<br>-<br>-                                   | 1,400                    | Jan. 2020<br>Feb.<br>Mar.                                     |

| アフリカ計  | アンゴラ<br>Angola | 大洋州計    | オーストラリア計  |         |          | Year,<br>Quarter |
|--------|----------------|---------|-----------|---------|----------|------------------|
| Africa | ホンコ・フ・レント      | Oceania | Australia | ワンドゥー   | ピルニース゛   | & Month          |
|        | Hungo-B        |         |           | Wandoo  | Pyrenees |                  |
| 4,243  | 4,243          | 145,707 | 145,707   | 141,917 | 3,790    | C.Y. 2015        |
| -      | _              | 132,134 | 132,134   | 132,134 | -        | C.Y. 2016        |
| -      | -              | 127,079 | 127,079   | 127,079 | _        | C.Y. 2017        |
| -      | -              | 124,729 | 124,729   | 124,729 | _        | C.Y. 2018        |
| _      | _              | 122,586 | 122,586   | 122,586 | _        | C.Y. 2019        |
|        |                |         |           |         |          |                  |
| _      | _              | 122,969 | 122,969   | 122,969 |          | F.Y. 2018        |
| -      | _              | 119,886 | 119,886   | 119,886 | _        | F.Y. 2019        |
|        |                |         |           |         |          |                  |
| _      | _              | 32,539  | 32,539    | 32,539  | _        | Q1 2019          |
| _      | _              | 36,878  | 36,878    | 36,878  |          | Q2               |
| _      | _              | 17,188  | 17,188    | 17,188  |          | Q3               |
| _      | _              | 35,981  | 35,981    | 35,981  | _        | Q4               |
| _      | _              | 29,839  | 29,839    | 29,839  | _        | Q1 2020          |
| _      | _              | 9,194   | 9,194     | 9,194   | _        | Jan. 2019        |
| _      | _              | 11,546  | 11,546    | 11,546  |          | Feb.             |
| _      | _              | 11,799  | 11,799    | 11,799  |          | Mar.             |
| _      | _              | 10,205  | 10,205    | 10,205  | _        | Apr.             |
| _      | _              | 11,813  | 11,813    | 11,813  | _        | Mav              |
| _      | _              | 14,860  | 14,860    | 14,860  | _        | Jun.             |
| _      | _              | 3,548   | 3,548     | 3,548   | _        | Jul.             |
| _      | _              | 5,845   | 5,845     | 5,845   | _        | Aug.             |
| _      | _              | 7,795   | 7,795     | 7,795   |          | Sep.             |
| _      | _              | 9,396   | 9,396     | 9,396   |          | Oct.             |
| _      | _              | 16,117  | 16,117    | 16,117  | _        | Nov.             |
| _      | _              | 10,468  | 10,468    | 10,468  | _        | Dec.             |
| _      | _              | 6,947   | 6,947     | 6,947   | _        | Ian. 2020        |
| _      | _              | 8,636   | 8,636     | 8,636   | _        | Feb.             |
| _      | _              | 14,256  | 14,256    | 14,256  | _        | Mar.             |

## (4) 原油処理及び原油在庫 / Crude Oil Processing and Inventory ①原油処理 / Crude Oil Processing

|              | A -1        |             |           | duda Mari Mile alas |             |           | ABB A H A L AR - Let |
|--------------|-------------|-------------|-----------|---------------------|-------------|-----------|----------------------|
|              | 合計          |             |           | 精製業者                |             |           | 潤滑油業者                |
| 年•期•月        |             |             |           | 計.                  |             |           | 計                    |
| 十 朔 万        | Total       | 輸入          | 国産        | Refiners            | 輸入          | 国産        | Lubricant            |
|              |             | Imported    | Domestic  | Total               | Imported    | Domestic  | Manufacturers        |
|              |             | Crude Oil   | Crude Oil |                     | Crude Oil   | Crude Oil | Total                |
| 平成 27年       | 189,330,210 | 188,757,421 | 572,789   | 189,041,684         | 188,477,931 | 563,753   | 279,490              |
| 28           | 191,119,527 | 190,583,327 | 536,200   | 190,865,372         | 190,330,980 | 534,392   | 252,347              |
| 29           | 186,785,831 | 186,237,686 | 548,145   | 186,534,133         | 185,985,988 | 548,145   | 251,698              |
| 30           | 177,770,647 | 177,250,238 | 520,409   | 177,502,877         | 176,982,468 | 520,409   | 267,770              |
| 令和 1         | 177,048,024 | 176,540,466 | 507,558   | 176,787,722         | 176,280,164 | 507,558   | 260,302              |
| 平成 30年度      | 176,651,485 | 176,147,512 | 503,973   | 176,382,111         | 175,878,138 | 503,973   | 269,374              |
| 令和 1         | 173,951,247 | 173,462,627 | 488,620   | 173,701,069         | 173,212,449 | 488,620   | 250,178              |
| 14.4H I      | 110,301,211 | 110,102,021 | 100,020   | 110,101,003         | 110,212,113 | 100,020   | 200,110              |
| 平成 31年 1~ 3月 | 45,962,964  | 45,832,122  | 130,842   | 45,889,561          | 45,758,719  | 130,842   | 73,403               |
| 4∼ 6         | 42,433,397  | 42,291,538  | 141,859   | 42,361,197          | 42,219,338  | 141,859   | 72,200               |
| 令和 1年 7~ 9   | 44,784,278  | 44,666,958  | 117,320   | 44,728,201          | 44,610,881  | 117,320   | 56,077               |
| 10~12        | 43,867,385  | 43,749,848  | 117,537   | 43,808,763          | 43,691,226  | 117,537   | 58,622               |
| 令和 2年 1~ 3月  | 42,866,187  | 42,754,283  | 111,904   | 42,802,908          | 42,691,004  | 111,904   | 63,279               |
| 平成 31年 1月    | 16,082,855  | 16,040,393  | 42,462    | 16,058,496          | 16,016,034  | 42,462    | 24,359               |
| 2            | 14,262,017  | 14,221,243  | 40,774    | 14,237,230          | 14,196,456  | 40,774    | 24,787               |
| 3            | 15,618,092  | 15,570,486  | 47,606    | 15,593,835          | 15,546,229  | 47,606    | 24,257               |
| 4            | 14,919,104  | 14,877,302  | 41,802    | 14,895,744          | 14,853,942  | 41,802    | 23,360               |
| 令和 1年 5      | 13,744,194  | 13,696,558  | 47,636    | 13,721,662          | 13,674,026  | 47,636    | 22,532               |
| 6            | 13,770,099  | 13,717,678  | 52,421    | 13,743,791          | 13,691,370  | 52,421    | 26,308               |
| 7            | 14,896,192  | 14,860,174  | 36,018    | 14,878,102          | 14,842,084  | 36,018    | 18,090               |
| 8            | 15,759,681  | 15,715,269  | 44,412    | 15,738,710          | 15,694,298  | 44,412    | 20,971               |
| 9            | 14,128,405  | 14,091,515  | 36,890    | 14,111,389          | 14,074,499  | 36,890    | 17,016               |
| 10           | 13,845,192  | 13,811,345  | 33,847    | 13,816,155          | 13,782,308  | 33,847    | 29,037               |
| 11           | 14,408,922  | 14,367,522  | 41,400    | 14,396,709          | 14,355,309  | 41,400    | 12,213               |
| 12           | 15,613,271  | 15,570,981  | 42,290    | 15,595,899          | 15,553,609  | 42,290    | 17,372               |
| 令和 2年 1月     | 15,292,984  | 15,260,170  | 32,814    | 15,271,857          | 15,239,043  | 32,814    | 21,127               |
| 2            | 13,430,745  | 13,389,618  | 41,127    | 13,408,567          | 13,367,440  | 41,127    | 22,178               |
| 3            | 14,142,458  | 14,104,495  | 37,963    | 14,122,484          | 14,084,521  | 37,963    | 19,974               |

②原油在庫 / Inventory of Crude Oil

|                   | 合計         |            |           | 精製業者       |            |           | 潤滑油業者         |
|-------------------|------------|------------|-----------|------------|------------|-----------|---------------|
|                   |            |            |           | 計          |            |           | 計             |
| 年・期・月             |            |            |           | r          |            |           | ı             |
|                   | Total      | 輸入         | 国産        | Refiners   | 輸入         | 国産        | Lubricant     |
|                   |            | Imported   | Domestic  | Total      | Imported   | Domestic  | Manufacturers |
|                   |            | Crude Oil  | Crude Oil |            | Crude Oil  | Crude Oil | Total         |
| 平成 27年            | 15,709,740 | 15,598,147 | 111,593   | 11,321,998 | 11,254,571 | 67,427    | 10,480        |
| 28                | 14,076,605 | 13,964,669 | 111,936   | 10,371,286 | 10,310,222 | 61,064    | 9,626         |
| 29                | 13,662,704 | 13,554,898 | 107,806   | 10,286,517 | 10,229,574 | 56,943    | 9,471         |
| 30                | 12,659,407 | 12,587,807 | 71,600    | 9,365,920  | 9,338,176  | 27,744    | 8,692         |
| 令和 1              | 11,745,857 | 11,672,724 | 73,133    | 9,867,893  | 9,830,995  | 36,898    | 12,293        |
| 平成 30年度           | 12,772,755 | 12,705,695 | 67,060    | 10,000,253 | 9,975,317  | 24,936    | 8,907         |
| 令和 1              | 12,195,010 | 12,104,198 | 90,812    | 9,388,769  | 9,332,872  | 55,897    | 19,943        |
| 平成 31年 1~ 3月      | 12,772,755 | 12,705,695 | 67,060    | 10,000,253 | 9,975,317  | 24,936    | 8,907         |
| 4~ 6              | 13,084,251 | 13,029,461 | 54,790    | 10,011,203 | 9,984,083  | 27,120    | 12,893        |
| 令和 1年 7~ 9        | 11,976,928 | 11,912,947 | 63,981    | 9,495,915  | 9,467,906  | 28,009    | 8,828         |
| 10~12             | 11,745,857 | 11,672,724 | 73,133    | 9,867,893  | 9,830,995  | 36,898    | 12,293        |
| 令和 2年 1~ 3月       | 12,195,010 | 12,104,198 | 90,812    | 9,388,769  | 9,332,872  | 55,897    | 19,943        |
| 平成 31年 1月         | 12,668,444 | 12,597,334 | 71,110    | 9,262,905  | 9,235,457  | 27,448    | 8,134         |
| 2                 | 12,329,746 | 12,256,556 | 73,190    | 9,830,587  | 9,803,397  | 27,190    | 8,918         |
| 3                 | 12,772,755 | 12,705,695 | 67,060    | 10,000,253 | 9,975,317  | 24,936    | 8,907         |
| 4                 | 12,369,985 | 12,295,852 | 74,133    | 9,340,797  | 9,304,920  | 35,877    | 8,887         |
| 令和 1年 5           | 13,626,311 | 13,556,026 | 70,285    | 10,070,481 | 10,032,314 | 38,167    | 11,176        |
| 6                 | 13,084,251 | 13,029,461 | 54,790    | 10,011,203 | 9,984,083  | 27,120    | 12,893        |
| 7                 | 13,325,571 | 13,263,838 | 61,733    | 9,892,661  | 9,862,237  | 30,424    | 12,604        |
| 8                 | 12,908,471 | 12,846,784 | 61,687    | 9,704,833  | 9,676,280  | 28,553    | 9,520         |
| 9                 | 11,976,928 | 11,912,947 | 63,981    | 9,495,915  | 9,467,906  | 28,009    | 8,828         |
| 10                | 11,801,546 | 11,730,203 | 71,343    | 9,355,712  | 9,319,247  | 36,465    | 7,519         |
| 11                | 11,455,597 | 11,384,785 | 70,812    | 9,157,152  | 9,122,467  | 34,685    | 9,324         |
| 12<br>A== 0/= 1 = | 11,745,857 | 11,672,724 | 73,133    | 9,867,893  | 9,830,995  | 36,898    | 12,293        |
| 令和 2年 1月          | 11,043,832 | 10,957,249 | 86,583    | 9,480,350  | 9,438,232  | 42,118    | 9,608         |
| 2                 | 10,870,391 | 10,787,047 | 83,344    | 9,180,832  | 9,140,246  | 40,586    | 7,031         |
| ა                 | 12,195,010 | 12,104,198 | 90,812    | 9,388,769  | 9,332,872  | 55,897    | 19,943        |

|           |           |                | ( ) ]     | .KI/ CIIIC.KI/ | T         |
|-----------|-----------|----------------|-----------|----------------|-----------|
|           |           | I              |           |                | Į.        |
|           |           | その他業者          |           |                | Year,     |
|           |           | 計              |           |                | Quarter   |
| 輸入        | 国産        | Other          | 輸入        | 国産             | & Month   |
| Imported  | Domestic  | Establishments | Imported  | Domestic       |           |
| Crude Oil | Crude Oil | Total          | Crude Oil | Crude Oil      |           |
| 279,490   | _         | 9,036          | _         | 9,036          | C.Y. 2015 |
| 252,347   | _         | 1,808          | _         | 1,808          | C.Y. 2016 |
| 251,698   | _         | _              | -         | _              | C.Y. 2017 |
| 267,770   | _         | _              | _         | _              | C.Y. 2018 |
| 260,302   | _         | _              | _         | _              | C.Y. 2019 |
|           |           |                |           |                |           |
| 269,374   | _         | _              | _         | _              | F.Y. 2018 |
| 250,178   | _         | _              | _         | _              | F.Y. 2019 |
|           |           |                |           |                |           |
| 73,403    | _         | -              | -         | -              | Q1 2019   |
| 72,200    | _         | _              | _         | _              | Q2        |
| 56,077    | _         | -              | -         | -              | Q3        |
| 58,622    | _         | -              | -         | -              | Q4        |
| 63,279    | _         | _              | _         | _              | Q1 2020   |
|           |           |                |           |                |           |
| 24,359    | _         | _              | _         |                | Jan. 2019 |
| 24,787    | _         | -              | _         |                | Feb.      |
| 24,257    | _         | _              | _         | _              | Mar.      |
| 23,360    | _         | _              | _         | _              | Apr.      |
| 22,532    | _         | -              | _         | _              | May       |
| 26,308    | _         | _              | _         | _              | Jun.      |
| 18,090    | _         | -              | _         | _              | Jul.      |
| 20,971    | _         | _              | _         | _              | Aug.      |
| 17,016    | _         | _              | _         | _              | Sep.      |
| 29,037    | _         | _              | _         | _              | Oct.      |
| 12,213    | _         | _              | _         | _              | Nov.      |
| 17,372    | _         | _              | _         | _              | Dec.      |
| 21,127    | _         | _              | _         | _              | Jan. 2020 |
| 22,178    | _         | _              | _         | _              | Feb.      |
| 19,974    |           |                |           |                | Mar.      |

|           |           | T              |           |           |             |           |           | 1 - 1 - 11 - 12 |           |
|-----------|-----------|----------------|-----------|-----------|-------------|-----------|-----------|-----------------|-----------|
|           |           | その他業者          |           |           | 基地·油槽所      |           |           | 採油業者            |           |
|           |           | 計              |           |           | 計           |           |           | Oil drilling    | Year,     |
|           |           | п.             |           |           |             |           |           | enterprises     | Quarter   |
| 輸入        | 国産        | Other          | 輸入        | 国産        | Oil         | 輸入        | 国産        | 国産              | & Month   |
|           |           | Establishments |           |           | stockpiling |           |           |                 |           |
| Imported  | Domestic  |                | Imported  | Domestic  | bases       | Imported  | Domestic  | Domestic        |           |
| Crude Oil | Crude Oil | Total          | Crude Oil | Crude Oil | Total       | Crude Oil | Crude Oil | Crude Oil       |           |
| 10,480    | _         | 404            | _         | 404       | 4,340,379   | 4,333,096 | 7,283     |                 | C.Y. 2015 |
| 9,626     |           | -              | -         | -         | 3,658,995   | 3,644,821 | 14,174    |                 | C.Y. 2016 |
| 9,471     |           |                | _         | -         | 3,330,939   | 3,315,853 | 15,086    |                 | C.Y. 2017 |
| 8,692     |           | -              | -         | -         | 3,250,976   | 3,240,939 | 10,037    |                 | C.Y. 2018 |
| 12,293    |           |                | _         | -         | 1,838,252   | 1,829,436 | 8,816     | 27,419          | C.Y. 2019 |
|           |           |                |           |           |             |           |           |                 |           |
| 8,907     | _         | _              | -         | _         | 2,732,763   | 2,721,471 | 11,292    |                 | F.Y. 2018 |
| 19,943    | _         | _              | _         | _         | 2,758,992   | 2,751,383 | 7,609     | 27,306          | F.Y. 2019 |
|           |           |                |           |           |             |           |           |                 |           |
| 8,907     | _         | _              | _         | _         | 2,732,763   | 2,721,471 | 11,292    |                 | Q1 2019   |
| 12,893    | _         | _              | _         | _         | 3,037,568   | 3,032,485 | 5,083     | 22,587          |           |
| 8,828     | _         | _              | _         | _         | 2,444,272   | 2,436,213 | 8,059     | 27,913          |           |
| 12,293    | _         | _              | _         | _         | 1,838,252   | 1,829,436 | 8,816     | 27,419          |           |
| 19,943    | _         | _              | _         | _         | 2,758,992   | 2,751,383 | 7,609     | 27,306          | Q1 2020   |
|           |           |                |           |           |             |           |           |                 |           |
| 8,134     |           | -              | _         | -         | 3,365,414   | 3,353,743 | 11,671    |                 | Jan. 2019 |
| 8,918     | _         | _              | _         | -         | 2,454,982   | 2,444,241 | 10,741    | 35,259          |           |
| 8,907     |           | -              | _         | -         | 2,732,763   | 2,721,471 | 11,292    | 30,832          |           |
| 8,887     | _         | _              | _         | _         | 2,989,841   | 2,982,045 | 7,796     | 30,460          |           |
| 11,176    | _         | _              | _         | _         | 3,518,522   | 3,512,536 | 5,986     | 26,132          |           |
| 12,893    | _         | _              | _         | _         | 3,037,568   | 3,032,485 | 5,083     | 22,587          |           |
| 12,604    | _         | _              | _         | _         | 3,396,580   | 3,388,997 | 7,583     | 23,726          |           |
| 9,520     |           | -              | _         | -         | 3,169,394   | 3,160,984 | 8,410     | 24,724          |           |
| 8,828     | _         | _              | _         | _         | 2,444,272   | 2,436,213 | 8,059     | 27,913          |           |
| 7,519     | _         | _              | _         | _         | 2,411,372   | 2,403,437 | 7,935     | 26,943          |           |
| 9,324     | _         | _              | _         | _         | 2,261,655   | 2,252,994 | 8,661     | 27,466          |           |
| 12,293    | _         | _              | _         | _         | 1,838,252   | 1,829,436 | 8,816     | 27,419          |           |
| 9,608     | _         | _              | _         | _         | 1,523,314   | 1,509,409 | 13,905    |                 | Jan. 2020 |
| 7,031     | _         | -              | -         | -         | 1,651,669   | 1,639,770 | 11,899    | 30,859          |           |
| 19,943    | _         | _              | _         | _         | 2,758,992   | 2,751,383 | 7,609     | 27,306          | Mar.      |

#### 2. 石油製品 / Petroleum Products

#### (1)石油製品需給総括 / Supply and Demand Summary of Petroleum Products

①令和 1年 / (C.Y.2019)

| 区 分           | 燃料油計                                   | ガソリン       | ナフサ        | ジェット       | 灯油         | 軽油             | 重油                |            |                 |
|---------------|--|------------|------------|------------|------------|----------------|-------------------|------------|-----------------|
| - %           | West 1 Bed B.1                         | ,,         |            | 燃料油        | ` • Need   | I may ( ) Seed | —— I live         | A重油        | B·C重油           |
|               | Total of Main<br>Petroleum<br>Products | Gasoline   | Naphtha    | Jet Fuel   | Kerosene   | Gas Oil        | Fuel Oil<br>Total | Fuel Oil A | Fuel Oil<br>B•C |
| 年初在庫計         | 10,182,641                             | 1,543,686  | 1,683,364  | 892,701    | 2,241,277  | 1,562,082      | 2,259,531         | 830,981    | 1,428,550       |
| 製油所在庫         | 5,764,658                              | 707,959    | 1,079,156  | 595,433    | 1,027,294  | 954,560        | 1,400,256         | 388,148    | 1,012,108       |
| 製造·輸入業者<br>在庫 | 4,417,983                              | 835,727    | 604,208    | 297,268    | 1,213,983  | 607,522        | 859,275           | 442,833    | 416,442         |
| 受入合計          | 201,835,716                            | 53,257,161 | 44,228,392 | 16,462,767 | 15,695,323 | 43,742,401     | 28,449,672        | 12,252,413 | 16,197,259      |
| 生産(製油所)       | 166,582,480                            | 49,801,526 | 18,086,763 | 16,127,729 | 13,602,668 | 42,106,699     | 26,857,095        | 11,687,310 | 15,169,785      |
| 輸入            | 31,720,740                             | 2,306,235  | 25,968,884 | 240,422    | 1,692,406  | 707,459        | 805,334           | 114,834    | 690,500         |
| 品種振替による<br>増量 | 212,718                                | -          | -          | -          | 27,193     | 119,156        | 66,369            | 51,881     | 14,488          |
| 石油化学よりの<br>返還 | -                                      | -          | -          | -          | -          | -              | -                 | -          | -               |
| その他の受入量       | 3,319,778                              | 1,149,400  | 172,745    | 94,616     | 373,056    | 809,087        | 720,874           | 398,388    | 322,486         |
| 払出合計          | 202,351,834                            | 53,073,155 | 44,454,489 | 16,504,822 | 15,636,170 | 43,911,464     | 28,771,734        | 12,352,146 | 16,419,588      |
| 国内向販売         | 165,316,129                            | 49,651,370 | 43,768,988 | 5,198,787  | 14,354,693 | 33,977,052     | 18,365,239        | 10,620,746 | 7,744,493       |
| 輸出            | 34,069,069                             | 3,406,830  | 3,240      | 11,164,796 | 955,739    | 9,901,113      | 8,637,351         | 1,672,616  | 6,964,735       |
| 品種振替による<br>減量 | 1,182,842                              | 14,624     | 641,460    | 104,073    | 275,670    | 32,001         | 115,014           | 2,561      | 112,453         |
| 自家消費          | 1,729,995                              | 331        | 24,168     | -          | 50,068     | 1,298          | 1,654,130         | 56,223     | 1,597,907       |
| その他の払出量       | 53,799                                 | -          | 16,633     | 37,166     | -          | -              | -                 | -          | -               |
| 年末在庫計         | 9,666,523                              | 1,727,692  | 1,457,267  | 850,646    | 2,300,430  | 1,393,019      | 1,937,469         | 731,248    | 1,206,221       |
| 製油所在庫         | 5,110,010                              | 753,112    | 983,981    | 493,039    | 948,285    | 753,630        | 1,177,963         | 291,478    | 886,485         |
| 製造·輸入業者<br>在庫 | 4,556,513                              | 974,580    | 473,286    | 357,607    | 1,352,145  | 639,389        | 759,506           | 439,770    | 319,736         |

注 1: 国内向販売=(年初在庫+受入) - (年末在庫+国内向販売以外の各払出項目)

注 2: P・P=プロパン・プロピレン、P・B=プロパン・ブタン、プロピレン・ブチレン等プロパン、プロピレンを主成分とするもの。 B・B=ブタン・ブチレンを主成分とするもの。

(単位:kl、アスファルト以降:t/Unit: kl, from Asphalt onward is ton)

|                    |           |        | (-12.1       |            | У(17. t/ ОШС. К | i, irom riophaic | onward is ton) |   |
|--------------------|-----------|--------|--------------|------------|-----------------|------------------|----------------|---|
| 潤滑油                | アスファルト    | グリース   | パラフィン        | 液化石油ガス     |                 |                  | 液化天然ガス         | Category  |
|                    |           |        |              |            | P•P, P•B        | В•В              |                |   |
| Lubricating<br>Oil | Asphalt   | Grease | Paraffin Wax | LPG        |                 |                  | LNG            |   |
| 455,711            | 219,228   | 8,411  | 12,988       | 1,862,530  | 1,227,262       | 635,268          | 71,266         | Inventory at Start of Year                                  |
| 180,625            | 170,587   | -      | 2,686        | 219,058    | 78,490          | 140,568          | _              | Refiners  |
| 275,086            | 48,641    | 8,411  | 10,302       | 1,643,472  | 1,148,772       | 494,700          | 71,266         | Manufacturers and Importers                                 |
| 2,547,301          | 2,887,121 | 67,285 | 83,894       | 14,642,184 | 10,890,442      | 3,751,742        | 72,804,126     | Total Receipts  |
| 2,268,946          | 2,809,413 | 57,844 | 72,023       | 3,824,341  | 2,058,754       | 1,765,587        | -              | Production Division   |
| 235,247            | 44,425    | 1,817  | 11,871       | 10,762,268 | 8,831,688       | 1,930,580        | 72,221,502     | Imports   |
| -                  | 114       | 7,624  | -            | 55,575     | -               | 55,575           | 2,330          | Increase in Quantity by<br>Conversion to Another<br>Product |
| -                  | -         | -      | -            | -          | -               | -                | -              | Return from Petrochemical<br>Industry                       |
| 43,108             | 33,169    | -      | -            | -          | -               | -                | 580,294        | Other Receipts  |
| 2,542,413          | 2,898,188 | 66,977 | 80,628       | 14,665,770 | 10,916,327      | 3,749,443        | 72,769,669     | Total Shipments   |
| 1,578,055          | 1,872,588 | 48,606 | 43,514       | 10,850,618 | 9,275,370       | 1,575,248        | 72,762,396     | Domestic Sales  |
| 839,240            | 59,956    | 923    | 36,055       | 186,335    | 163,822         | 22,513           | -              | Exports   |
| 10,957             | 4,646     | -      | 1            | 568,040    | 62,708          | 505,332          | _              | Decrease in Quantity by<br>Conversion to Another<br>Product |
| 87,244             | 960,998   | 1      | -            | 213,679    | 18,230          | 195,449          | 884            | Own Consumption   |
| 26,917             | -         | 17,447 | 1,058        | 2,847,098  | 1,396,197       | 1,450,901        | 6,389          | Other Shipments   |
| 460,599            | 208,161   | 8,719  | 16,254       | 1,838,944  | 1,201,377       | 637,567          | 105,723        | Inventory at End of Year                                    |
| 170,119            | 154,314   | -      | 4,563        | 205,215    | 75,821          | 129,394          | _              | Refiners  |
| 290,480            | 53,847    | 8,719  | 11,691       | 1,633,729  | 1,125,556       | 508,173          | 105,723        | Manufacturers and Importers                                 |

Note 1 : Domestic Sales = (Inventory at Start of Year + Total Receipts ) - (Inventory at End of Year + Total Shipments except Domestic Sales ) Note 2 :  $P \cdot P$  is Propane  $\cdot P$ ropylene;  $P \cdot B$  is Propane  $\cdot B$ utane  $\cdot B$  is Butane  $\cdot B$  is Butane.

## ②令和 1年度 / (F.Y.2019)

|               |                       | _          |            |            |            |            |                   |            |                 |
|---------------|-----------------------|------------|------------|------------|------------|------------|-------------------|------------|-----------------|
| 区 分           | 燃料油計                  | ガソリン       | ナフサ        | ジェット       | 灯油         | 軽油         | 重油                |            |                 |
|               | Total of Main         |            |            | 燃料油        |            |            |                   | A重油        | B·C重油           |
|               | Petroleum<br>Products | Gasoline   | Naphtha    | Jet Fuel   | Kerosene   | Gas Oil    | Fuel Oil<br>Total | Fuel Oil A | Fuel Oil<br>B•C |
| 年初在庫計         | 8,643,881             | 1,680,292  | 1,325,619  | 807,126    | 1,349,668  | 1,348,617  | 2,132,559         | 806,371    | 1,326,188       |
| 製油所在庫         | 4,760,164             | 746,700    | 957,443    | 516,139    | 595,027    | 739,986    | 1,204,869         | 336,711    | 868,158         |
| 製造·輸入業者<br>在庫 | 3,883,717             | 933,592    | 368,176    | 290,987    | 754,641    | 608,631    | 927,690           | 469,660    | 458,030         |
| 受入合計          | 198,606,187           | 52,432,629 | 43,604,384 | 15,934,227 | 15,083,812 | 42,819,437 | 28,731,698        | 11,924,585 | 16,807,113      |
| 生産(製油所)       | 163,411,609           | 48,960,432 | 17,146,290 | 15,618,704 | 13,239,564 | 41,190,230 | 27,256,389        | 11,344,599 | 15,911,790      |
| 輸入            | 32,033,147            | 2,469,574  | 26,416,408 | 209,539    | 1,560,934  | 796,658    | 580,034           | 123,099    | 456,935         |
| 品種振替による<br>増量 | 221,984               | 1,674      | -          | -          | 21,424     | 102,175    | 96,711            | 79,388     | 17,323          |
| 石油化学よりの<br>受入 | -                     | -          | -          | -          | -          | -          | -                 | -          | -               |
| その他の受入量       | 2,939,447             | 1,000,949  | 41,686     | 105,984    | 261,890    | 730,374    | 798,564           | 377,499    | 421,065         |
| 払出合計          | 198,512,688           | 52,242,486 | 43,505,724 | 15,925,609 | 14,988,471 | 42,757,982 | 29,092,416        | 12,018,828 | 17,073,588      |
| 国内向販売         | 161,631,218           | 49,107,276 | 42,549,631 | 5,146,212  | 13,621,401 | 33,657,000 | 17,549,698        | 10,155,858 | 7,393,840       |
| 輸出            | 33,586,134            | 3,117,453  | 3,240      | 10,607,853 | 996,240    | 9,067,853  | 9,793,495         | 1,809,646  | 7,983,849       |
| 品種振替による<br>減量 | 1,315,588             | 6,198      | 775,354    | 78,988     | 313,721    | 31,679     | 109,648           | 2,529      | 107,119         |
| 自家消費          | 1,679,553             | 312        | 23,403     | -          | 57,109     | 1,450      | 1,597,279         | 50,795     | 1,546,484       |
| その他の払出量       | 300,195               | 11,247     | 154,096    | 92,556     | -          | -          | 42,296            | -          | 42,296          |
| 年末在庫計         | 8,737,380             | 1,870,435  | 1,424,279  | 815,744    | 1,445,009  | 1,410,072  | 1,771,841         | 712,128    | 1,059,713       |
| 製油所在庫         | 4,740,549             | 778,494    | 996,118    | 490,115    | 700,378    | 716,197    | 1,059,247         | 298,997    | 760,250         |
| 製造·輸入業者<br>在庫 | 3,996,831             | 1,091,941  | 428,161    | 325,629    | 744,631    | 693,875    | 712,594           | 413,131    | 299,463         |

注 1: 国内向販売=(年初在庫+受入) - (年末在庫+国内向販売以外の各払出項目)

注 2: P・P=プロパン・プロピレン、P・B=プロパン・ブタン、プロピレン・ブチレン等プロパン、プロピレンを主成分とするもの。 B・B=ブタン・ブチレンを主成分とするもの。

(単位:kl、アスファルト以降:t/Unit: kl, from Asphalt onward is ton)

| 潤滑油                | アスファルト    | グリース   | パラフィン        | 液化石油ガフ     | P•P, P•B   | B•B       | 液化天然ガス     | Category  |
|--------------------|-----------|--------|--------------|------------|------------|-----------|------------|---|
| Lubricating<br>Oil | Asphalt   | Grease | Paraffin Wax | LPG        | ,          |           | LNG        |   |
| 487,015            | 185,823   | 8,248  | 15,814       | 1,467,344  | 912,515    | 554,829   | 90,340     | Inventory at Start of Year                                  |
| 189,098            | 132,739   | -      | 4,278        | 210,765    | 79,453     | 131,312   | -          | Refiners  |
| 297,917            | 53,084    | 8,248  | 11,536       | 1,256,579  | 833,062    | 423,517   | 90,340     | Manufacturers and Importers                                 |
| 2,535,910          | 2,796,215 | 67,760 | 81,616       | 14,469,394 | 10,799,416 | 3,669,978 | 71,632,131 | Total Receipts  |
| 2,259,619          | 2,743,973 | 58,078 | 70,994       | 3,631,290  | 1,930,591  | 1,700,699 | _          | Production Division   |
| 238,904            | 22,274    | 1,954  | 10,622       | 10,785,634 | 8,868,825  | 1,916,809 | 71,128,706 | Imports   |
| -                  | 144       | 7,728  | -            | 52,470     | -          | 52,470    | 2,097      | Increase in Quantity by<br>Conversion to Another<br>Product |
| -                  | -         | -      | -            | -          | -          | -         | -          | Return from Petrochemical<br>Industry                       |
| 37,387             | 29,824    | -      | -            | -          | -          | -         | 501,328    | Other Receipts  |
| 2,518,403          | 2,758,082 | 67,115 | 81,155       | 14,326,176 | 10,689,751 | 3,636,425 | 71,635,762 | Total Shipments   |
| 1,547,761          | 1,810,582 | 48,761 | 45,181       | 10,376,103 | 9,054,639  | 1,321,464 | 71,566,032 | Domestic Sales  |
| 843,884            | 53,950    | 863    | 34,932       | 171,786    | 149,275    | 22,511    | -          | Exports   |
| 10,534             | 4,646     | -      | 1            | 603,639    | 62,890     | 540,749   | _          | Decrease in Quantity by<br>Conversion to Another<br>Product |
| 84,308             | 888,904   | 2      | -            | 219,349    | 22,646     | 196,703   | 874        | Own Consumption   |
| 31,916             | -         | 17,489 | 1,041        | 2,955,299  | 1,400,301  | 1,554,998 | 68,856     | Other Shipments   |
| 504,522            | 223,956   | 8,893  | 16,275       | 1,610,562  | 1,022,180  | 588,382   | 86,709     | Inventory at End of Year                                    |
| 204,557            | 166,773   | -      | 3,993        | 238,512    | 92,720     | 145,792   | _          | Refiners  |
| 299,965            | 57,183    | 8,893  | 12,282       | 1,372,050  | 929,460    | 442,590   | 86,709     | Manufacturers and Importers                                 |

Note 1 : Domestic Sales = (Inventory at Start of Year + Total Receipts ) - (Inventory at End of Year + Total Shipments except Domestic Sales ) Note 2 :  $P \cdot P$  is Propane  $\cdot$  Propylene;  $P \cdot B$  is Propane  $\cdot$  Butane  $\cdot$  Butane  $\cdot$  Butane.

#### (2)石油製品製造業者・輸入業者受払/

Receipt and Shipment of Petroleum Products by Manufacturers and Importers

①令和 1年 / (C.Y.2019)

| 区 分                       | 燃料油計                                   | ガソリン        | ナフサ        | ジェット            | 灯油         | 軽油          | 重油                |                   |                          |
|---------------------------|--|-------------|------------|-----------------|------------|-------------|-------------------|-------------------|--------------------------|
|                           | Total of Main<br>Petroleum<br>Products | Gasoline    | Naphtha    | 燃料油<br>Jet Fuel | Kerosene   | Gas Oil     | Fuel Oil<br>Total | A重油<br>Fuel Oil A | B•C重油<br>Fuel Oil<br>B•C |
| 年初在庫                      | 4,417,983                              | 835,727     | 604,208    | 297,268         | 1,213,983  | 607,522     | 859,275           | 442,833           | 416,442                  |
| 受入合計                      | 458,579,021                            | 129,206,558 | 87,997,624 | 32,125,758      | 46,185,822 | 101,541,743 | 61,521,516        | 30,559,983        | 30,961,533               |
| 生産部門よりの受入                 | 196,907,740                            | 52,439,561  | 41,792,879 | 16,529,670      | 14,832,257 | 43,713,716  | 27,599,657        | 12,102,536        | 15,497,121               |
| 輸入                        | 31,720,740                             | 2,306,235   | 25,968,884 | 240,422         | 1,692,406  | 707,459     | 805,334           | 114,834           | 690,500                  |
| 製造業者・輸入<br>業者よりの購入・<br>融通 | 147,904,534                            | 43,897,189  | 17,522,109 | 10,663,436      | 17,121,594 | 36,494,010  | 22,206,196        | 10,831,466        | 11,374,730               |
| 販売業者よりの<br>購入             | 9,471,332                              | 3,608,784   | 4,052      | 30,179          | 1,839,291  | 1,772,862   | 2,216,164         | 1,826,494         | 389,670                  |
| 品種振替による<br>増量             | 271,586                                | -           | -          | 400             | 86,353     | 119,088     | 65,745            | 40,264            | 25,481                   |
| 石油化学よりの<br>返還             | -                                      | -           | -          | -               | -          | _           | -                 | -                 | -                        |
| その他の受入量                   | 72,303,089                             | 26,954,789  | 2,709,700  | 4,661,651       | 10,613,921 | 18,734,608  | 8,628,420         | 5,644,389         | 2,984,031                |
| 払出合計                      | 458,440,491                            | 129,067,705 | 88,128,546 | 32,065,419      | 46,047,660 | 101,509,876 | 61,621,285        | 30,563,046        | 31,058,239               |
| 消費者·販売業<br>者向販売           | 199,542,682                            | 58,881,876  | 51,638,332 | 5,017,213       | 19,497,557 | 39,682,804  | 24,824,900        | 14,191,244        | 10,633,656               |
| 製造業者・輸入<br>業者への販売・<br>融通  | 155,465,128                            | 40,968,946  | 33,933,329 | 11,186,693      | 15,231,357 | 33,969,914  | 20,174,889        | 9,429,064         | 10,745,825               |
| 輸出                        | 34,069,069                             | 3,406,830   | 3,240      | 11,164,796      | 955,739    | 9,901,113   | 8,637,351         | 1,672,616         | 6,964,735                |
| 品種振替による<br>減量             | 271,889                                | 4,478       | -          | 92,516          | 119,633    | 29,805      | 25,457            | 1,017             | 24,440                   |
| 自家消費                      | 54,613                                 | 186         | 57         | -               | 2,509      | 719         | 51,142            | 23,104            | 28,038                   |
| その他の払出量                   | 69,037,110                             | 25,805,389  | 2,553,588  | 4,604,201       | 10,240,865 | 17,925,521  | 7,907,546         | 5,246,001         | 2,661,545                |
| 年末在庫                      | 4,556,513                              | 974,580     | 473,286    | 357,607         | 1,352,145  | 639,389     | 759,506           | 439,770           | 319,736                  |

注:  $P \cdot P =$ プロパン・プロピレン、 $P \cdot B =$ プロパン・ブタン、プロピレン・ブチレン等プロパン、プロピレンを主成分とするもの。  $B \cdot B =$ ブタン・ブチレンを主成分とするもの。

(単位:kl、アスファルト以降:t/Unit: kl, from Asphalt onward is ton)

|                    |           |         | (    ,       | ロ、ノベノアルトリ  | >(1+10) OHIO H | i, nom i lopitore | I          |   |
|--------------------|-----------|---------|--------------|------------|----------------|-------------------|------------|---|
| 潤滑油                | アスファルト    | グリース    | パラフィン        | 液化石油ガス     | P•P, P•B       | B•B               | 液化天然ガス     | Category  |
| Lubricating<br>Oil | Asphalt   | Grease  | Paraffin Wax | LPG        | 1 1,1 1        | ББ                | LNG        |   |
| 275,086            | 48,641    | 8,411   | 10,302       | 1,643,472  | 1,148,772      | 494,700           | 71,266     | Inventory at Start of Year                                  |
| 6,814,181          | 4,540,000 | 109,328 | 202,786      | 31,637,955 | 23,259,938     | 8,378,017         | 74,269,834 | Total Receipts  |
| 2,884,288          | 2,024,624 | 57,844  | 121,304      | 5,725,947  | 3,338,026      | 2,387,921         | -          | Production Division   |
| 235,247            | 44,425    | 1,817   | 11,871       | 10,762,268 | 8,831,688      | 1,930,580         | 72,221,502 | Imports   |
| 2,140,630          | 1,878,772 | 22,221  | 58,560       | 9,670,009  | 6,675,279      | 2,994,730         | 39,354     | Purchase or Loans from<br>Manufacturers and Importers       |
| 60,651             | 27,975    | 1,290   | 6,716        | 1,807,501  | 1,377,218      | 430,283           | 1,318,556  | Purchase from Wholesalers<br>and Retailers                  |
| 308                | 119       | 7,624   | -            | 55,595     | 10             | 55,585            | 2,330      | Increase in Quantity by<br>Conversion to Another<br>Product |
| -                  | -         | -       | -            | -          | -              | -                 | _          | Return from Petrochemical<br>Industry                       |
| 1,493,057          | 564,085   | 18,532  | 4,335        | 3,616,635  | 3,037,717      | 578,918           | 688,092    | Other Received  |
| 6,798,787          | 4,534,794 | 109,020 | 201,397      | 31,647,698 | 23,283,154     | 8,364,544         | 74,235,377 | Total Shipments   |
| 2,335,103          | 2,632,677 | 58,140  | 52,681       | 14,758,823 | 10,683,449     | 4,075,374         | 73,013,493 | Sales to Consumers,<br>Wholesalers and Retailers            |
| 2,068,848          | 1,311,232 | 13,977  | 107,267      | 10,180,882 | 7,944,054      | 2,236,828         | 1,106,813  | Sales or Loans to<br>Manufacturers and Importers            |
| 839,240            | 59,956    | 923     | 36,055       | 186,335    | 163,822        | 22,513            | -          | Exports   |
| 7,743              | 5         | -       | 1            | 57,925     | 57,915         | 10                | -          | Decrease in Quantity by<br>Conversion to Another<br>Product |
| 70,987             | 8         | 1       | _            | -          | -              | -                 | 884        | Own Consumption   |
| 1,476,866          | 530,916   | 35,979  | 5,393        | 6,463,733  | 4,433,914      | 2,029,819         | 114,187    | Other Shipments   |
| 290,480            | 53,847    | 8,719   | 11,691       | 1,633,729  | 1,125,556      | 508,173           | 105,723    | Inventory at End of Year                                    |

Note : P•P is Propane•Propylene; P•B is Propane•Butane ; B•B is Butane•Butylene.

## ②令和 1年度 / (F.Y.2019)

| 区 分                       | 燃料油計                                   | ガソリン        | ナフサ        | ジェット       | 灯油         | 軽油         | 重油                |            |                 |
|---------------------------|--|-------------|------------|------------|------------|------------|-------------------|------------|-----------------|
|                           | T + 1 CM:                              |             |            | 燃料油        |            |            |                   | A重油        | B·C重油           |
|                           | Total of Main<br>Petroleum<br>Products | Gasoline    | Naphtha    | Jet Fuel   | Kerosene   | Gas Oil    | Fuel Oil<br>Total | Fuel Oil A | Fuel Oil<br>B•C |
| 年初在庫                      | 3,883,717                              | 933,592     | 368,176    | 290,987    | 754,641    | 608,631    | 927,690           | 469,660    | 458,030         |
| 受入合計                      | 451,224,454                            | 127,209,804 | 86,294,313 | 30,957,347 | 44,395,628 | 99,130,304 | 63,237,058        | 30,166,185 | 33,070,873      |
| 生産部門よりの受入                 | 194,036,405                            | 51,801,346  | 40,712,661 | 15,977,376 | 14,350,815 | 42,703,765 | 28,490,442        | 11,761,040 | 16,729,402      |
| 輸入                        | 32,033,147                             | 2,469,574   | 26,416,408 | 209,539    | 1,560,934  | 796,658    | 580,034           | 123,099    | 456,935         |
| 製造業者・輸入<br>業者よりの購入・<br>融通 | 143,309,985                            | 42,456,336  | 16,362,945 | 9,984,903  | 16,419,281 | 35,124,001 | 22,962,519        | 10,824,163 | 12,138,356      |
| 販売業者よりの購入                 | 8,914,962                              | 3,566,468   | 44         | 34,936     | 1,693,482  | 1,651,465  | 1,968,567         | 1,575,974  | 392,593         |
| 品種振替による<br>増量             | 286,481                                | 2,080       | _          | 400        | 77,240     | 114,344    | 92,417            | 58,440     | 33,977          |
| 石油化学よりの<br>返還             | -                                      | -           | -          | -          | -          | -          | -                 | -          | -               |
| その他の受入量                   | 72,643,474                             | 26,914,000  | 2,802,255  | 4,750,193  | 10,293,876 | 18,740,071 | 9,143,079         | 5,823,469  | 3,319,610       |
| 払出合計                      | 451,111,340                            | 127,051,455 | 86,234,328 | 30,922,705 | 44,405,638 | 99,045,060 | 63,452,154        | 30,222,714 | 33,229,440      |
| 消費者·販売業<br>者向販売           | 195,546,376                            | 58,250,228  | 50,666,198 | 4,968,510  | 18,434,781 | 39,318,268 | 23,908,391        | 13,721,592 | 10,186,799      |
| 製造業者・輸入<br>業者への販売・<br>融通  | 151,644,777                            | 39,754,570  | 32,648,088 | 10,531,572 | 14,825,169 | 32,594,887 | 21,290,491        | 9,222,480  | 12,068,011      |
| 輸出                        | 33,586,134                             | 3,117,453   | 3,240      | 10,607,853 | 996,240    | 9,067,853  | 9,793,495         | 1,809,646  | 7,983,849       |
| 品種振替による<br>減量             | 286,775                                | 4,725       | 2,080      | 78,005     | 114,786    | 53,654     | 33,525            | 999        | 32,526          |
| 自家消費                      | 43,056                                 | 181         | 57         | -          | 2,676      | 701        | 39,441            | 22,027     | 17,414          |
| その他の払出量                   | 70,004,222                             | 25,924,298  | 2,914,665  | 4,736,765  | 10,031,986 | 18,009,697 | 8,386,811         | 5,445,970  | 2,940,841       |
| 年末在庫                      | 3,996,831                              | 1,091,941   | 428,161    | 325,629    | 744,631    | 693,875    | 712,594           | 413,131    | 299,463         |

注:  $P \cdot P = \mathcal{I}$ ロパン・ $\mathcal{I}$ ロピレン、 $P \cdot B = \mathcal{I}$ ロパン・ブタン、 $\mathcal{I}$ ロピレン・ブチレン等  $\mathcal{I}$ ロパン、 $\mathcal{I}$ ロピレンを主成分とするもの。  $B \cdot B = \mathcal{I}$ タン・ブチレンを主成分とするもの。

(単位:kl、アスファルト以降:t/Unit: kl, from Asphalt onward is ton)

| 潤滑油                | アスファルト    | グリース    | パラフィン        | 液化石油ガス     | ζ          |           | 液化天然ガス     | Category  |
|--------------------|-----------|---------|--------------|------------|------------|-----------|------------|---|
| Lubricating<br>Oil | Asphalt   | Grease  | Paraffin Wax | LPG        | P•P, P•B   | В•В       | LNG        |   |
| 297,917            | 53,084    | 8,248   | 11,536       | 1,256,579  | 833,062    | 423,517   | 90,340     | Inventory at Start of Year                                  |
| 6,763,303          | 4,378,004 | 109,857 | 197,052      | 31,540,963 | 23,106,876 | 8,434,087 | 73,199,382 | Total Receipts  |
| 2,822,368          | 1,988,973 | 58,078  | 118,653      | 5,558,238  | 3,187,022  | 2,371,216 | _          | Production Division   |
| 238,904            | 22,274    | 1,954   | 10,622       | 10,785,634 | 8,868,825  | 1,916,809 | 71,128,706 | Imports   |
| 2,127,777          | 1,788,795 | 21,792  | 57,064       | 9,856,269  | 6,736,800  | 3,119,469 | 41,280     | Purchase or Loans from<br>Manufacturers and Importers       |
| 59,865             | 27,369    | 1,251   | 6,359        | 1,751,954  | 1,365,582  | 386,372   | 1,350,776  | Purchase from Wholesalers<br>and Retailers                  |
| 294                | 144       | 7,728   | -            | 52,543     | 63         | 52,480    | 2,097      | Increase in Quantity by<br>Conversion to Another<br>Product |
| -                  | -         | -       | -            | -          | -          | -         | -          | Return from Petrochemical<br>Industry                       |
| 1,514,095          | 550,449   | 19,054  | 4,354        | 3,536,325  | 2,948,584  | 587,741   | 676,523    | Other Received  |
| 6,761,255          | 4,373,905 | 109,212 | 196,306      | 31,425,492 | 23,010,478 | 8,415,014 | 73,203,013 | Total Shipments   |
| 2,301,820          | 2,520,131 | 57,919  | 51,717       | 14,561,071 | 10,558,817 | 4,002,254 | 71,864,891 | Sales to Consumers,<br>Wholesalers and Retailers            |
| 2,029,859          | 1,279,191 | 13,885  | 104,261      | 10,146,424 | 7,898,924  | 2,247,500 | 1,093,197  | Sales or Loans to<br>Manufacturers and Importers            |
| 843,884            | 53,950    | 863     | 34,932       | 171,786    | 149,275    | 22,511    | _          | Exports   |
| 7,872              | -         | -       | 1            | 54,587     | 54,577     | 10        | -          | Decrease in Quantity by<br>Conversion to Another<br>Product |
| 69,196             | 8         | 2       | -            | -          | -          | _         | 874        | Own Consumption   |
| 1,508,624          | 520,625   | 36,543  | 5,395        | 6,491,624  | 4,348,885  | 2,142,739 | 244,051    | Other Shipments   |
| 299,965            | 57,183    | 8,893   | 12,282       | 1,372,050  | 929,460    | 442,590   | 86,709     | Inventory at End of Year                                    |

Note : P•P is Propane •Propylene; P•B is Propane •Butane ; B•B is Butane •Butylene.

(3)石油製品国内向月別販売 / Domestic Sales of Petroleum Products by Month

|              | .                                      |            |            |           |            |            |                   |            |                 |
|--------------|--|------------|------------|-----------|------------|------------|-------------------|------------|-----------------|
| 年・期・月        | 燃料油計                                   | ガソリン       | ナフサ        | ジェット      | 灯油         | 軽油         | 重油                |            |                 |
|              |  |            |            | 燃料油       |            |            |                   | A重油        | B·C重油           |
|              | Total of Main<br>Petroleum<br>Products | Gasoline   | Naphtha    | Jet Fuel  | Kerosene   | Gas Oil    | Fuel Oil<br>Total | Fuel Oil A | Fuel Oil<br>B•C |
| 平成 27年       | 182,014,050                            | 53,112,961 | 46,560,289 | 5,488,280 | 15,878,391 | 33,665,441 | 27,308,688        | 11,832,352 | 15,476,336      |
| 28           | 178,298,683                            | 52,848,598 | 44,614,100 | 5,326,982 | 16,343,209 | 33,371,681 | 25,794,113        | 12,169,972 | 13,624,141      |
| 29           | 175,599,497                            | 51,903,928 | 45,947,615 | 5,243,298 | 16,666,384 | 33,664,038 | 22,174,234        | 11,516,821 | 10,657,413      |
| 30           | 169,778,881                            | 50,999,119 | 43,329,516 | 4,848,157 | 15,357,622 | 33,851,517 | 21,392,950        | 11,364,175 | 10,028,775      |
| 令和 1         | 165,316,129                            | 49,651,370 | 43,768,988 | 5,198,787 | 14,354,693 | 33,977,052 | 18,365,239        | 10,620,746 | 7,744,493       |
| 平成 30年度      | 167,746,213                            | 50,624,906 | 43,909,783 | 4,972,387 | 14,533,663 | 33,803,204 | 19,902,270        | 11,066,564 | 8,835,706       |
| 令和 1         | 161,631,218                            | 49,107,276 | 42,549,631 | 5,146,212 | 13,621,401 | 33,657,000 | 17,549,698        | 10,155,858 | 7,393,840       |
| 平成 31年 1~ 3月 | 44,946,915                             | 11,822,426 | 11,662,908 | 1,211,364 | 6,418,727  | 8,357,015  | 5,474,475         | 3,322,444  | 2,152,031       |
| 4∼ 6         | 37,881,102                             | 11,996,875 | 10,239,511 | 1,306,771 | 2,032,369  | 8,265,037  | 4,040,539         | 2,391,767  | 1,648,772       |
| 令和 1年 7~ 9   | 39,545,104                             | 13,483,276 | 10,551,241 | 1,364,610 | 1,507,344  | 8,608,563  | 4,030,070         | 2,163,858  | 1,866,212       |
| 10~12        | 42,943,008                             | 12,348,793 | 11,315,328 | 1,316,042 | 4,396,253  | 8,746,437  | 4,820,155         | 2,742,677  | 2,077,478       |
| 令和 2年 1~ 3月  | 41,262,004                             | 11,278,332 | 10,443,551 | 1,158,789 | 5,685,435  | 8,036,963  | 4,658,934         | 2,857,556  | 1,801,378       |
| 平成 31年 1月    | 15,455,449                             | 3,920,964  | 4,016,603  | 317,837   | 2,634,801  | 2,657,628  | 1,907,616         | 1,203,363  | 704,253         |
| 2            | 14,783,267                             | 3,790,393  | 3,776,159  | 386,397   | 2,244,877  | 2,708,355  | 1,877,086         | 1,103,762  | 773,324         |
| 3            | 14,708,199                             | 4,111,069  | 3,870,146  | 507,130   | 1,539,049  | 2,991,032  | 1,689,773         | 1,015,319  | 674,454         |
| 4            | 13,445,438                             | 4,095,181  | 3,488,425  | 440,672   | 1,108,024  | 2,773,142  | 1,539,994         | 934,530    | 605,464         |
| 令和 1年 5      | 12,148,685                             | 3,994,802  | 3,379,537  | 409,717   | 442,772    | 2,697,980  | 1,223,877         | 727,555    | 496,322         |
| 6            | 12,286,979                             | 3,906,892  | 3,371,549  | 456,382   | 481,573    | 2,793,915  | 1,276,668         | 729,682    | 546,986         |
| 7            | 12,978,957                             | 4,299,077  | 3,538,474  | 469,813   | 396,351    | 2,895,704  | 1,379,538         | 769,667    | 609,871         |
| 8            | 13,454,053                             | 4,816,185  | 3,642,156  | 427,232   | 426,220    | 2,828,669  | 1,313,591         | 701,281    | 612,310         |
| 9            | 13,112,094                             | 4,368,014  | 3,370,611  | 467,565   | 684,773    | 2,884,190  | 1,336,941         | 692,910    | 644,031         |
| 10           | 13,067,119                             | 3,943,240  | 3,592,745  | 435,094   | 710,459    | 2,895,600  | 1,489,981         | 794,741    | 695,240         |
| 11           | 13,908,228                             | 4,027,292  | 3,736,572  | 431,398   | 1,354,699  | 2,835,749  | 1,522,518         | 856,084    | 666,434         |
| 12           | 15,967,661                             | 4,378,261  | 3,986,011  | 449,550   | 2,331,095  | 3,015,088  | 1,807,656         | 1,091,852  | 715,804         |
| 令和 2年 1月     | 13,927,721                             | 3,735,800  | 3,741,589  | 388,052   | 2,117,978  | 2,413,994  | 1,530,308         | 911,651    | 618,657         |
| 2            | 14,252,643                             | 3,776,520  | 3,578,577  | 372,469   | 2,066,032  | 2,742,847  | 1,716,198         | 1,049,380  | 666,818         |
| 3            | 13,081,640                             | 3,766,012  | 3,123,385  | 398,268   | 1,501,425  | 2,880,122  | 1,412,428         | 896,525    | 515,903         |

注: P・P=プロパン・プロピレン、P・B=プロパン・ブタン、プロピレン・ブチレン等プロパン、プロピレンを主成分とするもの。 B・B=ブタン・ブチレンを主成分とするもの。

(単位:kl、アスファルト以降:t/Unit:kl, from Asphalt onward is ton)

| 潤滑油                | アスファルト    | グリース   | パラフィン        | 液化石油ガ      |           | -         | 液化天然ガス     | Year,              |
|--------------------|-----------|--------|--------------|------------|-----------|-----------|------------|--------------------|
|                    |           |        |              |            | P•P, P•B  | В•В       |            | Quarter<br>& Month |
| Lubricating<br>Oil | Asphalt   | Grease | Paraffin Wax | LPG        |           |           | LNG        |                    |
| 1,477,918          | 2,018,554 | 60,985 | 43,415       | 13,002,909 | 9,790,049 | 3,212,860 | 80,551,539 | C.Y. 2015          |
| 1,420,884          | 1,910,993 | 59,783 | 40,594       | 12,457,850 | 9,653,367 | 2,804,483 | 79,149,839 | C.Y. 2016          |
| 1,407,901          | 1,871,905 | 55,482 | 38,445       | 12,595,523 | 9,820,786 | 2,774,737 | 79,921,726 | C.Y. 2017          |
| 1,562,538          | 1,982,356 | 54,123 | 43,858       | 11,961,198 | 9,723,578 | 2,237,620 | 78,479,838 | C.Y. 2018          |
| 1,578,055          | 1,872,588 | 48,606 | 43,514       | 10,850,618 | 9,275,370 | 1,575,248 | 72,762,396 | C.Y. 2019          |
|                    |           |        |              |            |           |           |            |                    |
| 1,589,505          | 2,053,565 | 53,577 | 42,608       | 11,805,348 | 9,671,286 | 2,134,062 | 76,468,951 | F.Y. 2018          |
| 1,547,761          | 1,810,582 | 48,761 | 45,181       | 10,376,103 | 9,054,639 | 1,321,464 | 71,566,032 | F.Y. 2019          |
|                    |           |        |              |            |           |           |            |                    |
| 403,733            | 560,164   | 11,824 | 9,843        | 3,464,677  | 2,988,061 | 476,616   | 21,157,671 | Q1 2019            |
| 388,142            | 373,684   | 12,254 | 11,120       | 2,557,459  | 2,143,570 | 413,889   | 15,377,352 | Q2                 |
| 388,893            | 437,597   | 12,331 | 11,955       | 2,109,458  | 1,731,852 | 377,606   | 18,121,979 | Q3                 |
| 397,287            | 501,143   | 12,197 | 10,596       | 2,719,024  | 2,411,887 | 307,137   | 18,105,394 | Q4                 |
| 373,439            | 498,158   | 11,979 | 11,510       | 2,990,162  | 2,767,330 | 222,832   | 19,961,307 | Q1 2020            |
|                    |           |        |              |            |           |           |            |                    |
| 129,997            | 184,123   | 3,792  | 3,015        | 1,213,993  | 1,038,313 | 175,680   | 7,578,534  | Jan. 2019          |
| 131,278            | 169,436   | 3,888  | 3,313        | 1,172,967  | 1,016,664 | 156,303   | 6,957,096  | Feb.               |
| 142,458            | 206,605   | 4,144  | 3,515        | 1,077,717  | 933,084   | 144,633   | 6,622,041  | Mar.               |
| 127,602            | 138,753   | 4,068  | 4,674        | 933,149    | 790,390   | 142,759   | 5,240,802  | Apr.               |
| 134,478            | 140,609   | 4,191  | 3,258        | 926,149    | 753,504   | 172,645   | 5,437,467  | May                |
| 126,062            | 94,322    | 3,995  | 3,188        | 698,161    | 599,676   | 98,485    | 4,699,083  | Jun.               |
| 132,798            | 129,632   | 4,529  | 4,943        | 792,012    | 627,063   | 164,949   | 6,243,429  | Jul.               |
| 116,512            | 137,051   | 3,737  | 3,476        | 681,383    | 561,084   | 120,299   | 5,757,676  | Aug.               |
| 139,583            | 170,914   | 4,065  | 3,536        | 636,063    | 543,705   | 92,358    | 6,120,874  | Sep.               |
| 113,935            | 156,606   | 4,216  | 3,928        | 749,045    | 632,287   | 116,758   | 5,890,844  | Oct.               |
| 160,987            | 178,145   | 4,026  | 3,415        | 879,681    | 763,113   | 116,568   | 5,672,695  | Nov.               |
| 122,365            | 166,392   | 3,955  | 3,253        | 1,090,298  | 1,016,487 | 73,811    | 6,541,855  | Dec.               |
|                    |           |        |              |            |           |           |            |                    |
| 128,237            | 159,295   | 3,787  | 3,394        | 990,738    | 917,153   | 73,585    | 7,090,239  | Jan. 2020          |
| 120,394            | 162,432   | 3,901  | 4,250        | 1,019,270  | 943,979   | 75,291    | 6,461,295  | Feb.               |
| 124,808            | 176,431   | 4,291  | 3,866        | 980,154    | 906,198   | 73,956    | 6,409,773  | Mar.               |

Note: P•P is Propane•Propylene; P•B is Propane•Butane; B•B is Butane•Butylene.

## (4)石油製品の輸出入 / Import and Export of Petroleum Products

①月別輸入 / Import by Month

| 年•期•月        | 燃料油計                                   | ガソリン               | ナフサ        | ジェット                            | 灯油                    | 軽油                  | 重油                     |                    |                        |
|--------------|--|--------------------|------------|---------------------------------|-----------------------|---------------------|------------------------|--------------------|------------------------|
| 1 /24 /4     | 7200-1 FIME [1]                        | ,.,, <b>,</b>      | , , ,      | 燃料油                             | No. 1 Heet            | 177 1144            | 프                      | A重油                | B•C重油                  |
|              | Total of Main<br>Petroleum<br>Products | Gasoline           | Naphtha    | Jet Fuel                        | Kerosene              | Gas Oil             | Fuel Oil<br>Total      | Fuel Oil A         | Fuel Oil<br>B•C        |
| 平成 27年       | (644,481)<br>36,034,801                | 1,262,984          | 28,580,005 | (386,442)<br>260,623            | (49,567)<br>1,245,077 | (4,981)<br>459,366  | (203,491)<br>4,226,746 | 36,215             | (203,491)<br>4,190,531 |
| 28           | (526,964)<br>30,550,351                | 863,720            | 25,534,148 | (361,266)<br>225,079            | (119,800)<br>775,196  | (12,070)<br>628,756 | (33,828)<br>2,523,452  | 41,465             | (33,828)<br>2,481,987  |
| 29           | (1,100,596)<br>33,510,425              | 983,829            | 28,277,414 | (1,054,676)<br>313,850          | 1,418,361             | (18,422)<br>322,897 | (27,498)<br>2,194,074  | 77,316             | (27,498)<br>2,116,758  |
| 30           | (1,461,081)<br>36,211,123              | (137)<br>2,092,508 | 28,329,187 | (1,434,046)<br>335,557          | 2,158,301             | (10,479)<br>725,308 | (16,419)<br>2,570,262  | (200)<br>71,561    | (16,219)<br>2,498,701  |
| 令和 1         | (1,142,896)<br>31,720,740              | 2,306,235          | 25,968,884 | (1,058,274)<br>240,422          | 1,692,406             | 707,459             | (84,622)<br>805,334    | (2,650)<br>114,834 | (81,972)<br>690,500    |
| 平成 30年度      | (1,243,992)<br>34,157,687              | (137)<br>2,137,761 | 27,288,359 | (1,207,207)<br>303,846          | 1,790,346             | (10,479)<br>656,735 | (26,169)<br>1,980,640  | (2,850)<br>81,917  | (23,319)<br>1,898,723  |
| 令和 1         | (1,265,351)<br>32,033,147              | 2,469,574          | 26,416,408 | (1,184,621)<br>209,539          | 1,560,934             | (5,858)<br>796,658  | (74,872)<br>580,034    | 123,099            | (74,872)<br>456,935    |
| 平成 31年 1~ 3月 | (373,451)<br>7,981,816                 | 384,075            | 6,139,178  | (363,701)<br>85,346             | 884,505               | 172,079             | (9,750)<br>316,633     | (2,650)<br>22,219  | (7,100)<br>294,414     |
| 4∼ 6         | (236,722)<br>7,341,751                 | 390,417            | 6,496,739  | (163,557)<br>53,446             | 26,570                | 129,300             | (73,165)<br>245,279    | 22,814             | (73,165)<br>222,465    |
| 令和 1年 7~ 9   | (133,337)<br>7,453,599                 | 774,458            | 6,256,246  | (131,697)<br>5,490              | 106,478               | 112,662             | (1,640)<br>198,265     | 41,179             | (1,640)<br>157,086     |
| 10~12        | (399,386)<br>8,943,574                 | 757,285            | 7,076,721  | (399,319)<br>96,140             | 674,853               | 293,418             | (67)<br>45,157         | 28,622             | (67)<br>16,535         |
| 令和 2年 1~ 3月  | (495,906)<br>8,294,223                 | 547,414            | 6,586,702  | (490,048)<br>54,463             | 753,033               | (5,858)<br>261,278  | 91,333                 | 30,484             | 60,849                 |
| 平成 31年 1月    | (65,559)<br>2,923,042                  | 121,789            | 2,137,390  | (55,809)<br>19,872              | 432,491               | 28,267              | (9,750)<br>183,233     | (2,650)<br>16,249  | (7,100)<br>166,984     |
| 2            | (227,894)<br>2,734,127                 | 135,982            | 2,005,109  | (227,894)<br>59,614             | 403,214               | 60,493              | 69,715                 | -                  | 69,715                 |
| 3            | (79,998)<br>2,324,647                  | 126,304            | 1,996,679  | (79,998)<br>5,860               | 48,800                | 83,319              | 63,685                 | 5,970              | 57,715                 |
| 4            | (38,743)<br>2,639,547                  | 93,325             | 2,382,312  | (31,665)<br>47,540              | 5,496                 | 20,088              | (7,078)<br>90,786      | -                  | (7,078)<br>90,786      |
| 令和 1年 5      | (139,791)<br>2,469,571                 | 122,502            | 2,272,772  | (100,139)                       | 11,015                | 46,633              | (39,652)<br>16,649     | 12,126             | (39,652)<br>4,523      |
| 6            | (58,188)<br>2,232,633                  | 174,590            | 1,841,655  | (31,753)<br>5,906               | 10,059                | 62,579              | (26,435)<br>137,844    | 10,688             | (26,435)<br>127,156    |
| 7            | 2,494,422<br>(83,040)                  | 257,356            | 2,188,752  | (81,700)                        | 4,992                 | 24,859              | 18,463<br>(1,340)      | 17,370             | 1,093<br>(1,340)       |
| 8            | 2,755,866<br>(50,297)                  | 332,030            | 2,326,440  | 5,490<br>(49,997)               | 12,829                | 62,728              | 16,349<br>(300)        | 11,857             | 4,492<br>(300)         |
| 9            | 2,203,311<br>(149,448)                 | 185,072            | 1,741,054  | (149,448)                       | 88,657                | 25,075              | 163,453                | 11,952             | 151,501                |
| 10           | 2,863,847<br>(99,943)                  | 325,129            | 2,363,916  | (99,943)                        | 69,629                | 93,691              | 11,482                 | 11,482             | _                      |
| 11           | 2,787,392<br>(149,995)                 | 189,620            | 2,233,922  | (99,943)<br>47,220<br>(149,928) | 200,193               | 110,464             | 5,973<br>(67)          | 5,973              | (67)                   |
| 12           | 3,292,335                              | 242,536            | 2,478,883  | 48,920                          | 405,031               | 89,263              | 27,702                 | 11,167             | 16,535                 |
| 令和 2年 1月     | (177,975)<br>3,176,456                 | 147,106            | 2,503,400  | (172,117)<br>-                  | 381,810               | (5,858)<br>87,406   | 56,734                 | 12,247             | 44,487                 |
| 2            | (238,386)<br>2,639,543                 | 205,948            | 2,010,070  | (238,386)<br>48,850             | 279,995               | 82,214              | 12,466                 | 5,974              | 6,492                  |
| 3            | (79,545)<br>2,478,224                  | 194,360            | 2,073,232  | (79,545)<br>5,613               | 91,228                | 91,658              | 22,133                 | 12,263             | 9,870                  |

注1:()はボンド扱い輸入製品で外数である。

注2:  $P \cdot P = \mathcal{I}$ ロパン・ $\mathcal{I}$ ロピレン、 $P \cdot B = \mathcal{I}$ ロパン・ブタン、 $\mathcal{I}$ ロピレン・ブチレン等 $\mathcal{I}$ ロパン、 $\mathcal{I}$ ロピレンを主成分とするもの。  $B \cdot B = \mathcal{I}$ タン・ブチレンを主成分とするもの。

(単位:kl、アスファルト以降:t/Unit:kl, from Asphalt onward is ton)

|                     |         |        | (単位:kl、      | アスファルト以    | 降:t/Unit:kl,  | from Asphalt | onward is ton) |                  |
|---------------------|---------|--------|--------------|------------|---------------|--------------|----------------|------------------|
| 潤滑油                 | アスファルト  | グリース   | パラフィン        | 液化石油ガ      | ス<br>P•P, P•B | B•B          | 液化天然ガス         | Year,<br>Quarter |
| Lubricating<br>Oil  | Asphalt | Grease | Paraffin Wax | LPG        |               |              | LNG            | & Month          |
| (13,846)            |         |        |              |            |               |              |                |                  |
| 140,797             | 75,650  | 1,005  | 16,085       | 10,782,081 | 8,744,735     | 2,037,346    | 80,994,094     | C.Y. 2015        |
| (14,827)<br>160,437 | 91,652  | 1,213  | 19,747       | 10,650,255 | 8,593,536     | 2,056,719    | 79,210,091     | C.Y. 2016        |
| (17,511)<br>173,087 | 91,593  | 1,226  | 19,068       | 10,663,735 | 8,997,515     | 1,666,220    | 79,594,758     | C.Y. 2017        |
| (16,182)<br>225,524 | 69,534  | 1,711  | 15,103       | 10,919,571 | 9,103,028     | 1,816,543    | 77,892,517     | C.Y. 2018        |
| (18,654)<br>235,247 | 44,425  | 1,817  | 11,871       | 10,762,268 | 8,831,688     | 1,930,580    | 72,221,502     | C.Y. 2019        |
| (16,222)<br>228,528 | 60,505  | 1,632  | 14,600       | 10,793,683 | 8,977,380     | 1,816,303    | 75,893,420     | F.Y. 2018        |
| (17,424)<br>238,904 | 22,274  | 1,954  | 10,622       | 10,785,634 | 8,868,825     | 1,916,809    | 71,128,706     | F.Y. 2019        |
| (5,175)<br>53,279   | 27,138  | 327    | 3,888        | 2,912,041  | 2,485,447     | 426,594      | 20,985,935     | Q1 2019          |
| (3,980)<br>63,565   | 4,114   | 475    | 3,179        | 2,571,744  | 2,141,556     | 430,188      | 15,255,487     | Q2               |
| (4,317)<br>50,913   | 2,054   | 592    | 3,699        | 2,660,642  | 2,136,909     | 523,733      | 18,003,955     | Q3               |
| (5,182)<br>67,490   | 11,119  | 423    | 1,105        | 2,617,841  | 2,067,776     | 550,065      | 17,976,125     | Q4               |
| (3,945)<br>56,936   | 4,987   | 464    | 2,639        | 2,935,407  | 2,522,584     | 412,823      | 19,893,139     | Q1 2020          |
| (2,942)<br>15,541   | 19,032  | 110    | 2,301        | 1,048,073  | 872,396       | 175,677      | 7,510,854      | Jan. 2019        |
| (1,042)<br>21,968   | 7,077   | 117    | 404          | 1,218,165  | 1,083,242     | 134,923      | 6,900,333      | Feb.             |
| (1,191)<br>15,770   | 1,029   | 100    | 1,183        | 645,803    | 529,809       | 115,994      | 6,574,748      | Mar.             |
| (1,893)<br>13,716   | 1,035   | 85     | 500          | 742,192    | 602,637       | 139,555      | 5,193,966      | Apr.             |
| 23,410              | 2,058   | 249    | 47           | 979,953    | 816,151       | 163,802      | 5,405,057      | May              |
| (2,087)<br>26,439   | 1,021   | 141    | 2,632        | 849,599    | 722,768       | 126,831      | 4,656,464      | Jun.             |
| (1,394)<br>14,244   | 1,032   | 157    | 2,117        | 830,279    | 670,655       | 159,624      | 6,208,121      | Jul.             |
| (1,193)<br>18,840   | -       | 148    | 710          | 1,084,916  | 881,567       | 203,349      | 5,713,662      | Aug.             |
| (1,730)<br>17,829   | 1,022   | 287    | 872          | 745,447    | 584,687       | 160,760      | 6,082,172      | Sep.             |
| (1,639)<br>21,075   | 5,040   | 150    | 443          | 689,685    | 544,256       | 145,429      | 5,846,147      | Oct.             |
| (2,147)<br>25,191   | 5,058   | 118    | 339          | 762,471    | 576,830       | 185,641      | 5,635,256      | Nov.             |
| (1,396)<br>21,224   | 1,021   | 155    | 323          | 1,165,685  | 946,690       | 218,995      | 6,494,722      | Dec.             |
| (1,095)<br>20,046   | 2,042   | 102    | 1,509        | 1,044,978  | 866,424       | 178,554      | 7,015,347      | Jan. 2020        |
| (1,772)<br>17,782   | 1,935   | 142    | 227          | 862,734    | 726,075       | 136,659      | 6,525,921      | Feb.             |
| (1,078)<br>19,108   | 1,010   | 220    | 903          | 1,027,695  | 930,085       | 97,610       | 6,351,871      | Mar.             |

Note1: The amount of parenthesis is that for bonded imports and not included in amounts just below.

Note2: P•P is Propane•Propylene; P•B is Propane•Butane; B•B is Butane•Butylene.

| <u> </u>               | 燃料油<br>合計                                 |            |                              |   | •            |                |                         |                   |                      |                         |
|------------------------|---|------------|------------------------------|---|--------------|----------------|-------------------------|-------------------|----------------------|-------------------------|
|                        |   | アジア        |                              |   |              |                |                         |                   |                      |                         |
| 年•期•月                  | Total of<br>Main<br>Petroleum<br>Products | Asia       | 大韓民国<br>Republic of<br>Korea | 中華人民<br>共和国<br>People's<br>Republic of<br>China | 台湾<br>Taiwan | タイ<br>Thailand | シンガ<br>ポール<br>Singapore | マレーシア<br>Malaysia | フィリピン<br>Philippines | インド<br>ネシア<br>Indonesia |
| 平成27年                  |   | 29,942,018 | 8,629,689                    | 182,052   | 25,969       | 465,871        | 843,736                 | 2,356,368         | 32,700               | 330,906                 |
| 28<br>29               |   | 26,075,816 | 6,425,748                    | 138,822   | 13,180       | 128,692        | 1,296,810               | 1,034,506         | _                    | 238,837                 |
| 30                     |   | 28,227,428 | 6,208,689                    | 66,507  | _            | 272,408        | 990,194                 | 824,663           | _                    | 153,942                 |
| 令和 1                   |   | 30,654,347 | 8,903,065                    | 368,401   | 286,590      | 275,795        | 994,645<br>336,369      | 1,025,541         | _                    | 27,528<br>15,768        |
| 11 1/h 1               | 31,720,740                                | 25,775,780 | 7,973,868                    | 540,025   | 280,590      | 195,369        | 330,309                 | 473,681           | _                    | 15,708                  |
| 平成30年度                 | 34,157,687                                | 28,751,797 | 8,215,667                    | 309,590   | _            | 237,417        | 767,628                 | 892,226           | _                    | 8,827                   |
| 令和 1                   | 32,033,147                                | 25,862,954 | 8,205,203                    | 639,360   | 369,029      | 195,369        | 221,073                 | 419,087           | _                    | 15,768                  |
| 平成31年 1~ 3月            | 7,981,816                                 | 6,355,266  | 2,077,323                    | 70,712  |              | _              | 162,610                 | 166,584           | _                    |                         |
| 4~ 6                   | 7,341,751                                 | 5,773,509  | 1,807,361                    | 88,626  | 81,164       | -              | 43,123                  | 171,398           | _                    | 15,768                  |
| 令和 1年 7~ 9<br>10~12    | 7,453,599                                 | 6,585,017  | 1,936,771                    | 108,279   | 163,206      | 142,965        | 46,158                  | 111,857           | _                    | _                       |
| ↑ 10~12<br>令和 2年 1~ 3月 | 8,943,574                                 | 7,061,988  | 2,152,413                    | 272,408   | 42,220       | 52,404         | 84,478                  | 23,842            | _                    | _                       |
| ¬和 2中 1~ 3月            | 8,294,223                                 | 6,442,440  | 2,308,658                    | 170,047   | 82,439       | _              | 47,314                  | 111,990           | _                    | _                       |
| 平成31年 1月               | 2,923,042                                 | 2,391,735  | 835,624                      | 18,378  | _            | _              | 128,085                 | 62,250            | _                    | -                       |
| 2                      | 2,734,127                                 | 2,270,065  | 794,919                      | 52,334  | _            | _              | 34,525                  | _                 | _                    | _                       |
| 3                      | 2,324,647                                 | 1,693,466  | 446,780                      | _   | _            | _              | _                       | 104,334           | _                    | _                       |
| 4                      | 2,639,547                                 | 1,878,006  | 627,728                      | 62,346  | _            | _              | 43,123                  | 17,490            | _                    | 15,768                  |
| 令和 1年 5                | 2,469,571                                 | 1,946,070  | 630,993                      | 6,502   | _            | _              | _                       | 31,945            | _                    | _                       |
| 6                      | 2,232,633                                 | 1,949,433  | 548,640                      | 19,778  | 81,164       | -              | -                       | 121,963           | _                    | _                       |
| (                      | 2,494,422                                 | 2,220,686  | 621,691                      | 6,514   | 42,672       | 49,944         | 46,158                  | -                 | _                    | _                       |
| 8                      | 2,755,866                                 |            | 696,372                      | 54,084  | 42,333       | 93,021         | _                       | 15,497            | _                    | _                       |
| 9                      | 2,203,311                                 | 1,929,060  | 618,708                      | 47,681  | 78,201       | _              | -                       | 96,360            | _                    | _                       |
| 10                     | 2,863,847                                 | 2,444,779  | 579,831                      | 87,931  | 42,220       |                | 84,478                  | 17,127            | _                    | _                       |
| 11<br>12               | 2,787,392                                 | 2,204,833  | 716,398                      | 47,535  | _            | 52,404         | _                       | - 0.715           | _                    | _                       |
| 令和 2年 1月               | 3,292,335                                 | 2,412,376  | 856,184                      | 136,942   | - 00 400     | -              | 47.014                  | 6,715             | _                    | _                       |
|                        | 3,176,456                                 |            | 833,478                      | 157.000   | 82,439       | -              | 47,314                  | 39,771            | _                    | _                       |
| 2<br>3                 | 2,639,543                                 | 2,172,805  | 863,321                      | 157,200   | _            | _              | _                       | 31,791            | _                    | _                       |
| <u> </u>               | 2,478,224                                 | 1,817,976  | 611,859                      | 12,847  | _            |                | _                       | 40,428            | _                    |                         |

|             |                        |                    |                      |                  |                     |                |                   |               |                 | $\longrightarrow$      |
|-------------|------------------------|--------------------|----------------------|------------------|---------------------|----------------|-------------------|---------------|-----------------|------------------------|
|             | 燃料油(つつ                 | づき)                |                      |                  |                     |                |                   |               |                 |                        |
|             | ヨーロッパ                  |                    |                      |                  |                     |                |                   |               |                 |                        |
| 年·期·月       | Europe                 | ノルウェー<br>Norway    | スウェー<br>デン<br>Sweden | デンマーク<br>Denmark | オランダ<br>Netherlands | フランス<br>France | スペイン<br>Spain     | イタリア<br>Italy | ポーランド<br>Poland | ロシア<br>Russia          |
| 平成27年       | 3,487,387              | 431,592            | 23                   |                  | 40,537              | 37,088         | 272,082           | 24,447        | -               | 2,581,681              |
| 28<br>29    | 3,020,886              | 460,082            | 68,133               |                  | 40,653              | _              | 150,754           | 33,534        | 16              | 2,188,236              |
| 30          | 3,258,585<br>2,994,489 | 242,010<br>305,491 | _                    | 38,887           | 118,421<br>279,931  | _              | 125,377<br>89,484 | _             | -<br>31         | 2,625,574<br>2,197,537 |
| 令和 1        | 2,394,469              | 421,693            | _                    | _                | 219,931             | _              | 290,240           | _             | 31              | 1,506,894              |
|             |                        |                    |                      |                  |                     |                |                   |               |                 |                        |
| 平成30年度      | 2,563,521              | 394,821            | _                    | _                | 199,396             | _              | _                 | _             | 47              | 1,897,120              |
| 令和 1        | 2,060,973              | 173,532            | _                    | -                | _                   | _              | 290,240           | _             | 15              | 1,514,932              |
| 平成31年 1~ 3月 | 607,091                | 248,161            | _                    | _                | _                   | _              | _                 | _             | 16              | 358,914                |
| 4∼ 6        | 413,976                | 65,063             |                      | -                | -                   | _              | -                 | _             | _               | 348,913                |
| 令和 1年 7~ 9  | 472,613                | _                  | _                    | _                | _                   | _              | 76,374            | _             | 15              | 396,224                |
| 10~12       | 807,432                | 108,469            | _                    | -                | _                   | _              | 213,866           | _             | _               | 402,843                |
| 令和 2年 1~ 3月 | 366,952                | _                  | _                    | _                | _                   | _              | _                 | _             | _               | 366,952                |
| 平成31年 1月    | 264,018                | 118,681            | _                    | _                | _                   | _              | _                 | _             | _               | 145,337                |
| 2           | 96,383                 | -                  | _                    | _                | _                   | _              | _                 | _             | 16              | 96,367                 |
| 3           | 246,690                | 129,480            | _                    | _                | _                   | _              | _                 | _             | _               | 117,210                |
| 4           | 192,690                | _                  | _                    | _                | _                   | -              | _                 | _             | _               | 192,690                |
| 令和 1年 5     | 134,701                | 65,063             | _                    | _                | _                   | _              | _                 | _             | _               | 69,638                 |
| 6           | 86,585                 | _                  | _                    | _                | _                   | _              | _                 | _             | _               | 86,585                 |
| 8           | 131,046                | _                  | _                    | _                | _                   | _              | -                 | _             | _               | 131,046                |
| 9           | 195,290                | _                  | _                    | _                | _                   | _              | 19,991<br>56,383  | _             | 15<br>-         | 175,284                |
| 10          | 146,277<br>209,249     | _                  | _                    | _                | _                   | _              | 75,225            | _             | _               | 89,894<br>102,726      |
| 11          | 380,349                | 42,709             | _                    | _                | _                   | _              | 138,641           | _             | _               | 148,043                |
| 12          | 217,834                | 65,760             |                      | _                | _                   | _              | 150,041           | _             | _               | 152,074                |
| 令和 2年 1月    | 179,217                | -                  | _                    | _                | _                   | _              | _                 | _             | _               | 179,217                |
| 2           | 105,268                | _                  | _                    | _                | _                   | _              | _                 | _             | _               | 105,268                |
| 3           | 82,467                 | _                  | _                    | -                | _                   | _              | _                 | _             | _               | 82,467                 |

|              |                   |                    |             |                  |                                |                 |               |              |   |               | Year,              |
|--------------|-------------------|--------------------|-------------|------------------|--------------------------------|-----------------|---------------|--------------|---|---------------|--------------------|
| インド<br>India | パキスタン<br>Pakistan | スリランカ<br>Sri Lanka | イラン<br>Iran | バーレーン<br>Bahrain | サウジ<br>アラビア<br>Saudi<br>Arabia | クウェート<br>Kuwait | カタール<br>Qatar | オマーン<br>Oman | アラブ首長国<br>連邦<br>United Arab<br>Emirates | イエメン<br>Yemen | Quarter<br>& Month |
| 3,134,861    | 25,741            | -                  | _           | 715,760          | 3,796,482                      | 2,097,448       | 3,962,403     | _            | 3,301,681                               | 40,351        | C.Y. 2015          |
| 2,707,068    | 102,727           | _                  | 46,124      | 878,946          | 1,637,104                      | 2,290,665       | 4,486,791     | 15,649       | 4,634,147                               | _             | C.Y. 2016          |
| 3,566,930    | 151,822           | _                  | 47,297      | 922,658          | 2,433,902                      | 2,981,165       | 4,391,097     | -            | 5,216,154                               | _             | C.Y. 2017          |
| 1,877,785    | 75,598            | _                  | _           | 1,382,832        | 1,904,538                      | 1,982,056       | 5,729,861     | -            | 6,106,702                               | -             | C.Y. 2018          |
| 1,423,988    | 20,107            | -                  |             | 973,185          | 1,759,035                      | 1,671,365       | 4,840,238     | -            | 5,266,192                               | -             | C.Y. 2019          |
| 1,459,340    | 37,205            | _                  | -           | 1,279,025        | 1,811,950                      | 2,096,913       | 5,435,620     | _            | 6,200,389                               | _             | F.Y. 2018          |
| 1,841,461    | 34,932            | 8,772              |             | 829,761          | 1,500,624                      | 1,581,193       | 5,037,686     | -            | 4,963,636                               | -             | F.Y. 2019          |
| 350,159      | _                 | _                  | -           | 313,397          | 339,940                        | 378,107         | 1,224,393     | _            | 1,272,041                               | _             | Q1 2019            |
| 375,416      | _                 | _                  | _           | 63,598           | 281,828                        | 392,334         | 1,039,968     | _            | 1,412,925                               | _             | Q2                 |
| 189,885      | _                 | _                  | _           | 399,975          | 432,635                        | 564,927         | 1,285,806     | -            | 1,202,553                               | _             | Q3                 |
| 508,528      | 20,107            | _                  | _           | 196,215          | 704,632                        | 335,997         | 1,290,071     | -            | 1,378,673                               | _             | Q4                 |
| 767,632      | 14,825            | 8,772              | _           | 169,973          | 81,529                         | 287,935         | 1,421,841     | _            | 969,485                                 | _             | Q1 2020            |
| 80,136       | _                 | _                  | -           | 157,005          | 20,884                         | 116,026         | 366,534       | _            | 606,813                                 | _             | Jan. 2019          |
| 178,141      | _                 | _                  | _           | 71,065           | 79,860                         | 195,834         | 468,165       | _            | 395,222                                 | _             | Feb.               |
| 91,882       | _                 | _                  | _           | 85,327           | 239,196                        | 66,247          | 389,694       | _            | 270,006                                 | _             | Mar.               |
| 135,287      | -                 | _                  | _           | _                | 113,939                        | 84,578          | 396,404       | _            | 381,343                                 |               | Apr.               |
| 240,129      | _                 | _                  | _           | 14,476           | _                              | 109,621         | 303,063       | _            | 609,341                                 | _             | May                |
| _            | -                 | _                  | _           | 49,122           | 167,889                        | 198,135         | 340,501       | -            | 422,241                                 | -             | Jun.               |
| 19,917       | -                 | _                  | _           | 205,052          | 241,725                        | 76,449          | 556,672       | _            | 353,892                                 |               | Jul.               |
| 77,150       | _                 | _                  | _           | 115,851          | 69,067                         | 315,615         | 394,985       | _            | 561,296                                 | _             | Aug.               |
| 92,818       | -                 | _                  | _           | 79,072           | 121,843                        | 172,863         | 334,149       | _            | 287,365                                 |               | Sep.               |
| 151,980      | _                 | _                  | _           | 117,633          | 356,112                        | 14,650          | 482,265       | _            | 510,552                                 | _             | Oct.               |
| 117,774      | 20,107            | _                  | _           | 78,582           | 81,495                         | 113,559         | 409,762       | _            | 567,217                                 | _             | Nov.               |
| 238,774      | -                 | -                  | _           | _                | 267,025                        | 207,788         | 398,044       | _            | 300,904                                 | -             | Dec.               |
| 286,894      | 14,825            | -                  | _           | 169,973          | 13,994                         | 151,009         | 483,177       | -            | 328,785                                 | _             | Jan. 2020          |
| 272,948      | -                 | 8,772              | _           | -                | 39,159                         | 121,959         | 465,250       | _            | 212,405                                 | -             | Feb.               |
| 207,790      | _                 | _                  | _           | _                | 28,376                         | 14,967          | 473,414       | _            | 428,295                                 | _             | Mar.               |

|                |                | 北アメリカ            |   |                | 南アメリカ            |             | アフリカ      |                       |                  |               | Year,              |
|----------------|----------------|------------------|---|----------------|------------------|-------------|-----------|-----------------------|------------------|---------------|--------------------|
| ギリシャ<br>Greece | キプロス<br>Cyprus | North<br>America | アメリカ<br>合衆国<br>United<br>States of<br>America | メキシコ<br>Mexico | South<br>America | ペルー<br>Peru | Africa    | アルジェ<br>リア<br>Algeria | チュニジア<br>Tunisia | エジプト<br>Egypt | Quarter<br>& Month |
| 99,937         |                | 833,963          | 764,314                                       | 69,649         | 50,457           | 50,457      | 1,382,741 | 1,061,152             | 56,176           |               | C.Y. 2015          |
|                | 35,019         | 334,946          | 334,946                                       | _              | 281,383          | 281,383     | 407,857   | 298,124               | _                | ,             | C.Y. 2016          |
| 31,612         | 76,704         | 572,051          | 572,051                                       | -              | 193,514          | 193,514     | 617,057   | 617,057               | _                |               | C.Y. 2017          |
| 122,015        | -              | 1,236,171        | 1,104,165                                     | 132,006        | 391,362          | 391,362     | 482,442   | 159,613               | _                |               | C.Y. 2018          |
| 82,254         | _              | 1,804,378        | 1,504,576                                     | 299,802        | 506,857          | 506,857     | 505,917   | 345,615               |                  | 148,543       | C.Y. 2019          |
| 72,137         |                | 1,440,342        | 1,199,138                                     | 241,204        | 256,382          | 256,382     | 522,111   | 181,154               | _                | 322,402       | F.Y. 2018          |
| 82,254         | -              | 2,139,513        | 1,706,809                                     | 432,704        | 557,403          | 557,403     | 672,128   | 303,110               | -                | 357,259       | F.Y. 2019          |
| _              | _              | 479,963          | 370,765                                       | 109,198        | 51,309           | 51,309      | 194,170   | 144,857               | _                | 49.313        | Q1 2019            |
| _              | _              | 494,357          | 494,357                                       | _              | 200,959          | 200,959     | 221,181   | 160,709               | _                | 48,713        |                    |
| _              | _              | 197,479          | 197,479                                       | _              | 51,523           | 51,523      | 40,049    | 40,049                | _                | ´ –           | Q3                 |
| 82,254         | _              | 632,579          | 441,975                                       | 190,604        | 203,066          | 203,066     | 50,517    | _                     | _                | 50,517        |                    |
| _              | -              | 815,098          | 572,998                                       | 242,100        | 101,855          | 101,855     | 360,381   | 102,352               | -                | 258,029       | Q1 2020            |
| _              | _              | 52,359           | 52,359  | _              | _                | _           | 84,751    | 84,751                | _                | _             | Jan. 2019          |
| _              | _              | 223,658          | 223,658                                       | _              | 51,309           | 51,309      | 49,313    | ,                     | _                | 49,313        |                    |
| _              | _              | 203,946          | 94,748  | 109,198        | , –              | ,           | 60,106    | 60,106                | _                |               | Mar.               |
| _              | _              | 212,780          | 212,780                                       |                | 89,334           | 89,334      | 221,181   | 160,709               | _                | 48,713        | Apr.               |
| _              | _              | 166,620          | 166,620                                       | _              | 111,625          | 111,625     | _         | _                     | _                | _             | May                |
| _              | _              | 114,957          | 114,957                                       | _              | _                | _           | _         | _                     | _                | _             | Jun.               |
| _              | _              | 51,118           | 51,118  | _              | 51,523           | 51,523      | 40,049    | 40,049                | _                | _             | Jul.               |
| _              | _              | 47,965           | 47,965  | _              | _                | _           | _         | _                     | _                | _             | Aug.               |
| -              | -              | 98,396           | 98,396  | -              | -                | -           | -         | _                     | -                | -             | Sep.               |
| 31,298         | _              | 109,893          | 109,893                                       | -              | 51,641           | 51,641      | -         | _                     | _                | _             | Oct.               |
| 50,956         | _              | 100,055          | 52,412  | 47,643         | 102,155          | 102,155     | -         | _                     | _                | _             | Nov.               |
| _              | _              | 422,631          | 279,670                                       | 142,961        | 49,270           | 49,270      | 50,517    | _                     | _                | 50,517        |                    |
| _              | _              | 307,239          | 232,902                                       | 74,337         | 51,092           | 51,092      | 107,971   | 31,422                | _                |               | Jan. 2020          |
| _              | _              | 200,107          | 104,758                                       | 95,349         |                  |             | 85,324    |                       | _                | 85,324        |                    |
| _              |                | 307,752          | 235,338                                       | 72,414         | 50,763           | 50,763      | 167,086   | 70,930                | _                | 96,156        | Mar.               |

|                      |              |                |                                 |                    |                          |  |                                |                        |                        | $\longrightarrow$            |
|----------------------|--------------|----------------|---------------------------------|--------------------|--------------------------|--|--------------------------------|------------------------|------------------------|------------------------------|
|                      | 燃料油(つつ       | づき)            |                                 |                    |                          |  |                                | ガソリン<br>合計             |                        |                              |
|                      | アフリカ(つ・      | づき)            |                                 | 大洋州                |                          |  |                                | 1 41                   | アジア                    |                              |
| 年・期・月                | ガボン<br>Gabon | アンゴラ<br>Angola | 南アフリカ<br>共和国<br>South<br>Africa | Oceania            | オースト<br>ラリア<br>Australia | パプア<br>ニュー<br>ギニア<br>Papua New<br>Guinea | ニュージー<br>ランド<br>New<br>Zealand | Gasoline<br>Total      | Asia                   | 大韓民国<br>Republic of<br>Korea |
| 平成27年<br>28          | _            | 93,257         | _                               | 338,235<br>429,463 | 28,377<br>182,803        | 309,858<br>246,660                       | -                              | 1,262,984<br>863,720   | 1,262,500<br>863,177   | , ,                          |
| 29                   | _            | _              | _                               | 641,790            | 279,881                  | 316,386                                  | 45,523                         | 983,829                | 983,572                | 834,220<br>920,370           |
| 30                   | 8,663        | -              | 41,077                          | 452,312            | 204,021                  | 248,291                                  | ´ –                            | 2,092,508              | 2,092,218              | 1,847,870                    |
| 令和 1                 | _            | -              | 11,759                          | 826,696            | 599,225                  | 227,471                                  | -                              | 2,306,235              | 2,305,992              | 1,859,917                    |
| 平成30年度<br>令和 1       |              |                | 18,555<br>11,759                | 623,534<br>740,176 | 365,076<br>561,717       | 258,458<br>178,459                       | _<br>                          | 2,137,761<br>2,469,574 | 2,137,502<br>2,469,324 | 1,868,154<br>2,035,402       |
| 平成31年 1~ 3月          | _            | _              | _                               | 294,017            | 217,264                  | 76,753                                   | _                              | 384,075                | 384,035                | 359,035                      |
| 4~ 6                 | _            | -              | 11,759                          | 237,769            | 153,300                  | 84,469                                   | -                              | 390,417                | 390,346                |                              |
| 令和 1年 7~ 9           | _            | -              | · –                             | 106,918            | 80,365                   | 26,553                                   | _                              | 774,458                | 774,396                |                              |
| 10~12<br>令和 2年 1~ 3月 | _            | _              | -<br>-                          | 187,992<br>207,497 | 148,296<br>179,756       | 39,696<br>27,741                         | -<br>-                         | 757,285<br>547,414     | 757,215<br>547,367     | 531,918<br>534,520           |
| 平成31年 1月             | _            | _              | _                               | 130,179            | 102,802                  | 27,377                                   | _                              | 121,789                | 121,765                | 103,387                      |
| 2                    | _            | _              | _                               | 43,399             | 30,100                   | 13,299                                   | _                              | 135,982                | 135,966                | ,                            |
| 3                    | _            | _              | _                               | 120,439            | 84,362                   | 36,077                                   | _                              | 126,304                | 126,304                | 126,304                      |
| 4                    | _            | _              | 11,759                          | 45,556             | 45,556                   | _  | -                              | 93,325                 | 93,301                 | 78,495                       |
| 令和 1年 5              | _            | _              | _                               | 110,555            | 78,016                   | 32,539                                   | _                              | 122,502                | 122,502                | 116,000                      |
| 6                    | _            | _              | _                               | 81,658             | 29,728                   | 51,930                                   | _                              | 174,590                | 174,543                |                              |
| 8                    | _            | _              | _                               | 77.240             | -<br>- 707               | -<br>00 FF0                              | _                              | 257,356                | 257,332                | 204,660                      |
| 9                    | _            | _              | _                               | 77,340             | 50,787                   | 26,553                                   | _                              | 332,030                | 331,992                |                              |
| 10                   | _            | _              | _                               | 29,578<br>48,285   | 29,578<br>48,285         | _  | _                              | 185,072<br>325,129     | 185,072<br>325,082     | 137,391<br>195,134           |
| 11                   |              | _              | _                               | 40,200             | 40,200                   | _  | _                              | 189,620                | 189,597                | 195,154                      |
| 12                   | _            | _              | _                               | 139,707            | 100,011                  | 39,696                                   | _                              | 242,536                | 242,536                |                              |
| 令和 2年 1月             | _            | _              | _                               | 79,278             | 79,278                   | -  | _                              | 147,106                | 147,059                |                              |
| 2                    | _            | _              | _                               | 76,039             | 48,298                   | 27,741                                   | _                              | 205,948                | 205,948                | ,                            |
| 3                    |              |                |                                 | 52,180             | 52,180                   |  |                                | 194,360                | 194,360                | ,                            |

|               |   |                  |                    |                         |                    |                      |                         |                        |                    | $\longrightarrow$  |
|---------------|---|------------------|--------------------|-------------------------|--------------------|----------------------|-------------------------|------------------------|--------------------|--------------------|
|               | ナフサ(つづ  | き)               |                    |                         |                    |                      |                         |                        |                    |                    |
|               | アジア(つづ  | き)               |                    |                         |                    |                      |                         |                        |                    |                    |
| 年・期・月         | 中華人民<br>共和国<br>People's<br>Republic of<br>China | 台湾<br>Taiwan     | タイ<br>Thailand     | シンガ<br>ポール<br>Singapore | マレーシア<br>Malaysia  | フィリピン<br>Philippines | インド<br>ネシア<br>Indonesia | インド<br>India           | パキスタン<br>Pakistan  | スリランカ<br>Sri Lanka |
| 平成27年<br>28   | 33,670  | -                | 336,706            | 105 170                 | 301,736            |                      | 330,906                 | 3,093,072              | 25,741             | -                  |
| 29            | 19,993  | _<br>            | 128,692<br>238,876 | 125,170<br>34,539       | 217,057<br>190,984 | _                    | 238,837<br>153,942      | 2,707,068<br>3,566,930 | 102,727<br>151,822 | _                  |
| 30            | 27,613  | _                | 232,099            | 39,954                  | 65,620             |                      | 18,701                  | 1,877,785              | 75,598             | _                  |
| 令和 1          | -   | 251,122          | 195,369            | 82,406                  | 208,071            | -                    | 15,768                  | 1,423,988              | 20,107             | _                  |
| 平成30年度        | -   |                  | 193,721            | 79,899                  | 119,703            | -                    | _                       | 1,459,340              | 37,205             | _                  |
| 令和 1          | 26,763  | 333,561          | 195,369            | 89,775                  | 221,699            | -                    | 15,768                  | 1,841,461              | 34,932             | 8,772              |
| 平成31年 1~ 3月   | _   | _                | -                  | 39,945                  | 58,591             | _                    | _                       | 350,159                | _                  | _                  |
| 4∼ 6          | _   | 81,164           | _                  |                         | 100,405            | _                    | 15,768                  | 375,416                | _                  | _                  |
| 令和 1年 7~ 9    | _   | 127,738          | 142,965            | _                       | 31,409             |                      | _                       | 189,885                | _                  | _                  |
| 10~12         |   | 42,220           | 52,404             | 42,461                  | 17,666             | _                    | _                       | 508,528                | 20,107             |                    |
| 令和 2年 1~ 3月   | 26,763  | 82,439           | -                  | 47,314                  | 72,219             | _                    | _                       | 767,632                | 14,825             | 8,772              |
| 平成31年 1月      | _   | _                | _                  | 39,945                  | -                  | -                    | _                       | 80,136                 | _                  | _                  |
| 2             | _   | _                | _                  | _                       | _                  | _                    | _                       | 178,141                | _                  | _                  |
| 3             | _   | _                | -                  | _                       | 58,591             | _                    |                         | 91,882                 | _                  | _                  |
| 4<br>A== 4 == | _   | _                | _                  | _                       | 17,490             | _                    | 15,768                  | 135,287                | _                  | _                  |
| 令和 1年 5<br>6  | _   | -                | _                  | _                       | 31,945             | _                    | _                       | 240,129                | _                  | _                  |
| 0             | _   | 81,164           | -                  | _                       | 50,970<br>-        | _                    | _                       | 10.017                 | _                  | _                  |
| 8             | _   | 42,672           | 49,944<br>93,021   | _                       |                    | _                    | _                       | 19,917<br>77,150       | _                  | _                  |
| 9             | _   | 42,333           | 93,021             | _                       | 15,497<br>15,912   | _                    | _                       | 92,818                 | _                  | _                  |
| 10            | _   | 42,733<br>42,220 | _                  | 42,461                  | 10,912             | _                    | _                       | 151,980                | _                  | _                  |
| 11            | _   | 42,220           | 52,404             | 42,401                  | 10,951             | _                    | _                       | 117,774                | 20,107             | _                  |
| 12            | _   | _                | 52,404             | _                       | 6,715              | _                    | _                       | 238,774                | 20,107             | _                  |
| 令和 2年 1月      | _   | 82,439           | _                  | 47,314                  | -                  | _                    | _                       | 286,894                | 14,825             | _                  |
| 2             | 26,763  | -                | _                  | -                       | 31,791             | _                    | _                       | 272,948                | -                  | 8,772              |
| 3             |   | _                | _                  | _                       | 40,428             | _                    | _                       | 207,790                | _                  | , <u> </u>         |

(単位:kl, アスファルト以降:t/Unit:kl, from Asphalt onward is ton) ナフサ合計 ヨーロッパ 北ア刈カ アジア Year, 中華人民 Quarter ア刈カ Naphtha アラブ首長国 共和国 シンガ スウェー 合衆国 大韓民国 & Month ポーランド 連邦 North Total ポール デン People's Europe United Asia Republic of United Arab Poland America Republic of Sweden Singapore States of Korea Emirates China America 48,102 23 23 461 461 28,580,005 22,769,867 4,701,211 C.Y. 2015 3,717,527 C.Y. 2016 2,934,367 C.Y. 2017 16 16 527 25,534,148 21,226,504 28,957 527 40,007 257 28,277,414 23,283,726 23,195 257 31 31 3,574,650 C.Y. 2018 151,597 92,751 259 259 28,329,187 23,018,009 357,496 88,175 404 31 31 212 212 25,968,884 20,078,695 3,372,253 C.Y. 2019 176,597 92,751 47 47 212 212 27,288,359 22,052,138 3,338,373 F.Y. 2018 345,343 88,175 404 15 15 235 235 26,416,408 20,287,694 3,607,098 F.Y. 2019 4,525,967 25,000 16 24 24 6,139,178 549,394 Q1 2019 16 41,086 4,960,239 71 71 6,496,739 1,196,833 Q2 46,158 255 108,279 15 15 47 47 6,256,246 5,387,726 1,010,088 Q3 183,131 42,017 149 70 70 7,076,721 5,204,763 615,938 Q4 47 47 6,586,702 4,734,966 784,239 Q1 2020 12,847 18,378 24 24 2,137,390 1,606,107 218,764 Jan. 2019 166,075 Feb. 164,555 Mar. \_ 16 16 2,005,109 1,554,362 6,622 1,996,679 1,365,498 \_ 14,806 24 24 1,620,795 2,382,312 475,986 Apr. \_ \_ \_ 6,502 2,272,772 1,749,271 440,696 May 19,778 -\_ 47 47 1,841,655 1,590,173 280,151 Jun. 368,717 Jul. 321,323 Aug. 46,158 24 2,188,752 1,915,040 6,514 24 54,084 255 15 23 23 2,326,440 2,005,883 15 47,681 1,741,054 1,466,803 320,048 Sep. 42,017 216,071 Oct. 47 47 2,363,916 87,931 1,944,895 149 \_ 2,233,922 47,535 1,651,386 210,635 Nov. 23 23 47,665 2,478,883 1,608,482 189,232 Dec.

\_

47

47

2,503,400

2,010,070

2,073,232

1,778,650

1,543,332

1,412,984

200,240 Jan. 2020

364,285 Feb.

219,714 Mar.

\_

\_

12,847

| Year,              |                  |                 | ヨーロッパ             |               |   |              |                    |                    |                                |                  |             |
|--------------------|------------------|-----------------|-------------------|---------------|---|--------------|--------------------|--------------------|--------------------------------|------------------|-------------|
| Quarter<br>& Month | デンマーク<br>Denmark | ノルウェー<br>Norway | Europe            | イエメン<br>Yemen | アラブ首長国<br>連邦<br>United Arab<br>Emirates | オマーン<br>Oman | カタール<br>Qatar      | クウェート<br>Kuwait    | サウジ<br>アラビア<br>Saudi<br>Arabia | バーレーン<br>Bahrain | イラン<br>Iran |
| C.Y. 2015          |                  | 431,592         | 3,378,433         | 40,351        | 3,301,681                               |              | 3,962,403          | 2,097,448          | 3,796,482                      | 715,760          |             |
| C.Y. 2016          |                  | 460,082         | 2,854,522         | _             | 4,634,147                               | 15,649       | 4,486,791          | 2,290,665          | 1,637,104                      | 878,946          | 46,124      |
| C.Y. 2017          | ,                | 242,010         | 3,083,441         | _             | 5,216,154                               | _            | 4,391,097          | 2,981,165          | 2,433,902                      | 922,658          | 47,297      |
| C.Y. 2018          | _                | 305,491         | 2,814,051         | _             | 6,106,702                               | _            | 5,729,861          | 1,982,056          | 1,904,538                      | 1,382,832        | _           |
| C.Y. 2019          | _                | 421,693         | 2,301,081         | -             | 5,265,788                               | _            | 4,840,238          | 1,671,365          | 1,759,035                      | 973,185          | _           |
| F.Y. 2018          | _                | 394,821         | 2,450,552         | _             | 6,200,389                               | _            | 5,435,620          | 2,096,913          | 1,811,950                      | 1,279,025        | _           |
| F.Y. 2019          |                  | 173,532         | 2,060,958         | _             | 4,963,232                               | -            | 5,037,686          | 1,581,193          | 1,500,624                      | 829,761          | -           |
| Q1 2019            | -                | 248,161         | 607,075           | _             | 1,272,041                               | -            | 1,224,393          | 378,107            | 339,940                        | 313,397          | _           |
| Q2                 |                  | 65,063          | 413,976           | _             | 1,412,925                               | _            | 1,039,968          | 392,334            | 281,828                        | 63,598           | _           |
| Q3                 |                  | _               | 472,598           | _             | 1,202,298                               | _            | 1,285,806          | 564,927            | 432,635                        | 399,975          | _           |
| Q4                 | _                | 108,469         | 807,432           | _             | 1,378,524                               | _            | 1,290,071          | 335,997            | 704,632                        | 196,215          | _           |
| Q1 2020            | -                | _               | 366,952           | -             | 969,485                                 | _            | 1,421,841          | 287,935            | 81,529                         | 169,973          | -           |
| Jan. 2019          |                  | 118,681         | 264,018           | _             | 606,813                                 | _            | 366,534            | 116,026            | 20,884                         | 157,005          | _           |
| Feb.               |                  | _               | 96,367            | _             | 395,222                                 | _            | 468,165            | 195,834            | 79,860                         | 71,065           | _           |
| Mar.               | _                | 129,480         | 246,690           | _             | 270,006                                 | _            | 389,694            | 66,247             | 239,196                        | 85,327           | _           |
| Apr.               | _                | _               | 192,690           | _             | 381,343                                 | _            | 396,404            | 84,578             | 113,939                        | _                | _           |
| May                |                  | 65,063          | 134,701           | _             | 609,341                                 | _            | 303,063            | 109,621            | _                              | 14,476           | _           |
| Jun.               | _                | -               | 86,585            | _             | 422,241                                 | _            | 340,501            | 198,135            | 167,889                        | 49,122           | _           |
| Jul.               | _                | _               | 131,046           | _             | 353,892                                 | _            | 556,672            | 76,449             | 241,725                        | 205,052          | _           |
| Aug.               |                  | _               | 195,275           | _             | 561,041                                 | _            | 394,985            | 315,615            | 69,067                         | 115,851          | _           |
| Sep.               |                  | _               | 146,277           | _             | 287,365                                 | _            | 334,149            | 172,863            | 121,843                        | 79,072           | -           |
| Oct.               |                  | 40.700          | 209,249           | -             | 510,552                                 | _            | 482,265            | 14,650             | 356,112                        | 117,633          | _           |
| Nov.               |                  | 42,709          | 380,349           | -             | 567,068                                 | _            | 409,762            | 113,559            | 81,495                         | 78,582<br>-      | -           |
| Dec.               |                  | 65,760          | 217,834           | -             | 300,904                                 | _            | 398,044            | 207,788            | 267,025                        |                  | _           |
| Jan. 2020<br>Feb.  | _                | _               | 179,217           | _             | 328,785                                 | _            | 483,177            | 151,009<br>121,959 | 13,994                         | 169,973          | _           |
| Heb.<br>Mar.       |                  | _               | 105,268<br>82,467 | _             | 212,405<br>428,295                      | _            | 465,250<br>473,414 | 121,959            | 39,159<br>28,376               | _                | _           |

|   |  |                            |  |                            |   |  |                            |   |   | $\longrightarrow$                       |
|---|--|----------------------------|--|----------------------------|---|--|----------------------------|---|---|---|
|   | ナフサ(つつ                                 | <b>がき</b> )                |  |                            |   |  |                            |   |   |   |
|   | ヨーロッパ(~                                | つづき)                       |  |                            |   |  |                            | 北アメリカ   |   |   |
| 年·期·月   | オランダ<br>Netherlands                    | フランス<br>France             | スペイン<br>Spain                                      | イタリア<br>Italy              | ロシア<br>Russia   | ギリシャ<br>Greece                             | キプロス<br>Cyprus             | North<br>America  | アメリカ<br>合衆国<br>United<br>States of<br>America           | メキシコ<br>Mexico                          |
| 平成27年<br>28<br>29<br>30<br>令和 1                           | 40,427<br>40,587<br>118,421<br>279,931 | 37,088<br>-<br>-<br>-<br>- | 272,082<br>150,754<br>125,377<br>89,484<br>290,240 | 24,447<br>33,534<br>-<br>- | 2,472,860<br>2,090,087<br>2,450,430<br>2,017,130<br>1,506,894 | 99,937<br>-<br>31,612<br>122,015<br>82,254 | 35,019<br>76,704<br>-<br>- | 833,502<br>334,419<br>571,794<br>1,235,912<br>1,804,166 | 763,853<br>334,419<br>571,794<br>1,103,906<br>1,504,364 | 69,649<br>-<br>-<br>132,006<br>299,802  |
| 平成30年度<br>令和 1  | 199,396                                | -<br>-                     | 290,240  | _<br>_                     | 1,784,198<br>1,514,932  | 72,137<br>82,254                           | -<br>-                     | 1,440,130<br>2,139,278                                  | 1,198,926<br>1,706,574                                  | 241,204<br>432,704                      |
| 平成31年 1~ 3月<br>4~ 6<br>令和 1年 7~ 9<br>10~12<br>令和 2年 1~ 3月 | -<br>-<br>-                            | -<br>-<br>-                | -<br>76,374<br>213,866                             | -<br>-<br>-<br>-           | 358,914<br>348,913<br>396,224<br>402,843<br>366,952           | -<br>-<br>-<br>82,254                      | -<br>-<br>-<br>-           | 479,939<br>494,286<br>197,432<br>632,509<br>815,051     | 370,741<br>494,286<br>197,432<br>441,905<br>572,951     | 109,198<br>-<br>-<br>190,604<br>242,100 |
| 平成31年 1月<br>2<br>3<br>4                                   | -<br>-<br>-                            | -<br>-<br>-                | -<br>-<br>-  | -<br>-<br>-                | 145,337<br>96,367<br>117,210<br>192,690                       | -<br>-<br>-                                | -<br>-<br>-<br>-           | 52,335<br>223,658<br>203,946<br>212,756                 | 52,335<br>223,658<br>94,748<br>212,756                  | 109,198                                 |
| 令和 1年 5<br>6<br>7<br>8<br>9                               | -<br>-<br>-<br>-                       | -<br>-<br>-<br>-           | -<br>-<br>19,991<br>56,383                         | -<br>-<br>-<br>-           | 69,638<br>86,585<br>131,046<br>175,284<br>89,894              | -<br>-<br>-<br>-                           | -<br>-<br>-<br>-           | 166,620<br>114,910<br>51,094<br>47,942<br>98,396        | 166,620<br>114,910<br>51,094<br>47,942<br>98,396        | -<br>-<br>-<br>-                        |
| 10<br>11<br>12<br>令和 2年 1月                                | -<br>-<br>-                            | -<br>-<br>-                | 75,225<br>138,641<br>-<br>-                        | -<br>-<br>-                | 102,726<br>148,043<br>152,074<br>179,217                      | 31,298<br>50,956<br>-<br>-                 | -<br>-<br>-<br>-           | 109,846<br>100,032<br>422,631<br>307,192                | 109,846<br>52,389<br>279,670<br>232,855                 | 47,643<br>142,961<br>74,337             |
| 2<br>3  | _                                      | -<br>-                     | _<br>_   | _<br>_                     | 105,268<br>82,467   | _<br>_                                     | _                          | 200,107<br>307,752                                      | 104,758<br>235,338                                      | 95,349<br>72,414                        |

|             |                                |                    |                    |                              |   |                      |                      |                              |   | $\rightarrow$  |
|-------------|--------------------------------|--------------------|--------------------|------------------------------|---|----------------------|----------------------|------------------------------|---|----------------|
|             | ナフサ<br>(つづき)                   | ジェット燃料油合計          |                    |                              |   | 灯油合計                 |                      |                              |   | _              |
|             | 大洋州 (つづき)                      |                    | アジア                |                              |   |                      | アジア                  |                              |   |                |
| 年·期·月       | ニュージー<br>ランド<br>New<br>Zealand | Jet Fuel<br>Total  | Asia               | 大韓民国<br>Republic of<br>Korea | 中華人民<br>共和国<br>People's<br>Republic of<br>China | Kerosene<br>Total    | Asia                 | 大韓民国<br>Republic of<br>Korea | 中華人民<br>共和国<br>People's<br>Republic of<br>China | タイ<br>Thailand |
| 平成27年<br>28 |                                | 260,623<br>225,079 | 260,623<br>225,079 | 260,623<br>183,770           | 41,309  | 1,245,077<br>775,196 | 1,244,967<br>775,130 | 1,229,976<br>715,685         | -<br>18,490                                     | 14,991         |
| 29          | 45,523                         | 313,850            | 313,850            | 313,850                      | -   | 1,418,361            | 1,418,361            | 1,393,397                    | 23,319  | _              |
| 30          |                                | 335,557            | 335,557            | 315,499                      | 20,058  | 2,158,301            | 2,158,301            | 1,983,285                    | 169,133   | _              |
| 令和 1        | -                              | 240,422            | 240,422            | 192,882                      | 47,540  | 1,692,406            | 1,692,406            | 1,551,241                    | 134,989   | _              |
| 平成30年度      | -                              | 303,846            | 303,846            | 303,846                      | -   | 1,790,346            | 1,790,346            | 1,651,470                    | 132,993   | -              |
| 令和 1        | -                              | 209,539            | 209,539            | 161,999                      | 47,540  | 1,560,934            | 1,560,934            | 1,335,044                    | 219,714   | -              |
| 平成31年 1~ 3月 | -                              | 85,346             | 85,346             | 85,346                       | _   | 884,505              | 884,505              | 838,793                      | 45,712  | _              |
| 4∼ 6        | _                              | 53,446             | 53,446             | 5,906                        | 47,540  | 26,570               | 26,570               |                              | -   | _              |
| 令和 1年 7~ 9  | -                              | 5,490              | 5,490              | 5,490                        | -   | 106,478              | 106,478              | 106,478                      | -   | -              |
| 10~12       | _                              | 96,140             | 96,140             | 96,140                       | _   | 674,853              | 674,853              |                              | 89,277  | _              |
| 令和 2年 1~ 3月 | -                              | 54,463             | 54,463             | 54,463                       | _   | 753,033              | 753,033              | 622,596                      | 130,437   | _              |
| 平成31年 1月    | -                              | 19,872             | 19,872             | 19,872                       | -   | 432,491              | 432,491              |                              | -   | -              |
| 2           | -                              | 59,614             | 59,614             | 59,614                       | _   | 403,214              | 403,214              |                              | 45,712  | _              |
| 3           | _                              | 5,860              | 5,860              | 5,860                        | _   | 48,800               | 48,800               | 48,800                       | _   | _              |
| 4           | _                              | 47,540             | 47,540             | _                            | 47,540  | 5,496                | 5,496                |                              | _   | _              |
| 令和 1年 5     | -                              | _                  | _                  | _                            | _   | 11,015               | 11,015               | 11,015                       | _   | _              |
| 6           | -                              | 5,906              | 5,906              | 5,906                        | _   | 10,059               | 10,059               | 10,059                       | _   | _              |
| 7           | _                              | _                  | _                  | _                            | _   | 4,992                | 4,992                |                              | _   | _              |
| 8           | _                              | 5,490              | 5,490              | 5,490                        | _   | 12,829               | 12,829               | 12,829                       | _   | _              |
| 9           | _                              | _                  | _                  | _                            | _   | 88,657               | 88,657               | 88,657                       | _   | _              |
| 10          | _                              |                    |                    |                              | _   | 69,629               | 69,629               | 63,453                       | _   | _              |
| 11          | _                              | 47,220             | 47,220             | 47,220                       | -   | 200,193              | 200,193              | 200,193                      | -   | _              |
| 12          | _                              | 48,920             | 48,920             | 48,920                       | _   | 405,031              | 405,031              | 315,754                      | 89,277  | _              |
| 令和 2年 1月    | _                              | -                  | -                  | -                            | -   | 381,810              | 381,810              | ,                            | -   | _              |
| 2           | _                              | 48,850             | 48,850             | 48,850                       | _   | 279,995              | 279,995              |                              | 130,437   | _              |
| 3           | _                              | 5,613              | 5,613              | 5,613                        | _   | 91,228               | 91,228               | 91,228                       | _   |                |

| 南アメリカ              |                    | アフリカ               |                       |                  |                    |                |                                 | 大洋州                |                          |  | Year,                  |
|--------------------|--------------------|--------------------|-----------------------|------------------|--------------------|----------------|---------------------------------|--------------------|--------------------------|--|------------------------|
| South<br>America   | ペルー<br>Peru        | Africa             | アルジェ<br>リア<br>Algeria | チュニジア<br>Tunisia | エジプト<br>Egypt      | アンゴラ<br>Angola | 南アフリカ<br>共和国<br>South<br>Africa | Oceania            | オースト<br>ラリア<br>Australia | パプア<br>ニュー<br>ギニア<br>Papua New<br>Guinea | Quarter<br>& Month     |
| 50,457             | 50,457             | 1,238,109          | 916,520               | 56,176           | 172,156            | 93,257         | -                               | 309,637            | 28,377                   |  | C.Y. 2015              |
| 281,383<br>193,514 | 281,383<br>193,514 | 407,857<br>554,335 | 298,124<br>554,335    | <br>_            | 109,733            | _              | _                               | 429,463<br>590,604 | 182,803<br>279,881       |  | C.Y. 2016<br>C.Y. 2017 |
| 391,362            | 391,362            | 473,779            | 159,613               | _                | 273,089            | _              | 41,077                          | 396,004            | 204,021                  |  | C.Y. 2017<br>C.Y. 2018 |
| 506,857            | 506,857            | 505,917            | 345,615               | _                | 148,543            | _              | 11,759                          | 772,168            | 599,225                  |  | C.Y. 2019              |
| 256,382<br>557,403 | 256,382<br>557,403 | 522,111<br>672,128 | 181,154<br>303,110    | -<br>-           | 322,402<br>357,259 | -<br>-         | 18,555<br>11,759                | 567,046<br>698,947 | 365,076<br>561,717       |  | F.Y. 2018<br>F.Y. 2019 |
| 51,309             | 51,309             | 194,170            | 144,857               | _                | 49,313             | _              | _                               | 280,718            | 217,264                  | 63,454                                   | Q1 2019                |
| 200,959            | 200,959            | 221,181            | 160,709               | _                | 48,713             | _              | 11,759                          | 206,098            | 153,300                  | 52,798                                   | Q2                     |
| 51,523             | 51,523             | 40,049             | 40,049                | _                | -                  |                | _                               | 106,918            | 80,365                   | 26,553                                   |                        |
| 203,066            | 203,066            | 50,517             | -                     | -                | 50,517             | _              | -                               | 178,434            | 148,296                  | 30,138                                   |                        |
| 101,855            | 101,855            | 360,381            | 102,352               | -                | 258,029            | _              | _                               | 207,497            | 179,756                  | 27,741                                   | Q1 2020                |
| -                  | -                  | 84,751             | 84,751                | _                | _                  | _              | _                               | 130,179            | 102,802                  |  | Jan. 2019              |
| 51,309             | 51,309             | 49,313             | _                     | _                | 49,313             | _              | _                               | 30,100             | 30,100                   |  | Feb.                   |
| -                  | -                  | 60,106             | 60,106                | _                | -                  | _              | -                               | 120,439            | 84,362                   | 36,077                                   |                        |
| 89,334             | 89,334             | 221,181            | 160,709               | _                | 48,713             | _              | 11,759                          | 45,556             | 45,556                   |  | Apr.                   |
| 111,625            | 111,625            | _                  | _                     | _                | _                  | _              | _                               | 110,555<br>49,987  | 78,016<br>29,728         | 32,539                                   |                        |
| 51,523             | 51,523             | 40,049             | 40,049                | _                | _                  | _              | _                               | 49,901             | 29,120                   | 20,259                                   | Juli.<br>Jul.          |
| 01,020             | 01,020             | 40,043             | 40,043                | _                | _                  | _              | _                               | 77,340             | 50,787                   | 26,553                                   |                        |
| _                  | _                  | _                  | _                     | _                |                    | _              | _                               | 29,578             | 29,578                   | 20,000                                   | Sep.                   |
| 51,641             | 51,641             | _                  | _                     | _                | _                  | _              | _                               | 48,285             | 48,285                   | _  | Oct.                   |
| 102,155            | 102,155            | -                  | -                     | _                | _                  | -              | _                               |                    | ,                        | -  | Nov.                   |
| 49,270             | 49,270             | 50,517             | _                     | _                | 50,517             | _              | _                               | 130,149            | 100,011                  | 30,138                                   |                        |
| 51,092             | 51,092             | 107,971            | 31,422                | -                | 76,549             | -              | _                               | 79,278             | 79,278                   | _  | Jan. 2020              |
|                    |                    | 85,324             |                       | _                | 85,324             | _              | _                               | 76,039             | 48,298                   | 27,741                                   |                        |
| 50,763             | 50,763             | 167,086            | 70,930                | _                | 96,156             | _              | _                               | 52,180             | 52,180                   | _  | Mar.                   |

|                         |                   |        |                     | 軽油合計               |                    |                              |   |              | A重油合計               |                  |                    |
|-------------------------|-------------------|--------|---------------------|--------------------|--------------------|------------------------------|---|--------------|---------------------|------------------|--------------------|
|                         |                   | ヨーロッパ  |                     |                    | アジア                |                              |   |              |                     | アジア              | Year,              |
| シンガ<br>ポール<br>Singapore | マレーシア<br>Malaysia | Europe | オランダ<br>Netherlands | Gas Oil<br>Total   | Asia               | 大韓民国<br>Republic of<br>Korea | 中華人民<br>共和国<br>People's<br>Republic of<br>China | 台湾<br>Taiwan | Fuel Oil A<br>Total | Asia             | Quarter<br>& Month |
| _                       | _                 | 110    | 110                 | 459,366            | 459,366            |                              |   | 25,969       | 36,215              |                  | C.Y. 2015          |
| 40,864                  | 91                | 66     | 66                  | 628,756            | 628,756            | 565,510                      | ,   | 13,180       | 41,465              |                  | C.Y. 2016          |
| _                       | 1,645             | _      | _                   | 322,897            | 322,897            | 322,897                      | _   | -            | 77,316              | ,                | C.Y. 2017          |
| _                       | 5,883             | _      | _                   | 725,308            | 725,308            | 725,308                      | _   | -            | 71,561              |                  | C.Y. 2018          |
| _                       | 6,176             | _      | -                   | 707,459            | 707,459            | 707,459                      | _   | _            | 114,834             | 114,834          | C.Y. 2019          |
| _                       | 5,883             | _      | _                   | 656,735            | 656,735            | 656,735                      | _   | _            | 81,917              | 81.917           | F.Y. 2018          |
| _                       | 6,176             | _      | _                   | 796,658            | 796,658            | 796,658                      | _   | _            | 123,099             |                  | F.Y. 2019          |
|                         |                   |        |                     | 150.050            | 150.050            | 150.050                      |   |              | ,                   | 00.010           | 01 0010            |
| _                       | _                 | _      | _                   | 172,079            | 172,079            | 172,079                      | _   | -            | 22,219              |                  | Q1 2019            |
| _                       | _                 | _      | _                   | 129,300<br>112,662 | 129,300<br>112,662 | 129,300<br>112,662           | _   | _            | 22,814<br>41,179    | 22,814<br>41,179 |                    |
| _                       | 6,176             | _      | _                   | 293,418            | 293,418            | 293,418                      | _   | _            | 28,622              | 28,622           |                    |
|                         | 0,170             | _      | _                   | 261,278            | 261,278            | 261,278                      | _   | _            | 30,484              |                  | Q4<br>Q1 2020      |
|                         |                   |        |                     | 201,210            | 201,210            | 201,210                      |   |              | 30,404              | 30,464           | Q1 2020            |
| -                       | _                 | _      | _                   | 28,267             | 28,267             | 28,267                       | _   | _            | 16,249              | 16,249           | Jan. 2019          |
| _                       | _                 | _      | _                   | 60,493             | 60,493             | 60,493                       | _   | _            | _                   | . –              | Feb.               |
| _                       | _                 | _      | _                   | 83,319             | 83,319             | 83,319                       | _   | _            | 5,970               | 5,970            | Mar.               |
| -                       | _                 | _      | _                   | 20,088             | 20,088             | 20,088                       |   | _            | _                   | _                | Apr.               |
| _                       | _                 | _      | _                   | 46,633             | 46,633             | 46,633                       | _   | _            | 12,126              | 12,126           |                    |
| _                       | _                 | _      | _                   | 62,579             | 62,579             | 62,579                       | _   | _            | 10,688              | 10,688           |                    |
| _                       | _                 | _      | _                   | 24,859             | 24,859             | 24,859                       | _   | _            | 17,370              | 17,370           |                    |
| _                       | _                 | _      | _                   | 62,728             | 62,728             | 62,728                       | _   | _            | 11,857              | 11,857           |                    |
| _                       | - 0.150           | _      | _                   | 25,075             | 25,075             | 25,075                       | _   | _            | 11,952              | 11,952           |                    |
| _                       | 6,176             | _      | _                   | 93,691             | 93,691             | 93,691                       | _   | -            | 11,482              | 11,482           |                    |
| _                       | _                 | _      | _                   | 110,464            | 110,464            | 110,464                      |   | -            | 5,973               | 5,973            |                    |
| _                       | _                 | _      | _                   | 89,263             | 89,263             | 89,263                       |   | _            | 11,167              | 11,167           |                    |
| _                       | _                 | _      | _                   | 87,406             | 87,406             | 87,406                       | _   | _            | 12,247              |                  | Jan. 2020          |
| _                       | _                 | _      |                     | 82,214             | 82,214             | 82,214                       | _   |              | 5,974               | 5,974            |                    |
|                         |                   |        | _                   | 91,658             | 91,658             | 91,658                       |   |              | 12,263              | 12,263           | war.               |

| # ・期・月   |             |         |           |           |         |   |            |            |           |             | $\longrightarrow$ |
|--|-------------|---------|-----------|-----------|---------|---|------------|------------|-----------|-------------|-------------------|
| Fuel Oil 大韓民国 Republic of Korea Republic of China Republic of Ch   |             |         |           |           |         |   |            |            |           |             |                   |
| Fuel Oil 大韓民国 Republic of Korea  |             |         | 合計        |           |         |   |            |            |           |             |                   |
| 年・期・月 大韓民国 Republic of Korea   |             |         |           | アジア       |         |   |            |            |           |             |                   |
| 大韓民国 Republic of Korea   Republic of Rorea   |             | (つづき)   |           | , , ,     |         |   |            |            |           |             |                   |
| 大韓氏    大韓氏    Republic of Korea   Republic of Korea   Asia   大韓氏   | 年・期・月       |         | Fuel Oil  |           |         |   |            |            |           |             |                   |
| 平成27年 36,215 4,190,531 3,908,480 778,809 75,340 - 114,174 843,736 2,054,632 - 28 41,465 2,481,987 2,315,705 367,571 1,130,776 817,358 - 29 77,316 2,116,758 1,827,706 246,492 335,532 915,648 632,034 - 30 71,561 2,498,701 2,253,393 384,892 43,696 861,940 954,038 8,827 6 7 1 114,834 690,500 635,972 175,282 - 35,468 - 165,788 259,434 - 172,000 1 1 123,099 456,935 415,706 145,903 - 35,468 - 43,123 191,212 - 27,000 1 1 12,309 456,935 415,706 145,903 - 35,468 - 43,123 191,212 - 27,000 1 1 1 1 1 1 1 1 1 1 1 1 1 1 1 1 1 1   |             |         |           |           |         |   | 台湾         | タイ         |           | マレーシア       |                   |
| 平成27年 36,215 4,190,531 3,908,480 778,809 75,340 - 114,174 843,736 2,054,632 - 28 41,465 2,481,987 2,315,705 367,571 1,130,776 817,358 - 30 71,561 2,498,701 2,253,393 384,892 33,532 915,648 632,034 - 30 71,561 2,498,701 2,253,393 384,892 43,696 861,940 954,038 8,827 平成30年度 81,917 1,898,723 1,729,313 315,172 43,696 594,978 766,640 8,827 今和 1 123,099 456,935 415,706 145,903 - 35,468 - 43,123 191,212 - 平成31年 1~ 3月 22,219 294,414 281,115 50,457 122,665 107,993 - 4 6 6 22,814 222,465 190,794 76,678 43,123 70,993 - 4 6 6 22,814 222,465 190,794 76,678 43,123 70,993 - 6 7 10~12 28,622 16,535 6,977 6,977 88,140 62,250 39,771 - 平成31年 1月 16,249 166,984 166,984 165,94 88,140 62,250 45,743 45,743 45,743 45,743  |             |         |           | Asia      | -       |   |            |            |           | Malaysia    |                   |
| 平成27年<br>28         36,215<br>41,465<br>77,316<br>2,481,987<br>30         4,190,531<br>77,316<br>77,156<br>77,156<br>12,481,987<br>2,315,705<br>77,156<br>2,481,987<br>2,315,705<br>2,481,987<br>30         75,340<br>77,156<br>7,156<br>2,498,701<br>2,253,393<br>384,892<br>7,156<br>7,156<br>7,156<br>7,156<br>7,156<br>7,156<br>7,156<br>7,156<br>7,156<br>7,156<br>7,156<br>7,156<br>7,156<br>7,156<br>7,156<br>7,156<br>7,156<br>7,156<br>7,156<br>7,156<br>7,156<br>7,156<br>7,156<br>7,156<br>7,156<br>7,156<br>7,156<br>7,156<br>7,156<br>7,156<br>7,156<br>7,156<br>7,156<br>7,156<br>7,156<br>7,156<br>7,156<br>7,156<br>7,156<br>7,156<br>7,156<br>7,156<br>7,156<br>7,156<br>7,156<br>7,156<br>7,156<br>7,156<br>7,156<br>7,156<br>7,156<br>7,156<br>7,156<br>7,156<br>7,156<br>7,156<br>7,156<br>7,156<br>7,156<br>7,156<br>7,156<br>7,156<br>7,156<br>7,156<br>7,156<br>7,156<br>7,156<br>7,156<br>7,156<br>7,156<br>7,156<br>7,156<br>7,156<br>7,156<br>7,156<br>7,156<br>7,156<br>7,156<br>7,156<br>7,156<br>7,156<br>7,156<br>7,156<br>7,156<br>7,156<br>7,156<br>7,156<br>7,156<br>7,156<br>7,156<br>7,156<br>7,156<br>7,156<br>7,156<br>7,156<br>7,156<br>7,156<br>7,156<br>7,156<br>7,156<br>7,156<br>7,156<br>7,156<br>7,156<br>7,156<br>7,156<br>7,156<br>7,156<br>7,156<br>7,156<br>7,156<br>7,156<br>7,156<br>7,156<br>7,156<br>7,156<br>7,156<br>7,156<br>7,156<br>7,156<br>7,156<br>7,156<br>7,156<br>7,156<br>7,156<br>7,156<br>7,156<br>7,156<br>7,156<br>7,156<br>7,156<br>7,156<br>7,156<br>7,156<br>7,156<br>7,156<br>7,156<br>7,156<br>7,156<br>7,156<br>7,156<br>7,156<br>7,156<br>7,156<br>7,156<br>7,156<br>7,156<br>7,156<br>7,156<br>7,156<br>7,156<br>7,156<br>7,156<br>7,156<br>7,156<br>7,156<br>7,156<br>7,156<br>7,156<br>7,156<br>7,156<br>7,156<br>7,156<br>7,156<br>7,156<br>7,156<br>7,156<br>7,156<br>7,156<br>7,156<br>7,156<br>7,156<br>7,156<br>7,156<br>7,156<br>7,156<br>7,156<br>7,156<br>7,156<br>7,156<br>7,156<br>7,156<br>7,156<br>7,156<br>7,156<br>7,156<br>7,156<br>7,156<br>7,156<br>7,156<br>7,156<br>7,156<br>7,156<br>7,156<br>7,156<br>7,156<br>7,156<br>7,156<br>7,156<br>7,156<br>7,156<br>7,156<br>7,156<br>7,156<br>7,156<br>7,156<br>7,156<br>7,156<br>7,156<br>7,156<br>7,156<br>7,156<br>7,156<br>7,156<br>7,156<br>7,156<br>7,156<br>7,156<br>7,156<br>7,156<br>7,156<br>7,156<br>7,156<br>7,156<br>7,156<br>7,156<br>7,156<br>7,156<br>7,156<br>7,156<br>7,156<br>7,156<br>7,156<br>7,156<br>7,156<br>7,156<br>7,156<br>7,156<br>7,156<br>7,156<br>7,156<br>7,156<br>7,156<br>7,156<br>7,156<br>7,156<br>7,156<br>7,156<br>7,156<br>7,156<br>7,156<br>7,156<br>7,156<br>7,156<br>7,156<br>7,156<br>7,156<br>7,156<br>7,156<br>7,156<br>7,156<br>7,156<br>7,156<br>7,156<br>7,156<br>7,156<br>7,156<br>7,156<br>7,156<br>7,156<br>7,156<br>7,156<br>7,156<br>7,156<br>7,156<br>7,156<br>7,156<br>7,156<br>7,156<br>7,156<br>7,156<br>7,156<br>7,156<br>7,156<br>7,156<br>7,156<br>7,156<br>7,156<br>7,156<br>7,156<br>7,156<br>7,156<br>7,156<br>7,156<br>7,156<br>7,156<br>7,156<br>7,156 |             | Korea   |           |           | Korea   |   | 1 6111 611 | 1110110110 | Singapore | 1114147 514 | Indonesia         |
| 28   | Vi-P07/F    |         |           |           |         |   |            |            |           |             |                   |
| 29       77,316       2,116,758       1,827,706       246,492       -       -       33,532       915,648       632,034       -         30       71,561       2,498,701       2,253,393       384,892       -       -       43,696       861,940       954,038       8,827         帝和 1       114,834       690,500       635,972       175,282       -       35,468       -       165,788       259,434       -         平成30年度       81,917       1,898,723       1,729,313       315,172       -       -       43,696       594,978       766,640       8,827         令和 1       123,099       456,935       415,706       145,903       -       35,468       -       43,123       191,212       -         平成31年 1~ 3月       22,219       294,414       281,115       50,457       -       -       122,665       107,993       -         令和 1年 7~ 9       41,179       157,086       157,086       41,170       -       35,468       -       -       80,448       -         10~12       28,622       16,535       6,977       6,977       -       -       -       -       80,448       -         平成31年 1月       16,249  |             |         |           |           |         |   | _          |            |           |             | _                 |
| 71,561 2,498,701 2,253,393 384,892 43,696 861,940 954,038 8,827 合和 1 114,834 690,500 635,972 175,282 - 35,468 - 165,788 259,434 - 平成30年度 合和 1 1,898,723 1,729,313 315,172 43,696 594,978 766,640 8,827 123,099 456,935 415,706 145,903 - 35,468 - 43,123 191,212 - 平成31年 1~ 3月 22,219 294,414 281,115 50,457 122,665 107,993 - 42~6 22,814 222,465 190,794 76,678 43,123 70,993 - 43,123 70,993 - 41,179 157,086 157,086 41,170 - 35,468 80,448 - 10~12 28,622 16,535 6,977 6,977 39,771 - 平成31年 1月 16,249 166,984 166,984 16,594 88,140 62,250 - 2 - 69,715 56,416 21,891 345,255 345,743 - 4 - 90,786 90,786 47,663 43,123 70,993 - 45,743 45,743  |             |         |           |           |         | _ | _          |            |           |             | _                 |
| 令和 1       114,834       690,500       635,972       175,282       -       35,468       -       165,788       259,434       -         平成30年度       81,917       1,898,723       1,729,313       315,172       -       -       -       43,696       594,978       766,640       8,827         令和 1       123,099       456,935       415,706       145,903       -       -       -       43,123       191,212       -         平成31年 1~ 3月       22,219       294,414       281,115       50,457       -       -       -       122,665       107,993       -         令和 1年 7~ 9       41,179       157,086       157,086       41,170       -       35,468       -       -       80,448       -         6和 2年 1~ 3月       30,484       60,849       60,849       21,078       - </td <td></td> <td></td> <td></td> <td></td> <td></td> <td>_</td> <td>_</td> <td></td> <td></td> <td></td> <td>0.007</td>  |             |         |           |           |         | _ | _          |            |           |             | 0.007             |
| 平成30年度   |             |         | , ,       |           |         | _ |            |            | ,         | ,           | 0,041             |
| 令和 1   | 13 4 1      | 114,034 | 090,500   | 035,312   | 175,202 |   | 33,400     |            | 105,766   | 209,404     |                   |
| 平成31年 1~ 3月 22,219 294,414 281,115 50,457 122,665 107,993 - 4~ 6 22,814 222,465 190,794 76,678 43,123 70,993 - 10~12 28,622 16,535 6,977 6,977 80,448 80,448 80,448 80,715 56,416 21,891 34,525 34,525 34,525 80,715 57,715 11,972 34,525 45,743   |             | 81,917  | 1,898,723 | 1,729,313 | 315,172 | _ | _          | 43,696     | 594,978   | 766,640     | 8,827             |
| $4 \sim 6$   | 令和 1        | 123,099 | 456,935   | 415,706   | 145,903 | _ | 35,468     | _          | 43,123    | 191,212     | _                 |
| $4\sim 6$  | 平成31年 1~ 3月 | 22,219  | 294.414   | 281.115   | 50.457  | _ | _          | _          | 122,665   | 107.993     | _                 |
| $10\sim12$   | 4∼ 6        |         | ,         | ,         |         | _ | _          | _          |           |             | _                 |
| 令和 2年 1~3月       30,484       60,849       60,849       21,078       -       -       -       39,771       -         平成31年 1月       16,249       166,984       166,984       16,594       -       -       -       88,140       62,250       -         2       -       69,715       56,416       21,891       -       -       -       34,525       -       -       -       34,525       -       -       -       45,743       -       -       -       45,743       -       -       -       45,743       -       -       -       45,743       -       -       -       -       45,743       -       -       -       45,743       -       -       -       -       45,743       -       -       -       -       43,123       -<   | 令和 1年 7~ 9  | 41,179  | 157,086   | 157,086   | 41,170  | _ | 35,468     | _          |           | 80,448      | _                 |
| 平成31年 1月   |             | 28,622  | 16,535    | 6,977     | 6,977   | _ | _          | _          | _         | _           | _                 |
| $\begin{array}{cccccccccccccccccccccccccccccccccccc$   | 令和 2年 1~ 3月 | 30,484  | 60,849    | 60,849    | 21,078  | _ | -          | -          | -         | 39,771      | -                 |
| 3       5,970       57,715       57,715       11,972       -       -       -       -       45,743       -         -       90,786       90,786       47,663       -       -       -       43,123       -       -         -       12,126       4,523       4,523       4,523       -   | 平成31年 1月    | 16,249  | 166,984   | 166,984   | 16,594  | _ | _          | _          | 88,140    | 62,250      | _                 |
| 4 90,786 90,786 47,663 43,123  |             | _       | 69,715    | 56,416    | 21,891  | _ | _          | _          | 34,525    | -           | _                 |
| 令和 1年 5       12,126       4,523       4,523       4,523       -<  | 3           | 5,970   |           |           |         | _ | _          | _          |           | 45,743      | _                 |
| $\begin{array}{cccccccccccccccccccccccccccccccccccc$   | 4           |         |           |           |         | _ | _          | _          | 43,123    | _           | _                 |
| $\begin{array}{cccccccccccccccccccccccccccccccccccc$   | 1 11 1      | /       |           |           |         | _ | _          | _          | _         |             | _                 |
| $\begin{array}{cccccccccccccccccccccccccccccccccccc$   | 6           |         |           |           |         | - | _          | _          | -         | 70,993      | _                 |
| $\begin{array}{cccccccccccccccccccccccccccccccccccc$   | 7           |         |           |           |         | _ | _          | _          | _         | _           | _                 |
| 10   |             |         |           |           |         | _ | -          | _          | _         |             | _                 |
| $\begin{array}{cccccccccccccccccccccccccccccccccccc$   | -           |         |           |           | 35,585  | _ | 35,468     | _          | _         | 80,448      | _                 |
| 12 11,167 16,535 6,977 6,977   |             |         |           |           | _       | _ | _          | _          | _         | _           | _                 |
| 11,101 10,000 0,011  |             |         |           |           |         | _ | _          | _          | _         | _           | _                 |
| 〒4月 2年 1月 12 247 44 487 44 487 4 716 39 771 39 771 39 771 39 771 39 771 39 771 39 771 39 771 39 771  | 令和 2年 1月    | 12,247  | 44,487    | 44,487    | 4,716   | _ | _          | _          | _         | 39,771      | _                 |
| 2 5,974 6,492 6,492  | 1 1 1 1 1 1 |         |           |           |         | _ | _          | _          | _         | -           |                   |
| 3 12,263 9,870 9,870 9,870   |             |         |           |           |         | _ | _          | _          | _         | _           | _                 |

|             |                              |   |              |                 |                |                         |                   |              |   | $\longrightarrow$ |
|-------------|------------------------------|---|--------------|-----------------|----------------|-------------------------|-------------------|--------------|---|-------------------|
|             | 潤滑油(つ~                       | づき)   |              |                 |                |                         |                   |              |   |                   |
|             | アジア(つつ                       | <b></b> (き)                                     |              |                 |                |                         |                   |              |   | ヨーロッパ             |
| 年·期·月       | 大韓民国<br>Republic of<br>Korea | 中華人民<br>共和国<br>People's<br>Republic of<br>China | 台湾<br>Taiwan | 香港<br>Hong Kong | タイ<br>Thailand | シンガ<br>ポール<br>Singapore | マレーシア<br>Malaysia | インド<br>India | アラブ首長国<br>連邦<br>United Arab<br>Emirates | Europe            |
| 平成27年       | 43,059                       |   | 1,287        | 9,223           | 32             | 33,775                  | _                 | 5            | -                                       | 24,448            |
| 28          | 49,546                       |   | 235          | 34,140          | 10             | 24,030                  |                   |              |   | 12,370            |
| 29          | 53,847                       | 26,133  | 96           | 40,536          | 16             | 30,418                  | 33                | 611          | 436                                     | 8,125             |
| 30<br>令和 1  | 75,097                       | 29,688  | 160          | 71,212          | 35             | 30,950                  | _                 | 2            | 1,327                                   | 3,432             |
| <b>市和Ⅰ</b>  | 77,556                       | 32,121  | 160          | 73,879          | _              | 26,241                  | _                 | 8            |   | 15,438            |
| 平成30年度      | 80,181                       | 29,634  | 192          | 76,533          | 35             | 26,129                  | _                 | 2            | 972                                     | 3,977             |
| 令和 1        | 80,879                       | 34,528  | 112          | 74,955          | _              | 23,067                  | _                 | 11           | _                                       | 15,563            |
| 平成31年 1~ 3月 | 15,933                       | 3,728   | 64           | 20,386          | -              | 9,078                   |                   | _            | _                                       | 1,442             |
| 4~ 6        | 24,918                       | 8,630   | 32           | 21,581          | _              | 5,066                   | _                 | _            | _                                       | 1,299             |
| 令和 1年 7~ 9  | 13,788                       | 8,674   | 32           | 19,965          | _              | 4,035                   | _                 | 2            | _                                       | 1,789             |
| 10~12       | 22,917                       | 11,089  | 32           | 11,947          | _              | 8,062                   | _                 | 6            | _                                       | 10,908            |
| 令和 2年 1~ 3月 | 19,256                       | 6,135   | 16           | 21,462          | -              | 5,904                   | _                 | 3            | _                                       | 1,567             |
| 平成31年 1月    | 3,534                        |   | 32           | 8,987           | _              | 1,589                   | _                 | _            | _                                       | 470               |
| 2           | 7,655                        |   | _            | 3,224           | -              | 6,089                   | -                 | _            | _                                       | 452               |
| 3           | 4,744                        | 32  | 32           | 8,175           | -              | 1,400                   | -                 | _            | _                                       | 520               |
| 4           | 10,273                       | 15  | _            | 1,160           | _              | 863                     | _                 | _            | _                                       | 502               |
| 令和 1年 5     | 6,460                        |   | 32           | 10,711          | _              | 448                     | _                 | _            | _                                       | 348               |
| 6           | 8,185                        |   | -            | 9,710           | _              | 3,755                   | _                 | _            | _                                       | 449               |
| 7           | 2,284                        | 16  | 32           | 9,552           | _              | 1,177                   | _                 | _            | _                                       | 568               |
| 8<br>9      | 5,275                        | 8,642   | -            | 1,089           | _              | 2,380                   | _                 | -            | _                                       | 430               |
| 10          | 6,229                        | 16  | -            | 9,324           | _              | 478                     | _                 | 2            | _                                       | 791               |
| 10          | 9,597                        | 4,923   | 32           | 1,106<br>510    | _              | 3,944<br>2,287          | _                 | 3            | _                                       | 608               |
| 12          | 6,081<br>7,239               | 6,158<br>8                                      | 32           | 10,331          | _              | 1,831                   | _                 | 3            | _                                       | 9,363<br>937      |
| 令和 2年 1月    | 4,439                        | - 8   | _            | 10,331          | _              | 3,417                   | _                 | _            | _                                       | 937<br>579        |
| 2           | 6,863                        | 6,135   | _            | 1,782           | _              | 1,896                   | _                 | 3            | _                                       | 222               |
| 3           | 7,954                        | 0,133   | 16           | 8,876           | _              | 591                     | _                 | -            | _                                       | 766               |
|             | 1,304                        |   | 10           | 0,070           |                | JJ1                     |                   |              |   | 100               |

(単位:kl, アスファルト以降:t/Unit:kl, from Asphalt onward is ton) 合計 ヨーロッパ アフリカ 大洋州 アジア Year, パプア Quarter Lubricating スウェー アルジェ ニュー & Month インド ガボン Oil Total ロシア Europe デン リア ギニア Africa Oceania Asia India Russia Gabon Sweden Papua New Algeria Guinea 41,789 108,821 108,821 144,632 144,632 28,598 28,598 140,797 101,432 C.Y. 2015 137,724 C.Y. 2016 152,126 C.Y. 2017 160,437 173,087 68,133 166,282 98,149 62,722 62,722 51,186 51,186 175,144 175,144 56,238 \_ 8,663 56,238 208,471 C.Y. 2018 180,407 180,407 8,663 225,524 54,528 54,528 235,247 209,965 C.Y. 2019 213,678 F.Y. 2018 213,552 F.Y. 2019 112,922 112,922 56,488 56,488 228,528 41,229 41,229 238,904 49,189 Q1 2019 60,227 Q2 13,299 13,299 53,279 \_ \_ 31,671 63,565 31,671 \_ 50,913 46,496 Q3 -\_ 9,558 9,558 67,490 54,053 Q4 56,936 52,776 Q1 2020 15,541 14,158 Jan. 2019 20,648 Feb. 14,383 Mar. \_ 13,299 13,299 21,968 15,770 13,716 12,311 Apr. 23,410 22,549 May 25,367 Jun. 31,671 31,671 26,439 13,061 Jul. 17,386 Aug. 14,244 18,840 17,829 16,049 Sep. 19,573 Oct. 15,071 Nov. 21,075 25,191 21,224 19,409 Dec. 9,558 9,558 18,660 Jan. 2020 20,046 17,782 16,679 Feb. 19,108 17,437 Mar.

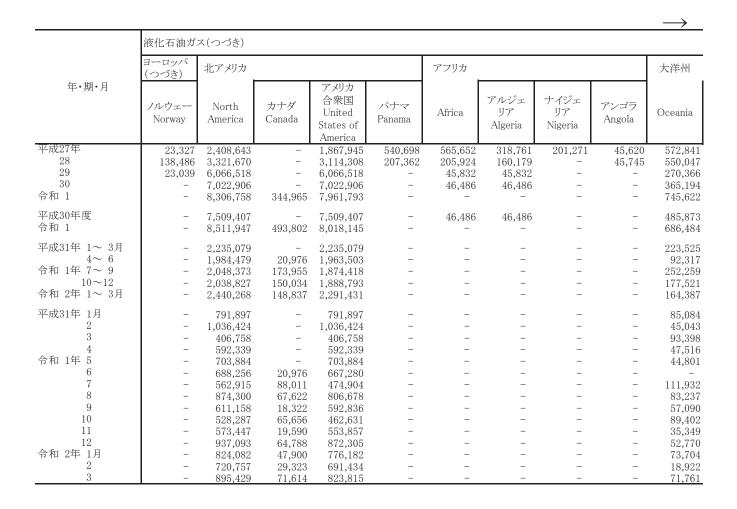
|                         |                     |                 |                |                |               |               |                  |               |   |        | 1                  |
|-------------------------|---------------------|-----------------|----------------|----------------|---------------|---------------|------------------|---------------|---|--------|--------------------|
|                         |                     |                 |                |                |               |               |                  |               |   |        |                    |
|                         |                     |                 |                |                |               |               | 北アメリカ            |               |   | アフリカ   | Year,              |
| 英国<br>United<br>Kingdom | オランダ<br>Netherlands | ベルギー<br>Belgium | フランス<br>France | ドイツ<br>Germany | スペイン<br>Spain | イタリア<br>Italy | North<br>America | カナダ<br>Canada | アメリカ<br>合衆国<br>United<br>States of<br>America | Africa | Quarter<br>& Month |
| 64                      | 22,297              | 21              | 741            | 1,325          | _             | -             | 13,956           | 673           | 13,283  |        | C.Y. 2015          |
| 90                      | 8,065               | -               | 955            | 3,243          | _             | 17            | 9,725            | 446           | 9,279   |        | C.Y. 2016          |
| 175                     | 146                 | -               | 1,713          | 6,032          | 14            | 45            | 12,405           | 826           | 11,579  |        | C.Y. 2017          |
| 894                     | 153                 | -               | 1,494          | 788            | _             | 103           | 13,599           | 697           | 12,902  | 22     |                    |
| 253                     | 153                 | _               | 5,707          | 9,242          | _             | 83            | 9,844            | 768           | 9,076   | _      | C.Y. 2019          |
| 637                     | 153                 | _               | 2,374          | 702            | _             | 111           | 10,851           | 701           | 10,150  | 22     | F.Y. 2018          |
| 211                     | 136                 | _               | 6,013          | 9,136          | _             | 67            | 9,742            | 829           | 8,913   |        | F.Y. 2019          |
|                         |                     |                 | *              | ŕ              |               |               | · ·              |               | *   |        |                    |
| 110                     | 34                  | -               | 1,040          | 225            | _             | 33            | 2,648            | 181           | 2,467   | _      | Q1 2019            |
| 1                       | 34                  | _               | 1,167          | 81             | _             | 16            | 2,039            | 216           | 1,823   | _      | Q2                 |
| 92                      | 34                  | _               | 1,582          | 64             | _             | 17            | 2,628            | 211           | 2,417   | _      | Q3                 |
| 50                      | 51                  | _               | 1,918          | 8,872          | _             | 17            | 2,529            | 160           | 2,369   | -      | Q4                 |
| 68                      | 17                  | _               | 1,346          | 119            | _             | 17            | 2,546            | 242           | 2,304   | 47     | Q1 2020            |
| 31                      | 17                  | -               | 366            | 56             | -             | =-            | 913              | 105           | 808   | -      | Jan. 2019          |
| 16                      | 17                  | -               | 354            | 65             | -             | -             | 868              | 46            | 822   | -      | Feb.               |
| 63                      | _                   | -               | 320            | 104            | _             | 33            | 867              | 30            | 837   | _      | Mar.               |
| _                       | _                   | -               | 453            | 49             | _             | _             | 903              | 98            | 805   | _      | Apr.               |
| _                       | _                   | _               | 311            | 21             | _             | 16            | 513              | 33            | 480   | _      | May                |
| 1                       | 34                  | _               | 403            | 11             | _             | _             | 623              | 85            | 538   | _      | Jun.               |
| 72                      | _                   | _               | 496            | _              | _             | _             | 615              | 57            | 558   | _      | Jul.               |
| 19                      | 34                  | _               | 325            | 35             | _             | 17            | 1,024            | 112           | 912   | _      | Aug.               |
| 1                       |                     | -               | 761            | 29             | -             |               | 989              | 42            | 947   | _      | Sep.               |
| 25                      | 34                  | _               | 518            | 14             | _             | 17            | 894              | 47            | 847   | _      | Oct.               |
| -                       | -                   | _               | 537            | 8,826          | _             | -             | 757              | 71            | 686   | _      | Nov.               |
| 25                      | 17                  | _               | 863            | 32             | _             | -             | 878              | 42            | 836   | _      | Dec.               |
| 42                      | 17                  | _               | 457            | 46             | _             | 17            | 807              | 19            | 788   | -      | Jan. 2020          |
| 5                       | -                   | _               | 180            | 37             | _             | -             | 881              | 46            | 835   | -      | Feb.               |
| 21                      |                     |                 | 709            | 36             |               |               | 858              | 177           | 681   | 47     | Mar.               |

|             |               |                  |        |                              |   |        |                |                 |       | $\longrightarrow$            |
|-------------|---------------|------------------|--------|------------------------------|---|--------|----------------|-----------------|-------|------------------------------|
|             | 潤滑油<br>(つづき)  | アスファルト<br>合計     |        |                              |   |        |                | グリース<br>合計      |       |                              |
|             | アフリカ<br>(つづき) |                  | アジア    |                              |   | ヨーロッパ  |                |                 | アジア   |                              |
| 年・期・月       | エジプト<br>Egypt | Asphalt<br>Total | Asia   | 大韓民国<br>Republic of<br>Korea | 中華人民<br>共和国<br>People's<br>Republic of<br>China | Europe | ドイツ<br>Germany | Grease<br>Total | Asia  | 大韓民国<br>Republic of<br>Korea |
| 平成27年       | 961           |                  | 75,623 | 51,697                       | 23,926  | 27     | 27             | 1,005           | 42    | 14                           |
| 28          | 618           |                  | 91,644 | 82,594                       | 9,050   | 8      | 8              | 1,213           | 45    | 1                            |
| 29          | 431           |                  | 91,571 | 85,541                       | 6,030   | 22     | 22             | 1,226           | 300   | 13                           |
| 30          | 22            |                  | 69,534 | 63,514                       | 6,020   | _      | _              | 1,711           | 671   | 7                            |
| 令和 1        | _             | 44,425           | 44,425 | 41,405                       | 3,020   | _      | _              | 1,817           | 858   | _                            |
| 平成30年度      | 22            | 60,505           | 60,505 | 57,485                       | 3,020   | _      | _              | 1,632           | 774   | -                            |
| 令和 1        | 47            |                  | 22,274 | 22,274                       |   | -      | -              | 1,954           | 1,013 | _                            |
| 平成31年 1~ 3月 | _             | 27,138           | 27,138 | 24,118                       | 3,020   | _      | _              | 327             | 154   | _                            |
| $4\sim 6$   | _             | 4,114            | 4,114  | 4,114                        |   |        | _              | 475             | 207   | _                            |
| 令和 1年 7~ 9  | _             | 2,054            | 2,054  | 2,054                        |   | -      | -              | 592             | 294   | _                            |
| 10~12       | -             | 11,119           | 11,119 | 11,119                       | _   | _      | _              | 423             | 203   | _                            |
| 令和 2年 1~ 3月 | 47            | 4,987            | 4,987  | 4,987                        | _   | _      | -              | 464             | 309   | -                            |
| 平成31年 1月    | _             | 19,032           | 19,032 | 19,032                       | _   | _      | _              | 110             | 42    | _                            |
| 2           | -             | 7,077            | 7,077  | 4,057                        | 3,020   | _      | _              | 117             | 57    | _                            |
| 3           | -             | 1,029            | 1,029  | 1,029                        | _   | _      | _              | 100             | 55    | _                            |
| 4           | _             | 1,035            | 1,035  | 1,035                        | -   | _      | _              | 85              | 32    | _                            |
| 令和 1年 5     | -             | 2,058            | 2,058  | 2,058                        | _   | _      | _              | 249             | 68    | _                            |
| 6           | -             | 1,021            | 1,021  | 1,021                        | _   | _      | _              | 141             | 107   | _                            |
| 7           | -             | 1,032            | 1,032  | 1,032                        | _   | _      | _              | 157             | 66    | _                            |
| 8           | _             | _                | _      | _                            | _   | _      | _              | 148             | 79    | _                            |
| 9           | _             | 1,022            | 1,022  | 1,022                        | _   | _      | _              | 287             | 149   | _                            |
| 10          | _             | 5,040            | 5,040  | 5,040                        | _   | _      | _              | 150             | 111   | _                            |
| 11          | _             | 5,058            | 5,058  | 5,058                        | _   | _      | _              | 118             | 26    | _                            |
| 250 2年 1月   | _             | 1,021            | 1,021  | 1,021                        | _   | _      | _              | 155             | 66    | _                            |
| 令和 2年 1月    | _             | 2,042            | 2,042  | 2,042                        | _   | _      | _              | 102             | 70    | _                            |
| 2 3         | -             | 1,935            | 1,935  | 1,935                        | _   | _      | _              | 142             | 69    | _                            |
| <u> </u>    | 47            | 1,010            | 1,010  | 1,010                        |   |        | _              | 220             | 170   |                              |

|                 |        |               |                       |        |   |                |                   |                  |   | $\longrightarrow$                   |
|-----------------|--------|---------------|-----------------------|--------|---|----------------|-------------------|------------------|---|-------------------------------------|
|                 | グリース(つ | づき)           | パラフィン<br>合計           |        |   |                |                   |                  |   | 液化石油<br>ガス合計                        |
|                 | アフリカ   |               |                       | アジア    |   |                |                   | 北ア刈カ             |   |                                     |
| 年·期·月           | Africa | エジプト<br>Egypt | Paraffin<br>Wax Total | Asia   | 中華人民<br>共和国<br>People's<br>Republic of<br>China | タイ<br>Thailand | マレーシア<br>Malaysia | North<br>America | アメリカ<br>合衆国<br>United<br>States of<br>America | Liquefied<br>Petroleum<br>Gas Total |
| 平成27年           | -      | -             | 16,085                | 11,690 | 5,587   | -              | 6,103             | 4,395            |   | 10,782,081                          |
| 28              | _      | _             | 19,747                | 15,498 | 4,271   | _              | 11,227            | 4,249            |   | 10,650,255                          |
| 29<br>30        | 3      | 3             |                       | 14,572 | 2,754   | _              | 11,818            | 4,496            |   | 10,663,735                          |
| 50<br>令和 1      | 1      | 1             | 15,103                | 10,594 | _   | _              | 10,594            | 4,509            |   | 10,919,571                          |
| 1 11 11         | _      | _             | 11,871                | 7,571  | -   |                | 7,571             | 4,300            | 4,300   | 10,762,268                          |
| 平成30年度          | _      | _             | 14,600                | 9,996  | _   | _              | 9,996             | 4,604            | 4,604   | 10,793,683                          |
| 令和 1            | _      | -             | 10,622                | 6,451  | 1,034   | 483            | 4,934             | 4,171            | 4,171   | 10,785,634                          |
| 平成31年 1~ 3月     | _      | _             | 3,888                 | 2,914  | _   | _              | 2,914             | 974              | 974   | 2,912,041                           |
| $4\sim 6$       | _      | -             | 3,179                 | 2,346  | _   | _              | 2,346             | 833              | 833   | 2,571,744                           |
| 令和 1年 7~ 9      | _      | _             | 3,699                 | 2,311  | _   | _              | 2,311             | 1,388            | 1,388   | 2,660,642                           |
| 10~12           | _      | _             | 1,105                 | _      | _   | _              | _                 | 1,105            | 1,105   | 2,617,841                           |
| 令和 2年 1~ 3月     | -      | _             | 2,639                 | 1,794  | 1,034   | 483            | 277               | 845              | 845   | 2,935,407                           |
| 平成31年 1月        | _      | -             | 2,301                 | 1,941  | -   | _              | 1,941             | 360              | 360   | 1,048,073                           |
| 2               | _      | _             | 404                   | _      | _   | _              | _                 | 404              | 404   | 1,218,165                           |
| 3               | _      | -             | 1,183                 | 973    | _   | _              | 973               | 210              | 210   | 645,803                             |
| 4               | _      | _             | 500                   | _      | _   | _              | _                 | 500              | 500   | 742,192                             |
| 令和 1年 5         | _      | _             | 47                    | _      | _   | _              | _                 | 47               | 47  | 979,953                             |
| 6               | _      | _             | 2,632                 | 2,346  | _   | _              | 2,346             | 286              | 286   | 849,599                             |
| 7               | _      | _             | 2,117                 | 1,708  | _   | _              | 1,708             | 409              | 409   | 830,279                             |
| 8               | _      | _             | 710                   | _      | _   | _              |                   | 710              | 710   | 1,084,916                           |
| 9               | _      | -             | 872                   | 603    | _   | _              | 603               | 269              | 269   | 745,447                             |
| 10              | _      | _             | 443                   | -      | _   | _              | _                 | 443              | 443   | 689,685                             |
| 11<br>12        | _      | _             | 339                   | _      | _   | _              | _                 | 339              | 339   | 762,471                             |
| 12<br>令和 2年 1月  | _      | _             | 323                   | 1 011  | 1.004   | _              | - 077             | 323              | 323   | 1,165,685                           |
| 77 和 2年 1月<br>2 | _      | _             | 1,509<br>227          | 1,311  | 1,034   | _              | 277               | 198<br>227       | 198<br>227                                    | 1,044,978<br>862,734                |
| 3               | _      | _             | 903                   | 483    | _   | 483            | _                 | 420              | 420   | ,                                   |
| <u> </u>        |        |               | 903                   | 483    | _   | 483            |                   | 420              | 420   | 1,027,695                           |

|                 |                |                         | ヨーロッパ  |                     |                 |                |                | 北アメリカ            |               |   | Year,              |
|-----------------|----------------|-------------------------|--------|---------------------|-----------------|----------------|----------------|------------------|---------------|---|--------------------|
| 香港<br>Hong Kong | タイ<br>Thailand | シンガ<br>ポール<br>Singapore | Europe | オランダ<br>Netherlands | ベルギー<br>Belgium | フランス<br>France | ドイツ<br>Germany | North<br>America | カナダ<br>Canada | アメリカ<br>合衆国<br>United<br>States of<br>America | Quarter<br>& Month |
| 6               | 15             | 7                       |        | 91                  | 12              | 20             | 20             | 820              | 18            |   | C.Y. 2015          |
| 10              | 17             | 17                      | 147    | 90                  | _               | 13             | 44             | 1,021            | _             |   | C.Y. 2016          |
| 19              | 220            | 48                      | 149    | 73                  | _               | _              | 76             | 774              | 60            |   | C.Y. 2017          |
| 2               | 654            | 8                       | 228    | 36                  | _               | 1              | 191            | 811              | _             |   | C.Y. 2018          |
| 8               | 825            | 25                      | 168    | 119                 | _               | _              | 49             | 791              | _             | 791   | C.Y. 2019          |
| _               | 762            | 12                      | 214    | 54                  | _               | 1              | 159            | 644              | _             | 644   | F.Y. 2018          |
| 11              | 976            | 26                      | 177    | 101                 | _               | _ 1            | 76             | 764              | _             |   | F.Y. 2019          |
|                 |                |                         |        |                     |                 |                |                |                  |               |   |                    |
| _               | 147            | 7                       | 24     | 18                  | _               | _              | 6              | 149              | _             |   | Q1 2019            |
| 1               | 197            | 9                       | 53     | 37                  | _               | _              | 16             | 215              | _             | 215   | Q2                 |
| 4               | 286            | 4                       | 51     | 46                  | _               | _              | 5              | 247              | _             | 247   |                    |
| 3               | 195            | 5                       | 40     | 18                  | _               | _              | 22             | 180              | _             | 180   |                    |
| 3               | 298            | 8                       | 33     | _                   | _               | _              | 33             | 122              | _             | 122   | Q1 2020            |
| _               | 39             | 3                       | 23     | 18                  | _               | _              | 5              | 45               | _             | 45  | Jan. 2019          |
| _               | 56             | 1                       |        |                     | _               | _              |                | 60               | _             |   | Feb.               |
| _               | 52             | 3                       | 1      | _                   | _               | _              | 1              | 44               | _             |   | Mar.               |
| _               | 28             | 4                       | 14     | _                   | _               | -              | 14             | 39               | -             | 39  | Apr.               |
| _               | 65             | 3                       | 19     | 19                  | _               | _              | _              | 162              | _             | 162   | May                |
| 1               | 104            | 2                       | 20     | 18                  | _               | _              | 2              | 14               | _             | 14  | Jun.               |
| -               | 65             | 1                       | 18     | 18                  | _               | _              | _              | 73               | _             | 73  | Jul.               |
| _               | 78             | 1                       | 29     | 28                  | _               | _              | 1              | 40               | _             |   | Aug.               |
| 4               | 143            | 2                       | 4      | -                   | -               | -              | 4              | 134              | -             | 134   | Sep.               |
| 3               | 104            | 4                       | 6      | _                   | _               | _              | 6              | 33               | _             |   | Oct.               |
| _               | 26             |                         | 20     | 18                  | _               | _              | 2              | 72               | _             |   | Nov.               |
|                 | 65             | 1                       | 14     | _                   | _               | _              | 14             | 75               | _             |   | Dec.               |
| 3               | 65             | 2                       | 11     | _                   | _               | _              | 11             | 21               | _             | 21  | Jan. 2020          |
| _               | 65             | 4                       | 13     | _                   | _               | _              | 13             | 60               | _             |   | Feb.               |
| _               | 168            | 2                       | 9      | _                   | _               | _              | 9              | 41               | _             | 41  | Mar.               |

| アジア   |  |                         |                           |   |   |   |   |   |   | ヨーロッパ                 | Year,   |
|---|--|-------------------------|---------------------------|---|---|---|---|---|---|-----------------------|---|
| Asia  | 大韓民国<br>Republic of<br>Korea               | シンガ<br>ポール<br>Singapore | インド<br>ネシア<br>Indonesia   | 東ティ<br>モール<br>Timor-<br>Leste                       | バーレーン<br>Bahrain                          | サウジ<br>アラビア<br>Saudi<br>Arabia                          | クウェート<br>Kuwait   | カタール<br>Qatar   | アラブ首長国<br>連邦<br>United Arab<br>Emirates                             | Europe                | Quarter<br>& Month  |
| 7,211,618<br>6,434,128<br>4,257,980<br>3,484,985<br>1,709,888           | 12,679<br>5,539<br>8,612<br>7,073<br>7,012 | -<br>-<br>-<br>274<br>- | 143<br>357<br>-<br>-<br>- | 175,726<br>143,518<br>127,323<br>125,618<br>111,031 | 25,166<br>30,924<br>110,430               | 1,056,252<br>1,129,831<br>623,250<br>828,378<br>172,935 | 1,155,008<br>1,283,393<br>1,016,720<br>636,853<br>269,636 | 2,552,254<br>2,009,855<br>1,230,406<br>867,145<br>247,270 | 2,259,556<br>1,861,635<br>1,226,503<br>988,720<br>791,574           | 138,486<br>23,039     | C.Y. 2015<br>C.Y. 2016<br>C.Y. 2017<br>C.Y. 2018<br>C.Y. 2019 |
| 2,751,917<br>1,587,203  | 7,060<br>5,422                             | 274<br>-                | -<br>-                    | 125,941<br>110,928                                  | 93,550<br>72,434                          | 626,151<br>210,481                                      | 365,237<br>254,613  | 540,792<br>268,866  |   |                       | F.Y. 2018<br>F.Y. 2019  |
| 453,437<br>494,948<br>360,010<br>401,493<br>330,752                     | 1,590<br>2,332<br>739<br>2,351             | -<br>-<br>-<br>-        | -<br>-<br>-<br>-          | 42,617<br>10,419<br>15,024<br>42,971<br>42,514      | 62,626<br>-<br>37,180<br>10,624<br>24,630 | 45,081<br>23,501<br>-<br>104,353<br>82,627              | 35,763<br>218,133<br>15,740<br>-<br>20,740                | 46,517<br>132,411<br>68,342<br>-<br>68,113                | 219,243<br>108,152<br>222,985<br>241,194<br>92,128                  | _                     | Q1 2019<br>Q2<br>Q3<br>Q4<br>Q1 2020                          |
| 171,092<br>136,698<br>145,647<br>102,337<br>231,268<br>161,343          | 794<br>796<br>-<br>794<br>791<br>747       | -<br>-<br>-<br>-        | -<br>-<br>-<br>-          | 42,617<br>-<br>-<br>-<br>-<br>10,419                | 34,282<br>12,037<br>16,307<br>-<br>-      | 45,081<br>-<br>-<br>23,501                              | 23,663<br>-<br>12,100<br>82,012<br>98,081<br>38,040       | 46,517<br>-<br>45,026<br>87,385                           | 69,736<br>32,267<br>117,240<br>19,531<br>63,869<br>24,752           | -<br>-<br>-<br>-      | Jan. 2019<br>Feb.<br>Mar.<br>Apr.<br>May<br>Jun.              |
| 155,432<br>127,379<br>77,199<br>71,996<br>153,675<br>175,822<br>147,192 | 739<br>-<br>-<br>782<br>790<br>779         | -<br>-<br>-<br>-<br>-   | -<br>-<br>-<br>-<br>-     | 15,024<br>-<br>-<br>-<br>42,971                     | 37,180<br>-<br>-<br>-<br>10,624<br>24,630 | 45,243<br>-<br>59,110<br>42,973                         | 15,740<br>-<br>-<br>-<br>-<br>-<br>20,740                 | 12,303<br>48,013<br>8,026<br>-<br>-<br>-<br>34,675        | 89,470<br>64,342<br>69,173<br>25,971<br>152,885<br>62,338<br>24,174 | -<br>-<br>-<br>-<br>- | Jul. Aug. Sep. Oct. Nov. Dec. Jan. 2020                       |
| 123,055<br>60,505   | _<br>_                                     | -<br>-                  | -<br>-                    | 42,514  |   | 39,654  |   | 33,438  | 47,103<br>20,851  | _<br>_                | Feb.<br>Mar.  |



|                                    | 1                                       |                             |                             |                                     |                               |   |                    |                              |                              | $\longrightarrow$     |
|------------------------------------|---|-----------------------------|-----------------------------|-------------------------------------|-------------------------------|---|--------------------|------------------------------|------------------------------|-----------------------|
|                                    | プロパン(つ                                  | づき)                         |                             |                                     |                               |   |                    |                              |                              |                       |
|                                    | アジア<br>(つづき)                            | ヨーロッパ                       |                             | 北ア刈カ                                |                               |   |                    | アフリカ                         |                              |                       |
| 年·期·月                              | アラブ首長国<br>連邦<br>United Arab<br>Emirates | Europe                      | ノルウェー<br>Norway             | North<br>America                    | カナダ<br>Canada                 | アメリカ<br>合衆国<br>United<br>States of<br>America | パナマ<br>Panama      | Africa                       | アルジェ<br>リア<br>Algeria        | ナイジェ<br>リア<br>Nigeria |
| 平成27年<br>28<br>29                  | 1,662,231<br>1,332,368<br>820,121       | 23,327<br>126,446<br>23,039 | 23,327<br>126,446<br>23,039 | 2,295,784<br>3,236,874<br>5,830,008 | -<br>-<br>-                   | 1,755,086<br>3,029,512<br>5,830,008           | 540,698<br>207,362 | 474,001<br>193,332<br>45,832 | 306,738<br>160,179<br>45,832 | 134,171<br>-<br>-     |
| 30<br>令和 1                         | 583,848<br>361,539                      |                             |                             | 6,687,535<br>7,655,325              | 344,965                       | 6,687,535<br>7,310,360                        | _                  | 46,486                       | 46,486<br>-                  | _                     |
| 平成30年度<br>令和 1                     | 537,491<br>275,091                      |                             | -<br>-                      | 7,170,860<br>7,792,256              | -<br>493,802                  | 7,170,860<br>7,298,454                        | -                  | 46,486<br>-                  | 46,486<br>-                  | -                     |
| 平成31年 1~ 3月<br>4~ 6<br>令和 1年 7~ 9  | 120,852<br>40,150                       | -<br>-                      | -<br>-                      | 2,160,786<br>1,819,544              | 20,976                        | 2,160,786<br>1,798,568                        | _                  | -                            |                              | -                     |
| 〒和 1年 7~ 9<br>10~12<br>令和 2年 1~ 3月 | 83,833<br>116,704<br>34,404             | _<br>_<br>_                 | -<br>-<br>-                 | 1,858,194<br>1,816,801<br>2,297,717 | 173,955<br>150,034<br>148,837 | 1,684,239<br>1,666,767<br>2,148,880           | -<br>-<br>-        | -<br>-<br>-                  | -<br>-<br>-                  | -<br>-<br>-           |
| 平成31年 1月<br>2                      | 34,524<br>3,618                         | _<br>_                      | _<br>_                      | 767,875<br>999,034                  | _<br>_                        | 767,875<br>999,034                            | -<br>-             | _<br>_                       | -<br>-                       | _<br>_                |
| 3<br>4<br>令和 1年 5                  | 82,710<br>11,558<br>28,592              | -<br>-<br>-                 | -<br>-<br>-                 | 393,877<br>509,033<br>657,233       | -<br>-<br>-                   | 393,877<br>509,033<br>657,233                 | -<br>-<br>-        | -<br>-<br>-                  | -<br>-<br>-                  | -<br>-<br>-           |
| 6<br>7                             | 44,096                                  | -<br>-                      | -<br>-                      | 653,278<br>526,633                  | 20,976<br>88,011              | 632,302<br>438,622                            | -<br>-             | -<br>-                       | -<br>-                       | -<br>-                |
| 8<br>9<br>10                       | 21,570<br>18,167<br>10,006              | _<br>_<br>_                 | -<br>-<br>-                 | 791,913<br>539,648<br>481,778       | 67,622<br>18,322<br>65,656    | 724,291<br>521,326<br>416,122                 | -<br>-<br>-        | -<br>-<br>-                  | -<br>-<br>-                  | -<br>-<br>-           |
| 11<br>12<br>令和 2年 1月               | 69,488<br>37,210<br>12,095              | -<br>-<br>-                 | -<br>-<br>-                 | 502,952<br>832,071<br>767,461       | 19,590<br>64,788<br>47,900    | 483,362<br>767,283<br>719,561                 | -<br>-<br>-        | -<br>-<br>-                  | -<br>-<br>-                  | -<br>-<br>-           |
| 2 3                                | 11,786<br>10,523                        | -<br>-                      | -<br>-                      | 658,446<br>871,810                  | 29,323<br>71,614              | 629,123<br>800,196                            | -<br>-             | -<br>-                       | -<br>-                       | _<br>                 |

(単位:kl, アスファルト以降:t/Unit:kl, from Asphalt onward is ton)

|                          |                      |                    |                              |                         | (単位:1                   | d, アスファル                      | 小以降:t/U          | Jnit:kl, fror                  | n Asphalt on    | ward is ton)  |                    |
|--------------------------|----------------------|--------------------|------------------------------|-------------------------|-------------------------|-------------------------------|------------------|--------------------------------|-----------------|---------------|--------------------|
|                          | プロパン<br>合計           |                    |                              |                         |                         |                               |                  |                                |                 |               |                    |
|                          |                      |                    |                              |                         |                         |                               |                  |                                |                 |               |                    |
|                          |                      | アジア                |                              |                         |                         |                               |                  |                                |                 |               | Year,              |
| オースト<br>ラリア<br>Australia | P.P and<br>P.B Total | Asia               | 大韓民国<br>Republic of<br>Korea | シンガ<br>ポール<br>Singapore | インド<br>ネシア<br>Indonesia | 東ティ<br>モール<br>Timor-<br>Leste | バーレーン<br>Bahrain | サウジ<br>アラビア<br>Saudi<br>Arabia | クウェート<br>Kuwait | カタール<br>Qatar | Quarter<br>& Month |
| 572,841                  | 8,744,735            | 5,678,896          | 12,679                       | _                       | 143                     | 95,772                        | _                | 714,235                        | 1,029,153       |               | C.Y. 2015          |
| 550,047                  |                      | 4,782,950          | 5,539                        | _                       | 357                     | 73,216                        | _                | 802,838                        | 951,749         |               | C.Y. 2016          |
| 270,366                  |                      | 2,947,409          | 8,612                        | _                       | _                       | 59,389                        | 11,171           | 403,848                        | 778,587         |               | C.Y. 2017          |
| 365,194                  | , ,                  | 2,206,734          | 7,073                        | 274                     | _                       | 67,999                        | 16,283           | 552,932                        | 456,793         |               | C.Y. 2018          |
| 745,622                  | 8,831,688            | 789,910            | 7,012                        | _                       | _                       | 55,505                        | 47,901           | 44,457                         | 139,000         | 134,496       | C.Y. 2019          |
| 485,873                  | 8,977,380            | 1,550,589          | 7,060                        | 274                     | _                       | 68,031                        | 49,553           | 392,920                        | 223,095         | 272,165       | F.Y. 2018          |
| 686,484                  |                      | 693,219            | 5,422                        | _                       | -                       | 55,366                        | 27,632           | 41,682                         | 142,859         |               | F.Y. 2019          |
| 223,525                  |                      | 229,103            | 1,590                        |                         |                         | 22,544                        | 33,270           | 22,686                         | 5,041           |               | Q1 2019            |
| 92,317                   |                      | 275,623            | 2,332                        | _                       | _                       | 10,419                        | -                | _                              | 133,959         | 88,763        |                    |
| 252,259                  |                      | 118,387            | 739                          | _                       | _                       | - 00 540                      | 11,202           | 01.771                         | -               | 22,613        |                    |
| 177,521<br>164,387       |                      | 166,797<br>132,412 | 2,351                        | _                       | _                       | 22,542<br>22,405              | 3,429<br>13,001  | 21,771<br>19,911               | 8,900           |               | Q4<br>Q1 2020      |
| 104,367                  | 2,022,004            | 132,412            |                              |                         |                         | 22,400                        | 13,001           | 13,311                         | 0,900           | 55,731        | Q1 2020            |
| 85,084                   |                      | 75,421             | 794                          | _                       | _                       | 22,544                        | 12,518           | _                              | 5,041           |               | Jan. 2019          |
| 45,043                   |                      | 62,257             | 796                          | _                       | _                       | _                             | 12,037           | 22,686                         | _               | 23,120        |                    |
| 93,398                   |                      | 91,425             |                              | -                       | _                       | -                             | 8,715            | _                              |                 | _             | Mar.               |
| 47,516                   |                      | 69,624             | 794                          | _                       | _                       | _                             | _                | _                              | 57,272          | -             | Apr.               |
| 44,801                   |                      | 136,509            | 791                          | _                       | _                       | - 10 410                      | _                | _                              | 62,100          | 45,026        |                    |
| 111 020                  | 722,768              | 69,490             | 747<br>739                   | _                       | _                       | 10,419                        | 11 000           | _                              | 14,587          | 43,737        |                    |
| 111,932<br>83,237        |                      | 56,037<br>44,183   | 139                          | _                       | _                       | _                             | 11,202           | _                              | _               | 22,613        | Jul.               |
| 57,090                   |                      | 18,167             | _                            | _                       | _                       | _                             | _                | _                              | _               | 22,013        | Sep.               |
| 89,402                   |                      | 20,675             | 782                          | _                       | _                       | _                             | _                | 9,887                          | _               | _             | Oct.               |
| 35,349                   |                      | 70,278             | 790                          | _                       | _                       | _                             | _                | <i>3</i> ,001                  | _               | _             | Nov.               |
| 52,770                   |                      | 75,844             | 779                          |                         |                         | 22,542                        | 3,429            | 11,884                         | _               | _             | Dec.               |
| 73,704                   |                      | 44,261             | -                            | _                       | _                       | -                             | 13,001           | 9,912                          | 8,900           |               | Jan. 2020          |
| 18,922                   |                      | 67,629             | _                            | _                       | _                       | 22,405                        | -                | -                              | -               | 33,438        |                    |
| 71,761                   | 930,085              | 20,522             |                              | _                       | -                       | ,                             | -                | 9,999                          | _               | ,             | Mar.               |

|                |                    |                          | ブタン合計                  |                        |                               |                  |                                |                    |                    |   |                        |
|----------------|--------------------|--------------------------|------------------------|------------------------|-------------------------------|------------------|--------------------------------|--------------------|--------------------|---|------------------------|
|                | 大洋州                |                          |                        | アジア                    |                               |                  |                                |                    |                    |   | Year,                  |
| アンゴラ<br>Angola | Oceania            | オースト<br>ラリア<br>Australia | B.B Total              | Asia                   | 東ティ<br>モール<br>Timor-<br>Leste | バーレーン<br>Bahrain | サウジ<br>アラビア<br>Saudi<br>Arabia | クウェート<br>Kuwait    | カタール<br>Qatar      | アラブ首長国<br>連邦<br>United Arab<br>Emirates | Quarter<br>& Month     |
| 33,092         | 272,727            | 272,727                  | 2,037,346              | 1,532,722              | 79,954<br>70,302              |                  | 342,017<br>326,993             | 125,855<br>331,644 | 387,571<br>392,972 |   | C.Y. 2015<br>C.Y. 2016 |
| 33,153         | 253,934<br>151,227 | 253,934<br>151,227       | 2,056,719<br>1,666,220 | 1,651,178<br>1,310,571 | 67,934                        | 13,995           | 219,402                        | 238,133            | 392,972            |   | C.Y. 2016<br>C.Y. 2017 |
| _              | 162,273            | 162,273                  | 1,816,543              | 1,278,251              | 57,619                        | 14,641           | 275,446                        | 180,060            | 345,613            |   | C.Y. 2017              |
| _              | 386,453            | 386,453                  | 1,930,580              | 919,978                | 55,526                        | 62,529           | 128,478                        | 130,636            | 112,774            |   | C.Y. 2019              |
|                | ,                  | ŕ                        | , ,                    |                        |                               |                  |                                | · ·                |                    | ŕ                                       |                        |
| _              | 209,445            | 209,445                  | 1,816,303              | 1,201,328              | 57,910                        | 43,997           | 233,231                        | 142,142            | 268,627            |   | F.Y. 2018              |
| _              | 383,350            | 383,350                  | 1,916,809              | 893,984                | 55,562                        | 44,802           | 168,799                        | 111,754            | 123,699            | 389,368                                 | F.Y. 2019              |
| _              | 95,558             | 95,558                   | 426,594                | 224,334                | 20,073                        | 29,356           | 22,395                         | 30,722             | 23,397             | 98,391                                  | Q1 2019                |
| _              | 46,389             | 46,389                   | 430,188                | 219,325                | _                             | _                | 23,501                         | 84,174             | 43,648             | 68,002                                  | Q2                     |
| _              | 160,328            | 160,328                  | 523,733                | 241,623                | 15,024                        | 25,978           | · –                            | 15,740             | 45,729             | 139,152                                 | Q3                     |
| -              | 84,178             | 84,178                   | 550,065                | 234,696                | 20,429                        | 7,195            | 82,582                         | -                  | _                  | 124,490                                 |                        |
| -              | 92,455             | 92,455                   | 412,823                | 198,340                | 20,109                        | 11,629           | 62,716                         | 11,840             | 34,322             | 57,724                                  | Q1 2020                |
| _              | 29,100             | 29,100                   | 175,677                | 95,671                 | 20,073                        | 21,764           | _                              | 18,622             | _                  | 35,212                                  | Jan. 2019              |
| _              | 21,951             | 21,951                   | 134,923                | 74,441                 |                               |                  | 22,395                         | ,                  | 23,397             | 28,649                                  |                        |
| _              | 44,507             | 44,507                   | 115,994                | 54,222                 | _                             | 7,592            | ´ –                            | 12,100             | ´ –                | 34,530                                  | Mar.                   |
| _              | 23,980             | 23,980                   | 139,555                | 32,713                 | _                             | _                | _                              | 24,740             | _                  | 7,973                                   |                        |
| _              | 22,409             | 22,409                   | 163,802                | 94,759                 | _                             | _                | 23,501                         | 35,981             | _                  | 35,277                                  |                        |
| _              | _                  | _                        | 126,831                | 91,853                 | _                             | _                | _                              | 23,453             | 43,648             |   |                        |
| _              | 87,985             | 87,985                   | 159,624                | 99,395                 | _                             | 25,978           | -                              | 15,740             | 12,303             |   |                        |
| _              | 45,471             | 45,471                   | 203,349                | 83,196                 | 15,024                        | -                | -                              | -                  | 25,400             |   |                        |
| _              | 26,872             | 26,872                   | 160,760                | 59,032                 | _                             | _                | _                              | _                  | 8,026              |   |                        |
| _              | 41,803             | 41,803                   | 145,429                | 51,321                 | _                             | _                | 35,356                         | _                  | _                  | 15,965                                  |                        |
| _              | 3,600              | 3,600                    | 185,641                | 83,397                 | -                             | -                | -                              | -                  | -                  | 83,397                                  |                        |
| _              | 38,775             | 38,775                   | 218,995                | 99,978                 | 20,429                        | 7,195            | 47,226                         | - 11.040           | - 04.000           | 25,128                                  |                        |
| _              | 54,702             | 54,702                   | 178,554                | 102,931                | - 20 100                      | 11,629           | 33,061                         | 11,840             | 34,322             |   | Jan. 2020              |
| _              | 97.759             | 97 759                   | 136,659                | 55,426                 | 20,109                        | _                |                                |                    | _                  | 35,317                                  |                        |
|                | 37,753             | 37,753                   | 97,610                 | 39,983                 | _                             | _                | 29,655                         | =                  | _                  | 10,328                                  | Mar.                   |

|                |        |                 |                  |   |        |                       |                       |                |         | $\longrightarrow$        |
|----------------|--------|-----------------|------------------|---|--------|-----------------------|-----------------------|----------------|---------|--------------------------|
|                | ブタン(つつ | <b>がき</b> )     |                  |   |        |                       |                       |                |         |                          |
|                | ヨーロッパ  |                 | 北ア刈カ             |   | アフリカ   |                       |                       |                | 大洋州     |                          |
| 年・期・月          | Europe | ノルウェー<br>Norway | North<br>America | アメリカ<br>合衆国<br>United<br>States of<br>America | Africa | アルジェ<br>リア<br>Algeria | ナイジェ<br>リア<br>Nigeria | アンゴラ<br>Angola | Oceania | オースト<br>ラリア<br>Australia |
| 平成27年          | -      | -               | 112,859          | 112,859                                       | 91,651 | 12,023                | 67,100                | 12,528         | 300,114 | 300,114                  |
| 28             | 12,040 | 12,040          | 84,796           | 84,796  | 12,592 | -                     | -                     | 12,592         | 296,113 | 296,113                  |
| 29             | _      | _               | 236,510          | 236,510                                       | _      | _                     | _                     | _              | 119,139 | 119,139                  |
| 30             | _      | _               | 335,371          | 335,371                                       | _      | _                     | _                     | _              | 202,921 | 202,921                  |
| 令和 1           | _      | _               | 651,433          | 651,433                                       | _      | _                     | _                     | _              | 359,169 | 359,169                  |
| 平成30年度         | _      | _               | 338,547          | 338,547                                       | _      | _                     | _                     | _              | 276,428 | 276,428                  |
| 令和 1           | _      | _               | 719,691          | 719,691                                       | _      | _                     | -                     | -              | 303,134 | 303,134                  |
| 平成31年 1~ 3月    |        | _               | 74,293           | 74,293  | -      | -                     | -                     |                | 127,967 | 127,967                  |
| $4\sim 6$      | -      | _               | 164,935          | 164,935                                       | _      | _                     | _                     | _              | 45,928  | 45,928                   |
| 令和 1年 7~ 9     | -      | _               | 190,179          | 190,179                                       | _      | _                     | _                     | _              | 91,931  | 91,931                   |
| 10~12          | -      | _               | 222,026          | 222,026                                       | _      | _                     | _                     | _              | 93,343  | 93,343                   |
| 令和 2年 1~ 3月    | -      | -               | 142,551          | 142,551                                       | -      | -                     | -                     | -              | 71,932  | 71,932                   |
| 平成31年 1月       |        | -               | 24,022           | 24,022  | -      | -                     | _                     | _              | 55,984  | 55,984                   |
| 2              | -      | _               | 37,390           | 37,390  | _      | _                     | _                     | _              | 23,092  | 23,092                   |
| 3              | -      | _               | 12,881           | 12,881  | _      | _                     | _                     | _              | 48,891  | 48,891                   |
| 4              | _      | _               | 83,306           | 83,306  | _      | _                     | _                     | _              | 23,536  | 23,536                   |
| 令和 1年 5        | -      | _               | 46,651           | 46,651  | _      | _                     | -                     | _              | 22,392  | 22,392                   |
| 6              | _      | _               | 34,978           | 34,978  | _      | _                     | _                     | _              | -       | -                        |
| (              | _      | _               | 36,282           | 36,282  | _      | _                     | _                     | _              | 23,947  | 23,947                   |
| 8              | _      | _               | 82,387           | 82,387  | _      | _                     | _                     | _              | 37,766  | 37,766                   |
| 9              | _      | _               | 71,510           | 71,510  | _      | _                     | _                     | _              | 30,218  | 30,218                   |
| 10<br>11       | _      | _               | 46,509           | 46,509  | _      | _                     | _                     | _              | 47,599  | 47,599                   |
| 11<br>12       | _      | _               | 70,495           | 70,495  | _      | _                     | _                     | _              | 31,749  | 31,749                   |
| 令和 2年 1月       | _      | _               | 105,022          | 105,022                                       | _      | _                     | _                     | _              | 13,995  | 13,995                   |
| 77和 2年 1月<br>2 | _      | _               | 56,621           | 56,621  | _      | _                     | _                     | _              | 19,002  | 19,002                   |
| 3              | _      | _               | 62,311           | 62,311  | _      | _                     | _                     | _              | 18,922  | 18,922                   |
| ა              |        |                 | 23,619           | 23,619  |        |                       |                       |                | 34,008  | 34,008                   |

|                 | 液化天然ガ                  | ス(つづき)          |                     |                  |               |                        |                        |   |  |                    |
|-----------------|------------------------|-----------------|---------------------|------------------|---------------|------------------------|------------------------|---|--|--------------------|
|                 | ヨーロッパ                  |                 |                     |                  |               |                        | 北ア刈カ                   |   |  | 南アメリカ              |
| 年·期·月           | Europe                 | ノルウェー<br>Norway | オランダ<br>Netherlands | フランス<br>France   | スペイン<br>Spain | ロシア<br>Russia          | North<br>America       | アメリカ<br>合衆国<br>United<br>States of<br>America | トリニダード・<br>トバゴ<br>Trinidad<br>and Tobago | South<br>America   |
| 平成27年           | 7,192,680              | 60,914          | _                   | 61,739           | 134,585       | 6,935,442              | 157,121                | 157,121                                       | -  | 148,233            |
| 28<br>29        | 7,380,455              | _               | _                   | 334,332          | -             | 7,046,123              | 57,090                 | - 002 170                                     | 57,090                                   | 100 226            |
| 30              | 6,714,504<br>6,418,747 | 63,160          | -<br>137,587        | 70,781<br>62,524 | _             | 6,643,723<br>6,155,476 | 1,004,175<br>2,476,259 | 893,179<br>2,360,090                          | 110,996<br>116,169                       | 198,336<br>428,995 |
| 令和 1            | 5,775,107              | 05,100          | 131,361             | 02,524           | _             | 5,775,107              | 3,042,781              | 2,889,524                                     | 153,257                                  | 677,133            |
|                 |                        |                 |                     |                  |               | , ,                    |                        |   | 100,201                                  | ŕ                  |
| 平成30年度          | 6,140,852              | 63,160          | 66,879              | 62,524           | -             | 5,948,289              | 2,757,474              | 2,757,474                                     | _  | 396,852            |
| 令和 1            | 5,618,239              | _               | _                   | _                | _             | 5,618,239              | 3,378,682              | 3,225,425                                     | 153,257                                  | 565,216            |
| 平成31年 1~ 3月     | 1,703,470              | -               | _                   | _                | _             | 1,703,470              | 799,052                | 799,052                                       | _  | 184,832            |
| 4~ 6            | 1,098,337              | _               | _                   | _                | _             | 1,098,337              | 473,206                | 473,206                                       | _  | 209,217            |
| 令和 1年 7~ 9      | 1,423,018              | _               | _                   | _                | _             | 1,423,018              | 772,329                | 619,072                                       | 153,257                                  | 141,199            |
| 10~12           | 1,550,282              | _               | _                   | _                | _             | 1,550,282              | 998,194                | 998,194                                       | _  | 141,885            |
| 令和 2年 1~ 3月     | 1,546,602              | _               | _                   | _                | _             | 1,546,602              | 1,134,953              | 1,134,953                                     | _  | 72,915             |
| 平成31年 1月        | 673,215                | -               | _                   | _                | -             | 673,215                | 266,567                | 266,567                                       | -  | _                  |
| 2               | 514,780                | -               | -                   | _                | -             | 514,780                | 334,739                | 334,739                                       | -  | -                  |
| 3               | 515,475                | _               | _                   | _                | _             | 515,475                | 197,746                | 197,746                                       | _  | 184,832            |
| 4<br>^ T= 1 = 5 | 387,146                | _               | _                   | _                | _             | 387,146                | 138,177                | 138,177                                       | _  | 69,314             |
| 令和 1年 5         | 452,221                | _               | _                   | _                | _             | 452,221                | 131,020                | 131,020                                       | _  | 139,903            |
| 6               | 258,970                | _               | _                   | _                | _             | 258,970                | 204,009                | 204,009                                       | -<br>50 000                              |                    |
| 8               | 517,840                | _               | _                   | _                | -             | 517,840                | 220,262                | 143,340                                       | 76,922<br>–                              | 69,401             |
| 9               | 518,594<br>386,584     | _               | _                   | _                | -             | 518,594<br>386,584     | 272,372<br>279,695     | 272,372<br>203,360                            | 76,335                                   | 71,798             |
| 10              | 452,378                | _               | _                   | _                | _             | 452,378                | 457,740                | 457,740                                       | 70,333<br>-                              | 71,798             |
| 11              | 450,436                | _               | _                   | _                | _             | 450,436                | 266,292                | 266,292                                       | _  | 11,221             |
| 12              | 647,468                | _               | _                   | _                | _             | 647,468                | 274,162                | 274,162                                       | _  | 70,664             |
| 令和 2年 1月        | 451,520                | _               | _                   | _                | _             | 451,520                | 405,233                | 405,233                                       | _  |                    |
| 2               | 580,817                | _               | _                   | _                | _             | 580,817                | 402,411                | 402,411                                       | _  | 72,915             |
| 3               | 514,265                | _               | _                   | _                | _             | 514,265                | 327,309                | 327,309                                       | _  | , —                |

(単位:kl, アスファルト以降:t/Unit:kl, from Asphalt onward is ton)

|            |            |             |           |             | (単位:]     | 幻, / 人ノア/ | い以降:t/l    | Jnit:ki, iro | m Aspnait on | ward is ton) |           |
|------------|------------|-------------|-----------|-------------|-----------|-----------|------------|--------------|--------------|--------------|-----------|
| 液化天然       |            |             |           |             |           |           |            |              |              |              |           |
| ガス合計       |            |             |           |             |           |           |            |              |              |              |           |
|            | アジア        |             |           |             |           |           |            |              |              |              |           |
|            |            |             | •         |             |           |           |            |              | •            | •            | Year,     |
| Liquefied  |            |             |           |             |           |           |            |              | アラブ首長国       |              | Quarter   |
| Natural    |            | 大韓民国        | シンガ       | マレーシア       | ブルネイ      | インド       | カタール       | オマーン         | リプノ目 英国連邦    | イエメン         | & Month   |
| Gas Total  | Asia       | Republic of | ポール       | Malaysia    | Brunei    | ネシア       | Qatar      | Oman         | United Arab  | Yemen        |           |
|            |            | Korea       | Singapore | iviaiay sia | Druner    | Indonesia | Qatai      | Oman         | Emirates     | remen        |           |
|            |            |             |           |             |           |           |            |              |              |              |           |
|            | 47,007,505 | _           |           | 15,454,224  | 4,229,701 |           | 14,432,810 | 2,330,593    |              |              | C.Y. 2015 |
|            | 43,870,087 | 66,920      |           | 14,731,502  | 4,074,775 |           | 12,185,364 | 2,404,747    | 4,987,301    | _            | C.Y. 2016 |
| , ,        | 41,329,821 | 56,724      | ,         | 14,489,782  | 3,667,628 | 5,806,121 |            | 2,649,165    | 4,682,970    |              | C.Y. 2017 |
|            | 38,239,743 | _           |           | 11,019,206  | 4,181,432 |           | 10,244,398 | 3,075,810    | 4,976,678    | -            | C.Y. 2018 |
| 72,221,502 | 31,189,095 | _           | _         | 8,799,251   | 4,128,273 | 3,789,044 | 9,606,633  | 2,624,931    | 2,240,963    | _            | C.Y. 2019 |
| 75 893 420 | 35,809,667 | _           | _         | 9,645,413   | 4,255,780 | 4 366 859 | 10,236,739 | 2,569,077    | 4,735,799    | _            | F.Y. 2018 |
|            | 30,162,241 | _           | _         | 9,278,431   | 3,984,896 | 3,179,106 | 9,584,309  | 2,619,485    | 1,516,014    | _            | F.Y. 2019 |
|            | , ,        |             |           |             |           | , ,       |            |              | , ,          |              |           |
| 20,985,935 | 9,903,398  | _           | _         | 2,687,537   | 1,312,004 | 1,366,841 | 2,819,480  | 505,974      | 1,211,562    | _            | Q1 2019   |
| 15,255,487 | 6,838,041  | _           | _         | 2,159,202   | 980,004   | 893,745   | 1,863,177  | 820,967      | 120,946      | _            | Q2        |
| 18,003,955 |            | _           | _         | 2,035,893   | 664,913   | 766,058   | 2,219,568  | 752,554      | 430,162      | -            | Q3        |
| 17,976,125 | 7,578,508  | _           | _         | 1,916,619   | 1,171,352 | 762,400   | 2,704,408  | 545,436      | 478,293      | -            | Q4        |
| 19,893,139 | 8,876,544  | _           | _         | 3,166,717   | 1,168,627 | 756,903   | 2,797,156  | 500,528      | 486,613      | _            | Q1 2020   |
| 7,510,854  | 3,535,682  | _           | _         | 903,550     | 461,611   | 600,241   | 1,019,437  | 188,753      | 362,090      | _            | Jan. 2019 |
| 6,900,333  | 3,433,550  | _           | _         | 922,369     | 452,904   | 419,681   | 1,145,094  | 67,183       | 426,319      | _            | Feb.      |
| 6,574,748  | 2,934,166  | _           | _         | 861,618     | 397,489   | 346,919   | 654,949    | 250,038      | 423,153      | _            | Mar.      |
| 5,193,966  | 2,288,865  | _           | _         | 844,417     | 328,365   | 171,350   | 569,236    | 314,887      | 60,610       | _            | Apr.      |
| 5,405,057  | 2,236,886  | _           | _         | 800,987     | 325,624   | 226,639   | 692,685    | 190,951      | · –          | _            | May       |
| 4,656,464  | 2,312,290  | _           | _         | 513,798     | 326,015   | 495,756   | 601,256    | 315,129      | 60,336       | _            | Jun.      |
| 6,208,121  | 2,379,071  | _           | _         | 542,906     | 265,792   | 416,968   | 717,969    | 315,827      | 119,609      | -            | Jul.      |
| 5,713,662  | 2,042,799  | _           | _         | 556,294     | 266,136   | 170,081   | 725,052    | 252,779      | 72,457       | -            | Aug.      |
| 6,082,172  | 2,447,278  | _           | _         | 936,693     | 132,985   | 179,009   | 776,547    | 183,948      | 238,096      | _            | Sep.      |
| 5,846,147  | 2,352,455  | _           | _         | 568,065     | 455,486   | 232,505   | 727,364    | 129,836      | 239,199      | _            | Oct.      |
| 5,635,256  | 2,393,080  | _           | _         | 649,624     | 325,701   | 178,492   | 1,015,385  | 163,489      | 60,389       | _            | Nov.      |
| 6,494,722  | 2,832,973  | _           | _         | 698,930     | 390,165   | 351,403   | 961,659    | 252,111      | 178,705      | _            | Dec.      |
| 7,015,347  | 3,485,539  | _           | _         | 1,286,225   | 458,503   | 300,811   | 1,131,994  | 129,624      | 178,382      | _            | Jan. 2020 |
| 6,525,921  | 2,990,958  | _           | _         | 903,756     | 453,414   | 226,918   | 969,457    | 251,590      | 185,823      | _            | Feb.      |
| 6,351,871  | 2,400,047  | _           | _         | 976,736     | 256,710   | 229,174   | 695,705    | 119,314      | 122,408      | _            | Mar.      |

|             | アフリカ      |                       |               |                       |                               |                | 大洋州        |                          |  | Year,              |
|-------------|-----------|-----------------------|---------------|-----------------------|-------------------------------|----------------|------------|--------------------------|--|--------------------|
| ペルー<br>Peru | Africa    | アルジェ<br>リア<br>Algeria | エジプト<br>Egypt | ナイジェ<br>リア<br>Nigeria | 赤道ギニア<br>Equatorial<br>Guinea | アンゴラ<br>Angola | Oceania    | オースト<br>ラリア<br>Australia | パプア<br>ニュー<br>ギニア<br>Papua New<br>Guinea | Quarter<br>& Month |
| 148,233     | 4,648,550 | 696,099               | - "           | 3,695,023             | 257,428                       | _              |            | 17,935,609               | 3,904,396                                |                    |
| _           | 2,399,900 | 449,468               | _             | 1,693,124             | 257,308                       | _              |            | 21,636,758               | 3,865,801                                |                    |
| 198,336     | 1,928,143 | 73,264                | 130,225       | 1,389,837             | 270,571                       |                | 28,419,779 |                          | 4,139,149                                |                    |
| 428,995     | 1,862,790 | _                     | 62,516        | 1,468,963             | 64,037                        | 267,274        | 28,465,983 |                          | 2,938,450                                |                    |
| 677,133     | 845,095   | _                     | 62,120        | 714,155               | 68,820                        | _              | 30,692,291 | 27,100,090               | 3,592,201                                | C.Y. 2019          |
| 396,852     | 1,442,728 |                       | 124,636       | 986,781               | 64,037                        | 267,274        | 29,345,847 | 26,270,118               | 3,075,729                                |                    |
| 565,216     | 899,502   | -                     | -             | 830,682               | 68,820                        | -              | 30,504,826 | 26,900,805               | 3,604,021                                | F.Y. 2019          |
| 184,832     | 132,267   | _                     | 62,120        | 70,147                | _                             | _              | 8,262,916  | 7,333,903                | 929,013                                  | Q1 2019            |
| 209,217     | 137,821   | _                     | _             | 137,821               | _                             | _              | 6,498,865  | 5,613,655                | 885,210                                  | Q2                 |
| 141,199     | 185,106   | _                     | _             | 185,106               | _                             | _              | 8,613,155  | 7,799,633                | 813,522                                  | Q3                 |
| 141,885     | 389,901   | _                     | _             | 321,081               | 68,820                        | _              | 7,317,355  | 6,352,899                | 964,456                                  | Q4                 |
| 72,915      | 186,674   | -                     | -             | 186,674               | -                             | -              | 8,075,451  | 7,134,618                | 940,833                                  | Q1 2020            |
| _           | _         | _                     | _             | _                     | _                             | _              | 3,035,390  | 2,612,826                | 422,564                                  | Jan. 2019          |
| _           | 132,267   | _                     | 62,120        | 70,147                | _                             | _              | 2,484,997  | 2,193,004                | 291,993                                  | Feb.               |
| 184,832     | _         | _                     | _             | _                     | _                             | _              | 2,742,529  | 2,528,073                | 214,456                                  | Mar.               |
| 69,314      | _         | _                     | _             | _                     | _                             | _              | 2,310,464  | 2,007,506                | 302,958                                  | Apr.               |
| 139,903     | 63,786    | _                     | _             | 63,786                | _                             | _              | 2,381,241  | 2,094,234                | 287,007                                  | May                |
| _           | 74,035    | _                     | _             | 74,035                | _                             | _              | 1,807,160  | 1,511,915                | 295,245                                  | Jun.               |
| 69,401      | 63,707    | _                     | _             | 63,707                | _                             | _              | 2,957,840  | 2,582,511                | 375,329                                  | Jul.               |
| _           | 59,332    | _                     | _             | 59,332                | _                             | _              | 2,820,565  | 2,602,470                | 218,095                                  | Aug.               |
| 71,798      | 62,067    | _                     | _             | 62,067                | -                             | _              | 2,834,750  | 2,614,652                | 220,098                                  | Sep.               |
| 71,221      | 128,110   | _                     | -             | 59,290                | 68,820                        | -              | 2,384,243  | 2,076,078                | 308,165                                  | Oct.               |
| -           | 261,791   | _                     | -             | 261,791               | , –                           | _              | 2,263,657  | 2,038,969                | 224,688                                  | Nov.               |
| 70,664      | _         | _                     | _             | _                     | -                             | _              | 2,669,455  | 2,237,852                | 431,603                                  | Dec.               |
| -           | 55,356    | _                     | -             | 55,356                | _                             | _              | 2,617,699  | 2,334,751                | 282,948                                  | Jan. 2020          |
| 72,915      | -         | _                     | _             | · –                   | -                             | _              | 2,478,820  | 2,111,043                | 367,777                                  | Feb.               |
| . –         | 131,318   | _                     | _             | 131,318               | _                             | _              | 2,978,932  | 2,688,824                | 290,108                                  | Mar.               |

③月別輸出 / Export by Month

| 年•期•月        | 燃料油計                                   | ガソリン      | ナフサ     | ジェット       | 灯油       | 軽油        | 重油                |            |                 |
|--------------|--|-----------|---------|------------|----------|-----------|-------------------|------------|-----------------|
|              |  |           |         | 燃料油        |          |           |                   | A重油        | B·C重油           |
|              | Total of Main<br>Petroleum<br>Products | Gasoline  | Naphtha | Jet Fuel   | Kerosene | Gas Oil   | Fuel Oil<br>Total | Fuel Oil A | Fuel Oil<br>B•C |
| 平成 27年       | 31,608,085                             | 3,535,878 | 10,243  | 10,772,593 | 521,914  | 9,513,169 | 7,254,288         | 1,084,477  | 6,169,811       |
| 28           | 33,045,905                             | 3,253,797 | 17,296  | 11,064,075 | 582,070  | 9,150,489 | 8,978,178         | 920,380    | 8,057,798       |
| 29           | 32,091,083                             | 3,909,107 | 51,095  | 10,058,468 | 545,768  | 9,230,666 | 8,295,979         | 1,349,403  | 6,946,576       |
| 30           | 30,448,722                             | 3,282,646 | _       | 10,087,919 | 598,845  | 7,538,463 | 8,940,849         | 1,057,505  | 7,883,344       |
| 令和 1         | 34,069,069                             | 3,406,830 | 3,240   | 11,164,796 | 955,739  | 9,901,113 | 8,637,351         | 1,672,616  | 6,964,735       |
| 平成 30年度      | 31,951,127                             | 3,318,393 | -       | 10,709,428 | 697,399  | 8,412,932 | 8,812,975         | 1,112,298  | 7,700,677       |
| 令和 1         | 33,586,134                             | 3,117,453 | 3,240   | 10,607,853 | 996,240  | 9,067,853 | 9,793,495         | 1,809,646  | 7,983,849       |
| 平成 31年 1~ 3月 | 8,979,686                              | 1,313,471 | -       | 2,498,295  | 257,717  | 2,829,478 | 2,080,725         | 300,977    | 1,779,748       |
| 4∼ 6         | 7,509,341                              | 342,309   | 3,240   | 3,089,409  | 47,030   | 2,429,727 | 1,597,626         | 288,526    | 1,309,100       |
| 令和 1年 7~ 9   | 8,965,485                              | 502,112   | _       | 3,199,632  | 178,764  | 2,648,366 | 2,436,611         | 565,389    | 1,871,222       |
| 10~12        | 8,614,557                              | 1,248,938 | _       | 2,377,460  | 472,228  | 1,993,542 | 2,522,389         | 517,724    | 2,004,665       |
| 令和 2年 1~ 3月  | 8,496,751                              | 1,024,094 | -       | 1,941,352  | 298,218  | 1,996,218 | 3,236,869         | 438,007    | 2,798,862       |
| 平成 31年 1月    | 3,096,229                              | 461,051   | -       | 841,870    | 188,293  | 944,246   | 660,769           | 92,453     | 568,316         |
| 2            | 2,915,290                              | 464,406   | _       | 812,901    | 69,424   | 956,585   | 611,974           | 89,865     | 522,109         |
| 3            | 2,968,167                              | 388,014   | _       | 843,524    | -        | 928,647   | 807,982           | 118,659    | 689,323         |
| 4            | 2,347,583                              | 109,510   | _       | 953,653    | -        | 784,032   | 500,388           | 74,422     | 425,966         |
| 令和 1年 5      | 2,709,051                              | 152,326   | 1,620   | 1,134,541  | 23,109   | 880,873   | 516,582           | 95,156     | 421,426         |
| 6            | 2,452,707                              | 80,473    | 1,620   | 1,001,215  | 23,921   | 764,822   | 580,656           | 118,948    | 461,708         |
| 7            | 3,016,154                              | 155,697   | -       | 1,191,383  | 40,714   | 938,450   | 689,910           | 127,161    | 562,749         |
| 8            | 2,774,459                              | 190,141   | -       | 1,023,647  | 40,050   | 718,319   | 802,302           | 159,764    | 642,538         |
| 9            | 3,174,872                              | 156,274   | -       | 984,602    | 98,000   | 991,597   | 944,399           | 278,464    | 665,935         |
| 10           | 2,531,108                              | 354,411   | -       | 760,637    | 88,803   | 571,189   | 756,068           | 167,968    | 588,100         |
| 11           | 2,707,442                              | 367,752   | -       | 769,644    | 179,918  | 566,962   | 823,166           | 193,882    | 629,284         |
| 12           | 3,376,007                              | 526,775   | -       | 847,179    | 203,507  | 855,391   | 943,155           | 155,874    | 787,281         |
| 令和 2年 1月     | 2,692,733                              | 318,817   | -       | 695,066    | 154,968  | 653,458   | 870,424           | 149,495    | 720,929         |
| 2            | 2,941,364                              | 257,197   | _       | 721,627    | 48,436   | 757,843   | 1,156,261         | 133,608    | 1,022,653       |
| 3            | 2,862,654                              | 448,080   | -       | 524,659    | 94,814   | 584,917   | 1,210,184         | 154,904    | 1,055,280       |

注: P・P=プロパン・プロピレン、P・B=プロパン・ブタン、プロピレン・ブチレン等プロパン、プロピレンを主成分とするもの。 B・B=ブタン・ブチレンを主成分とするもの。

(単位:kl、アスファルト以降:t/Unit:kl, from Asphalt onward is ton)

| 透視情報   |           |         |        | (+12.111)    | 1 / 1/2 / / / / / / / / | r4. t/ OIIIt.KI, | nom / tspnare | onward is ton) |           |
|--|-----------|---------|--------|--------------|-------------------------|------------------|---------------|----------------|-----------|
| Oil         Aspinal         Gresse         Farallin was         LPG         LNG           867,026         64,876         897         36,351         201,839         169,584         32,255         — C.Y. 2015           1,053,599         95,911         1,018         35,805         246,909         192,819         54,090         — C.Y. 2016           800,803         79,259         1,098         44,515         200,018         146,301         53,717         — C.Y. 2017           981,798         86,688         841         38,725         259,632         210,580         49,052         — C.Y. 2018           839,240         59,956         923         36,055         186,335         163,822         22,513         — C.Y. 2019           934,584         86,692         813         37,780         256,885         214,405         42,480         — F.Y. 2018           843,884         53,950         863         34,932         171,786         149,275         22,511         — F.Y. 2019           178,413         12,006         222         7,707         40,208         38,705         1,503         — Q1         2019           219,157         8,950         198         10,579         38,660  | 潤滑油       | アスファルト  | グリース   | パラフィン        | 液化石油ガ                   |                  | B•B           | 液化天然ガス         | Quarter   |
| 1,053,599   95,911   1,018   35,805   246,909   192,819   54,090   - C.Y. 2016   |           | Asphalt | Grease | Paraffin Wax | LPG                     |                  |               | LNG            |           |
| 800,803         79,259         1,098         44,515         200,018         146,301         53,717         — C.Y. 2017           981,798         86,688         841         38,725         259,632         210,580         49,052         — C.Y. 2018           839,240         59,956         923         36,055         186,335         163,822         22,513         — C.Y. 2019           934,584         86,692         813         37,780         256,885         214,405         42,480         — F.Y. 2018           843,884         53,950         863         34,932         171,786         149,275         22,511         — F.Y. 2019           178,413         12,006         222         7,707         40,208         38,705         1,503         — Q1 2019           219,157         8,950         198         10,579         38,650         29,575         9,075         — Q2           219,732         9,000         260         8,791         36,718         27,785         8,933         — Q3           221,938         30,000         243         8,978         70,759         67,757         3,002         — Q4           49,583         —         42         1,225         14,141         14,141<  | 867,026   | 64,876  | 897    | 36,351       | 201,839                 | 169,584          | 32,255        | -              | C.Y. 2015 |
| 981,798  | 1,053,599 | 95,911  | 1,018  | 35,805       | 246,909                 | 192,819          | 54,090        | -              | C.Y. 2016 |
| 839,240       59,956       923       36,055       186,335       163,822       22,513       — C.Y. 2019         934,584       86,692       813       37,780       256,885       214,405       42,480       — F.Y. 2018         843,884       53,950       863       34,932       171,786       149,275       22,511       — F.Y. 2019         178,413       12,006       222       7,707       40,208       38,705       1,503       — Q1 2019         219,157       8,950       198       10,579       38,650       29,575       9,075       — Q2         219,732       9,000       260       8,791       36,718       27,785       8,933       — Q3         221,938       30,000       243       8,978       70,759       67,757       3,002       — Q4         183,057       6,000       162       6,584       25,659       24,158       1,501       — Jan. 2019         49,583       — 42       1,225       14,141       14,141       — Jan. 2019         66,036       — 66       4,130       10,829       10,829       — Feb.         62,794       12,006       114       2,352       15,238       13,735       1,503       — Mar. <td>800,803</td> <td>79,259</td> <td>1,098</td> <td>44,515</td> <td>200,018</td> <td>146,301</td> <td>53,717</td> <td>-</td> <td>C.Y. 2017</td> | 800,803   | 79,259  | 1,098  | 44,515       | 200,018                 | 146,301          | 53,717        | -              | C.Y. 2017 |
| 934,584 86,692 813 37,780 256,885 214,405 42,480 - F.Y. 2018 843,884 53,950 863 34,932 171,786 149,275 22,511 - F.Y. 2019  178,413 12,006 222 7,707 40,208 38,705 1,503 - Q1 2019 219,157 8,950 198 10,579 38,650 29,575 9,075 - Q2 219,732 9,000 260 8,791 36,718 27,785 8,933 - Q3 221,938 30,000 243 8,978 70,759 67,757 3,002 - Q4 183,057 6,000 162 6,584 25,659 24,158 1,501 - Q1 2020  49,583 - 42 1,225 14,141 14,141 - Jan. 2019 66,036 - 66 4,130 10,829 10,829 - Feb. 62,794 12,006 114 2,352 15,238 13,735 1,503 - Mar. 85,120 - 63 2,660 14,682 12,430 2,252 - Apr. 74,452 2,950 63 5,707 13,028 9,277 3,751 - May 59,585 6,000 72 2,212 10,940 7,868 3,072 - Jun. 67,775 5,999 96 1,777 8,904 5,903 3,001 - Jul. 66,585 - 61 1,934 10,787 7,856 2,931 - Aug. 85,372 3,001 103 5,080 17,027 14,026 3,001 - Sep. 68,182 9,000 73 1,871 26,069 26,069 - Oct. 82,728 6,000 104 1,827 33,810 30,808 3,002 - Nov. 71,028 15,000 66 5,280 10,880 10,880 - Dec.  | 981,798   | 86,688  | 841    | 38,725       | 259,632                 | 210,580          | 49,052        | -              | C.Y. 2018 |
| 843,884       53,950       863       34,932       171,786       149,275       22,511       — F.Y. 2019         178,413       12,006       222       7,707       40,208       38,705       1,503       — Q1 2019         219,157       8,950       198       10,579       38,650       29,575       9,075       — Q2         219,732       9,000       260       8,791       36,718       27,785       8,933       — Q3         221,938       30,000       243       8,978       70,759       67,757       3,002       — Q4         183,057       6,000       162       6,584       25,659       24,158       1,501       — Q1 2020         49,583       —       42       1,225       14,141       14,141       — Jan. 2019       — Feb.         66,036       —       66       4,130       10,829       10,829       — — Feb.         62,794       12,006       114       2,352       15,238       13,735       1,503       — Mar.         85,120       —       63       5,707       13,028       9,277       3,751       — May         59,585       6,000       72       2,212       10,940       7,868       3,072  | 839,240   | 59,956  | 923    | 36,055       | 186,335                 | 163,822          | 22,513        | -              | C.Y. 2019 |
| 178,413       12,006       222       7,707       40,208       38,705       1,503       — Q1 2019         219,157       8,950       198       10,579       38,650       29,575       9,075       — Q2         219,732       9,000       260       8,791       36,718       27,785       8,933       — Q3         221,938       30,000       243       8,978       70,759       67,757       3,002       — Q4         183,057       6,000       162       6,584       25,659       24,158       1,501       — Q1 2020         49,583       —       42       1,225       14,141       14,141       — Jan. 2019       Feb.         66,036       —       66       4,130       10,829       10,829       — Feb.       Mar.         85,120       —       63       2,660       14,682       12,430       2,252       — Apr.         74,452       2,950       63       5,707       13,028       9,277       3,751       — May         59,585       6,000       72       2,212       10,940       7,868       3,072       — Jun.         66,585       —       61       1,934       10,787       7,856       2,931  | 934,584   | 86,692  | 813    | 37,780       | 256,885                 | 214,405          | 42,480        | -              | F.Y. 2018 |
| 219,157       8,950       198       10,579       38,650       29,575       9,075       - Q2         219,732       9,000       260       8,791       36,718       27,785       8,933       - Q3         221,938       30,000       243       8,978       70,759       67,757       3,002       - Q4         183,057       6,000       162       6,584       25,659       24,158       1,501       - Q1 2020         49,583       -       42       1,225       14,141       14,141       - Jan. 2019         66,036       -       66       4,130       10,829       10,829       - Feb.         62,794       12,006       114       2,352       15,238       13,735       1,503       - Mar.         85,120       -       63       2,660       14,682       12,430       2,252       - Apr.         74,452       2,950       63       5,707       13,028       9,277       3,751       - May         59,585       6,000       72       2,212       10,940       7,868       3,072       - Jun.         67,775       5,999       96       1,777       8,904       5,903       3,001       - Jul.  | 843,884   | 53,950  | 863    | 34,932       | 171,786                 | 149,275          | 22,511        | -              | F.Y. 2019 |
| 219,732       9,000       260       8,791       36,718       27,785       8,933       -       Q3         221,938       30,000       243       8,978       70,759       67,757       3,002       -       Q4         183,057       6,000       162       6,584       25,659       24,158       1,501       -       Q1 2020         49,583       -       42       1,225       14,141       14,141       -       -       Jan. 2019         66,036       -       66       4,130       10,829       10,829       -       -       Feb.         62,794       12,006       114       2,352       15,238       13,735       1,503       -       Mar.         85,120       -       63       2,660       14,682       12,430       2,252       -       Apr.         74,452       2,950       63       5,707       13,028       9,277       3,751       -       May         59,585       6,000       72       2,212       10,940       7,868       3,072       -       Jul.         66,585       -       61       1,934       10,787       7,856       2,931       -       Aug.   | 178,413   | 12,006  | 222    | 7,707        | 40,208                  | 38,705           | 1,503         | -              | Q1 2019   |
| 221,938       30,000       243       8,978       70,759       67,757       3,002       - Q4         183,057       6,000       162       6,584       25,659       24,158       1,501       - Q1 2020         49,583       -       42       1,225       14,141       14,141       - Jan. 2019         66,036       -       66       4,130       10,829       10,829       - Feb.         62,794       12,006       114       2,352       15,238       13,735       1,503       - Mar.         85,120       -       63       2,660       14,682       12,430       2,252       - Apr.         74,452       2,950       63       5,707       13,028       9,277       3,751       - May         59,585       6,000       72       2,212       10,940       7,868       3,072       - Jun.         66,795       -       61       1,934       10,787       7,856       2,931       - Aug.         85,372       3,001       103       5,080       17,027       14,026       3,001       - Sep.         68,182       9,000       73       1,871       26,069       26,069       - Oct.         82,728  | 219,157   | 8,950   | 198    | 10,579       | 38,650                  | 29,575           | 9,075         | -              | Q2        |
| 183,057       6,000       162       6,584       25,659       24,158       1,501       — Q1 2020         49,583       —       42       1,225       14,141       14,141       —       Jan. 2019         66,036       —       66       4,130       10,829       10,829       —       — Feb.         62,794       12,006       114       2,352       15,238       13,735       1,503       — Mar.         85,120       —       63       2,660       14,682       12,430       2,252       — Apr.         74,452       2,950       63       5,707       13,028       9,277       3,751       — May         59,585       6,000       72       2,212       10,940       7,868       3,072       — Jun.         67,775       5,999       96       1,777       8,904       5,903       3,001       — Jul.         66,585       —       61       1,934       10,787       7,856       2,931       — Aug.         85,372       3,001       103       5,080       17,027       14,026       3,001       — Sep.         68,182       9,000       73       1,871       26,069       26,069       —       — Oct.  | 219,732   | 9,000   | 260    | 8,791        | 36,718                  | 27,785           | 8,933         | -              | Q3        |
| 49,583 - 42 1,225 14,141 14,141 Jan. 2019 66,036 - 66 4,130 10,829 10,829 Feb. 62,794 12,006 114 2,352 15,238 13,735 1,503 - Mar. 85,120 - 63 2,660 14,682 12,430 2,252 - Apr. 74,452 2,950 63 5,707 13,028 9,277 3,751 - May 59,585 6,000 72 2,212 10,940 7,868 3,072 - Jun. 67,775 5,999 96 1,777 8,904 5,903 3,001 - Jul. 66,585 - 61 1,934 10,787 7,856 2,931 - Aug. 85,372 3,001 103 5,080 17,027 14,026 3,001 - Sep. 68,182 9,000 73 1,871 26,069 26,069 Oct. 82,728 6,000 104 1,827 33,810 30,808 3,002 - Nov. 71,028 15,000 66 5,280 10,880 10,880 - Dec.  56,400 6,000 54 1,848 11,643 11,643 - Jan. 2020 70,333 - 55 2,565 6,302 6,302 - Feb.  | 221,938   | 30,000  | 243    | 8,978        | 70,759                  | 67,757           | 3,002         | -              | Q4        |
| 66,036       -       66       4,130       10,829       10,829       -       -       Feb.         62,794       12,006       114       2,352       15,238       13,735       1,503       -       Mar.         85,120       -       63       2,660       14,682       12,430       2,252       -       Apr.         74,452       2,950       63       5,707       13,028       9,277       3,751       -       May         59,585       6,000       72       2,212       10,940       7,868       3,072       -       Jun.         67,775       5,999       96       1,777       8,904       5,903       3,001       -       Jul.         66,585       -       61       1,934       10,787       7,856       2,931       -       Aug.         85,372       3,001       103       5,080       17,027       14,026       3,001       -       Sep.         68,182       9,000       73       1,871       26,069       26,069       -       -       Oct.         82,728       6,000       104       1,827       33,810       30,808       3,002       -       Nov.         71,028<  | 183,057   | 6,000   | 162    | 6,584        | 25,659                  | 24,158           | 1,501         | -              | Q1 2020   |
| 62,794       12,006       114       2,352       15,238       13,735       1,503       - Mar.         85,120       -       63       2,660       14,682       12,430       2,252       - Apr.         74,452       2,950       63       5,707       13,028       9,277       3,751       - May         59,585       6,000       72       2,212       10,940       7,868       3,072       - Jun.         67,775       5,999       96       1,777       8,904       5,903       3,001       - Jul.         66,585       -       61       1,934       10,787       7,856       2,931       - Aug.         85,372       3,001       103       5,080       17,027       14,026       3,001       - Sep.         68,182       9,000       73       1,871       26,069       26,069       - Oct.       Nov.         82,728       6,000       104       1,827       33,810       30,808       3,002       - Nov.         71,028       15,000       66       5,280       10,880       10,880       - Dec.       - Jan. 2020         56,400       6,000       54       1,848       11,643       11,643       Jan. 2020  | 49,583    | -       | 42     | 1,225        | 14,141                  | 14,141           | -             | -              | Jan. 2019 |
| 85,120       -       63       2,660       14,682       12,430       2,252       -       Apr.         74,452       2,950       63       5,707       13,028       9,277       3,751       -       May         59,585       6,000       72       2,212       10,940       7,868       3,072       -       Jun.         67,775       5,999       96       1,777       8,904       5,903       3,001       -       Jul.         66,585       -       61       1,934       10,787       7,856       2,931       -       Aug.         85,372       3,001       103       5,080       17,027       14,026       3,001       -       Sep.         68,182       9,000       73       1,871       26,069       26,069       -       -       Oct.         82,728       6,000       104       1,827       33,810       30,808       3,002       -       Nov.         71,028       15,000       66       5,280       10,880       10,880       -       -       Dec.         56,400       6,000       54       1,848       11,643       11,643       -       -       -       Feb.   | 66,036    | -       | 66     | 4,130        | 10,829                  | 10,829           | -             | -              | Feb.      |
| 74,452       2,950       63       5,707       13,028       9,277       3,751       — May         59,585       6,000       72       2,212       10,940       7,868       3,072       — Jun.         67,775       5,999       96       1,777       8,904       5,903       3,001       — Jul.         66,585       —       61       1,934       10,787       7,856       2,931       — Aug.         85,372       3,001       103       5,080       17,027       14,026       3,001       — Sep.         68,182       9,000       73       1,871       26,069       26,069       — Oct.         82,728       6,000       104       1,827       33,810       30,808       3,002       — Nov.         71,028       15,000       66       5,280       10,880       10,880       — — Dec.         56,400       6,000       54       1,848       11,643       11,643       — — Feb.         70,333       —       55       2,565       6,302       6,302       — — — Feb.   | 62,794    | 12,006  | 114    | 2,352        | 15,238                  | 13,735           | 1,503         | -              | Mar.      |
| 59,585       6,000       72       2,212       10,940       7,868       3,072       — Jun.         67,775       5,999       96       1,777       8,904       5,903       3,001       — Jul.         66,585       —       61       1,934       10,787       7,856       2,931       — Aug.         85,372       3,001       103       5,080       17,027       14,026       3,001       — Sep.         68,182       9,000       73       1,871       26,069       26,069       —       — Oct.         82,728       6,000       104       1,827       33,810       30,808       3,002       — Nov.         71,028       15,000       66       5,280       10,880       10,880       —       — Dec.         56,400       6,000       54       1,848       11,643       11,643       —       — Jan. 2020         70,333       —       55       2,565       6,302       6,302       —       — Feb.   | 85,120    | -       | 63     | 2,660        | 14,682                  | 12,430           | 2,252         | -              | Apr.      |
| 67,775       5,999       96       1,777       8,904       5,903       3,001       - Jul.         66,585       -       61       1,934       10,787       7,856       2,931       - Aug.         85,372       3,001       103       5,080       17,027       14,026       3,001       - Sep.         68,182       9,000       73       1,871       26,069       26,069       - Oct.         82,728       6,000       104       1,827       33,810       30,808       3,002       - Nov.         71,028       15,000       66       5,280       10,880       10,880       - Dec.       Dec.         56,400       6,000       54       1,848       11,643       11,643       - Jan. 2020       Feb.         70,333       -       55       2,565       6,302       6,302       Feb.       Feb.  | 74,452    | 2,950   | 63     | 5,707        | 13,028                  | 9,277            | 3,751         | -              | May       |
| 66,585       -       61       1,934       10,787       7,856       2,931       -       Aug.         85,372       3,001       103       5,080       17,027       14,026       3,001       -       Sep.         68,182       9,000       73       1,871       26,069       26,069       -       -       Oct.         82,728       6,000       104       1,827       33,810       30,808       3,002       -       Nov.         71,028       15,000       66       5,280       10,880       10,880       -       -       Dec.         56,400       6,000       54       1,848       11,643       11,643       -       -       Jan. 2020         70,333       -       55       2,565       6,302       6,302       -       -       -       Feb.  | 59,585    | 6,000   | 72     | 2,212        | 10,940                  | 7,868            | 3,072         | -              | Jun.      |
| 85,372       3,001       103       5,080       17,027       14,026       3,001       -       Sep.         68,182       9,000       73       1,871       26,069       26,069       -       -       Oct.         82,728       6,000       104       1,827       33,810       30,808       3,002       -       Nov.         71,028       15,000       66       5,280       10,880       10,880       -       -       Dec.         56,400       6,000       54       1,848       11,643       11,643       -       -       Jan. 2020         70,333       -       55       2,565       6,302       6,302       -       -       Feb.  | 67,775    | 5,999   | 96     | 1,777        | 8,904                   | 5,903            | 3,001         | -              | Jul.      |
| 68,182       9,000       73       1,871       26,069       26,069       -       -       Oct.         82,728       6,000       104       1,827       33,810       30,808       3,002       -       Nov.         71,028       15,000       66       5,280       10,880       10,880       -       -       Dec.         56,400       6,000       54       1,848       11,643       11,643       -       -       Jan. 2020         70,333       -       55       2,565       6,302       6,302       -       -       Feb.  | 66,585    | -       | 61     | 1,934        | 10,787                  | 7,856            | 2,931         | -              | Aug.      |
| 82,728 6,000 104 1,827 33,810 30,808 3,002 - Nov. 71,028 15,000 66 5,280 10,880 10,880 - Dec.  56,400 6,000 54 1,848 11,643 11,643 - Jan. 2020 70,333 - 55 2,565 6,302 6,302 - Feb.  | 85,372    | 3,001   | 103    | 5,080        | 17,027                  | 14,026           | 3,001         | -              | Sep.      |
| 71,028 15,000 66 5,280 10,880 10,880 Dec.  56,400 6,000 54 1,848 11,643 11,643 Jan. 2020  70,333 - 55 2,565 6,302 6,302 Feb.   | 68,182    | 9,000   | 73     | 1,871        | 26,069                  | 26,069           | _             | -              | Oct.      |
| 56,400 6,000 54 1,848 11,643 11,643 Jan. 2020<br>70,333 - 55 2,565 6,302 6,302 Feb.  | 82,728    | 6,000   | 104    | 1,827        | 33,810                  | 30,808           | 3,002         | -              | Nov.      |
| 70,333 - 55 2,565 6,302 6,302 Feb.   | 71,028    | 15,000  | 66     | 5,280        | 10,880                  | 10,880           | -             | -              | Dec.      |
|  | 56,400    | 6,000   | 54     | 1,848        | 11,643                  | 11,643           | -             | -              | Jan. 2020 |
| 56,324 - 53 2,171 7,714 6,213 1,501 - Mar.   | 70,333    | _       | 55     | 2,565        | 6,302                   | 6,302            | _             | -              | Feb.      |
|  | 56,324    | _       | 53     | 2,171        | 7,714                   | 6,213            | 1,501         | _              | Mar.      |

Note : P•P is Propane•Propylene; P•B is Propane•Butane ; B•B is Butane•Butylene.

| 一           |            | TOTTCHINY EX | porc by 7 ti | ou una oot  | arrer y |             |           |          |           |             |
|-------------|------------|--------------|--------------|-------------|---------|-------------|-----------|----------|-----------|-------------|
|             | 燃料油<br>合計  |              |              |             |         |             |           |          |           |             |
|             | 日間         |              |              |             |         |             |           |          |           |             |
|             |            | アジア          |              |             |         |             |           |          |           |             |
| 6 th 0      | Total of   |              |              |             |         |             |           |          |           |             |
| 年・期・月       | Main       |              |              | 中華人民        |         |             |           |          |           |             |
|             | Petroleum  |              | 大韓民国         | 共和国         | 台湾      | 香港          | ベトナム      | タイ       | シンガ       | マレーシア       |
|             | Products   | Asia         | Republic of  |             | Taiwan  | Hong Kong   | Viet Nam  | Thailand | ポール       | Malaysia    |
|             |            |              | Korea        | Republic of | raman   | riong riong | vice rumi | THUHUHU  | Singapore | iviaidy bid |
|             |            |              |              | China       |         |             |           |          |           |             |
| 平成27年       |            | 12,770,903   | 1,712,200    | 1,134,185   | 287,115 | 3,756,732   | -         | 19,655   | 5,246,141 | 117,546     |
| 28          |            | 12,225,172   | 2,803,362    | 2,583,806   | 113,694 | 2,148,797   | 7,230     | 154,702  | 3,081,528 | 523,152     |
| 29          |            | 11,619,216   | 2,646,570    | 1,736,895   | 129,415 | 1,956,810   | _         | 25,000   | 3,926,820 | 588,370     |
| 30          |            | 10,088,548   | 3,022,612    | 2,168,098   | 499,901 | 746,065     | _         | 134,370  | 2,020,285 | 979,217     |
| 令和 1        | 34,069,069 | 9,857,924    | 3,241,700    | 2,112,386   | 765,488 | 583,241     | _         | 178,507  | 1,595,227 | 892,719     |
| 平成30年度      | 31 951 127 | 10,035,173   | 3,217,451    | 2,416,954   | 772,985 | 512,207     | _         | 136,400  | 1,488,093 | 950,908     |
| 令和 1        |            | 10,750,739   | 3,505,121    | 1,835,658   | 561,212 | 534,496     | _         | 169,308  | 2,391,135 | 1,312,878   |
|             | 00,000,101 | 10,100,100   | 0,000,121    | 1,000,000   | 001,212 | 001,130     |           | 103,000  |           | 1,012,010   |
| 平成31年 1~ 3月 | 8,979,686  | 2,699,954    | 993,116      | 571,544     | 292,295 | 98,785      | _         | 98,400   | 227,269   | 260,522     |
| 4~ 6        | 7,509,341  | 1,535,217    | 456,004      | 321,352     | 74,924  | 268,478     | _         | _        | 234,286   | 70,155      |
| 令和 1年 7~ 9  | 8,965,485  | 2,302,324    | 719,848      | 741,911     | 86,752  | 215,978     | _         | _        | 291,179   | 188,395     |
| 10~12       | 8,614,557  | 3,320,429    | 1,072,732    | 477,579     | 311,517 | _           | _         | 80,107   | 842,493   | 373,647     |
| 令和 2年 1~ 3月 | 8,496,751  | 3,592,769    | 1,256,537    | 294,816     | 88,019  | 50,040      | _         | 89,201   | 1,023,177 | 680,681     |
| 平成31年 1月    | 3,096,229  | 1,002,077    | 528,362      | 194,432     | 17,531  | 37,592      |           | _        | 68,264    | 110,011     |
| 2           | 2,915,290  | 843,717      | 246,169      | 187,684     | 89,701  | 36,021      | _         | 98,400   | 14,596    | 132,358     |
| 3           | 2,968,167  | 854,160      | 218,585      | 189,428     | 185,063 | 25,172      | _         | 50,400   | 144,409   | 18,153      |
| 4           | 2,347,583  | 556,393      | 178,533      | 68,204      | 74,924  | 49,996      | _         | _        | 137,725   | 10,100      |
| 令和 1年 5     | 2,709,051  | 488,920      | 152,934      | 127,320     | - 1,521 | 118,799     | _         | _        | 13,596    | 29,264      |
| 6           | 2,452,707  | 489,904      | 124,537      | 125,828     | _       | 99,683      | _         | _        | 82,965    | 40,891      |
| 7           | 3,016,154  | 588,479      | 188,277      | 232,954     | 50,015  | 68,292      | _         | _        | 48,941    | -           |
| 8           | 2,774,459  | 825,413      | 299,836      | 274,756     | 36,737  | 97,653      | _         | _        | 47,007    | 69,424      |
| 9           | 3,174,872  | 888,432      | 231,735      | 234,201     | -       | 50,033      | _         | _        | 195,231   | 118,971     |
| 10          | 2,531,108  | 920,885      | 247,863      | 206,168     | 114,747 | _           | _         | 80,107   | 200,603   | 52,972      |
| 11          | 2,707,442  | 1,022,593    | 448,221      | 171,822     | 57,660  | _           | _         | ,        | 118,354   | 166,315     |
| 12          | 3,376,007  | 1,376,951    | 376,648      | 99,589      | 139,110 | _           | _         | _        | 523,536   | 154,360     |
| 令和 2年 1月    | 2,692,733  | 1,150,564    | 517,677      | 97,679      | 68,940  | 50,040      | _         | _        | 175,097   | 199,423     |
| 2           | 2,941,364  | 1,209,625    | 301,619      | 132,677     | 19,079  | ´ -         | _         | 27,201   | 448,922   | 217,977     |
| 3           | 2,862,654  | 1,232,580    | 437,241      | 64,460      | _       | _           | _         | 62,000   | 399,158   | 263,281     |

|                      | 燃料油(つ              | づき)                |                |                                       |                        |                  |                   |                      |                    |                          |
|----------------------|--------------------|--------------------|----------------|---------------------------------------|------------------------|------------------|-------------------|----------------------|--------------------|--------------------------|
|                      | 北アメリカ(~            | つづき)               |                |                                       | 南アメリカ                  |                  |                   |                      | アフリカ               |                          |
| 年·期·月                | メキシコ<br>Mexico     | グアテマラ<br>Guatemala | パナマ<br>Panama  | プエルトリコ<br>(米)<br>Puerto<br>Rico (USA) | South<br>America       | エクアドル<br>Ecuador | ペルー<br>Peru       | チリ<br>Chile          | Africa             | モザン<br>ビーク<br>Mozambique |
| 平成27年<br>28          | -<br>148,782       | 25,020             |                | 48,873                                | 1,054,112<br>934,553   | -                | 97,300<br>100,025 | 956,812<br>834,528   | -                  | -                        |
| 29                   | 382,979            |                    | _              | _                                     | 667,181                | _                | 49,251            | 617,930              | _                  | _                        |
| 30                   | 391,038            |                    | _              | _                                     | 821,241                | 40,650           | , –               | 780,591              | 55,108             | 44,001                   |
| 令和 1                 | 149,254            | =                  | 74,779         | -                                     | 1,698,857              | 214,108          | 21,650            | 1,463,099            | 94,050             | 94,050                   |
| 平成30年度<br>令和 1       | 340,987<br>149,254 |                    | -<br>74,779    | _<br>_                                | 1,133,687<br>1,232,820 | -<br>214,108     | 21,650            | 1,133,687<br>997,062 | 102,458<br>210,565 | 91,351<br>160,700        |
|                      | 143,234            |                    | 14,113         |                                       | 1,232,620              | 214,100          | 21,030            | 991,002              | 210,000            | ,                        |
| 平成31年 1~ 3月          | -                  | _                  | _              | _                                     | 549,223                | _                | _                 | 549,223              | 47,350             | 47,350                   |
| 4~ 6                 | 50,000             | _                  | 12,641         | _                                     | 555,738                | 131,794          | 21,650            | 402,294              | 46,700             | 46,700                   |
| 令和 1年 7~ 9           | -                  | _                  | 62,138         |                                       | 429,346                | 82,314           | _                 | 347,032              | _                  | _                        |
| 10~12<br>令和 2年 1~ 3月 | 99,254             | _                  | _              | _                                     | 164,550<br>83,186      | _                | <br>_             | 164,550<br>83,186    | 163,865            | 114,000                  |
|                      | _                  | _                  | _              | _                                     | 83,180                 | _                | _                 | 83,180               | 103,800            | 114,000                  |
| 平成31年 1月             | -                  | -                  | _              | -                                     | 200,080                | _                | -                 | 200,080              | -                  | -                        |
| 2                    | -                  |                    | -              | _                                     | 202,043                | _                | _                 | 202,043              | -                  | -                        |
| 3                    | -                  | _                  | _              | _                                     | 147,100                | _                | _                 | 147,100              | 47,350             | 47,350                   |
| 4                    | _                  | _                  | _              | _                                     | 99,977                 | -                | _                 | 99,977               | _                  | _                        |
| 令和 1年 5              | 50,000             |                    | 10.641         | _                                     | 301,543                | 49,203           | - 01 650          | 252,340              | 46.700             | 46.700                   |
| 7                    | _                  | _                  | 12,641         | _                                     | 154,218                | 82,591           | 21,650            | 49,977               | 46,700             | 46,700                   |
| 8                    | _                  | _                  | 7,102<br>8,736 |                                       | 191,050<br>41,316      | 40,998<br>41,316 | _                 | 150,052              | _                  | _                        |
| 9                    |                    | _                  | 46,300         |                                       | 196,980                | 41,310           | _                 | 196,980              | _                  | _                        |
| 10                   | 50,002             |                    | 40,300         | _                                     | 190,960                | _                | _                 | 190,960              | _                  | _                        |
| 11                   | 10,325             |                    | _              | _                                     | 50,048                 | _                | _                 | 50,048               | _                  | _                        |
| 12                   | 38,927             |                    | _              | _                                     | 114,502                | _                | _                 | 114,502              | _                  | _                        |
| 令和 2年 1月             | /                  | -                  |                | _                                     | 33,285                 | -                | _                 | 33,285               | -                  | -                        |
| 2                    | -                  | _                  | _              | _                                     |                        | _                | _                 |                      | 114,000            | 114,000                  |
| 3                    | -                  | _                  | _              | _                                     | 49,901                 | _                | _                 | 49,901               | 49,865             | _                        |

|   |                                 |                            |                            |                            |   | ヨーロッパ                       |                             | 北アメリカ   |                                 |   |   |
|---|---------------------------------|----------------------------|----------------------------|----------------------------|---|-----------------------------|-----------------------------|---|---------------------------------|---|---|
| フィリピン<br>Philippines                                | インド<br>ネシア<br>Indonesia         | インド<br>India               | バングラ<br>デシュ<br>Bangladesh  | オマーン<br>Oman               | アラブ首長国<br>連邦<br>United Arab<br>Emirates | Europe                      | オランダ<br>Netherlands         | North<br>America  | カナダ<br>Canada                   | アメリカ<br>合衆国<br>United<br>States of<br>America | Year,<br>Quarter<br>& Month                                   |
| 402,837<br>751,684<br>609,336<br>471,500<br>311,943 | 20,017<br>-<br>46,500<br>97,349 | -<br>-<br>-<br>47,600      | -<br>-<br>-<br>-           | 44,451<br>-<br>-<br>-<br>- | 50,041<br>37,200<br>-<br>-<br>31,764    | 36,070<br>-<br>-<br>-       | 36,070<br>-<br>-<br>-       | 883,367<br>1,044,010<br>1,731,578<br>1,836,203<br>2,653,234 | -<br>-<br>126,718<br>63,300     | 870,208<br>1,348,599<br>1,318,447             | C.Y. 2015<br>C.Y. 2016<br>C.Y. 2017<br>C.Y. 2018<br>C.Y. 2019 |
| 414,311<br>245,515                                  | 46,500<br>121,539               | 47,600<br>-                | -<br>73,877                | -<br>-                     | 31,764                                  | -<br>119,888                | -<br>119,888                | 2,002,374<br>2,501,930                                      | 146,518<br>43,500               |   | F.Y. 2018<br>F.Y. 2019  |
| 78,659<br>110,018<br>-<br>123,266<br>12,231         | -<br>58,261<br>39,088<br>24,190 | 47,600<br>-<br>-<br>-<br>- | -<br>-<br>-<br>-<br>73,877 | -<br>-<br>-<br>-           | 31,764                                  | -<br>-<br>-<br>-<br>119,888 | -<br>-<br>-<br>-<br>119,888 | 499,413<br>763,735<br>899,706<br>490,380<br>348,109         | 19,800<br>43,500<br>-<br>-<br>- | 657,594<br>837,568<br>391,126                 | Q3  |
| 45,885<br>32,774<br>-<br>47,011                     | -<br>-<br>-<br>-                | -<br>47,600<br>-           | -<br>-<br>-<br>-           | -<br>-<br>-<br>-           | 6,014<br>25,750                         | -<br>-<br>-<br>-            | -<br>-<br>-                 | 28,827<br>123,321<br>347,265<br>224,886                     | -<br>-<br>19,800<br>-           | 28,827<br>123,321<br>327,465<br>224,886       | Mar.  |
| 47,007<br>16,000<br>-<br>-                          | -<br>-<br>-                     | -<br>-<br>-                | -<br>-<br>-                | -<br>-<br>-                | -<br>-<br>-                             | -<br>-<br>-                 | -<br>-<br>-                 | 346,880<br>191,969<br>335,833<br>302,355                    | 43,500<br>-<br>-<br>-           | 253,380<br>179,328<br>328,731<br>293,619      | May<br>Jun.<br>Jul.   |
| -<br>11,600<br>60,221<br>51,445                     | 58,261<br>6,825<br>-<br>32,263  | -<br>-<br>-                | -<br>-<br>-<br>-           | -<br>-<br>-                | -<br>-<br>-                             | -<br>-<br>-                 | -<br>-<br>-                 | 261,518<br>195,756<br>83,119<br>211,505                     | -<br>-<br>-                     | 215,218<br>145,754<br>72,794<br>172,578       | Sep.<br>Oct.<br>Nov.<br>Dec.                                  |
| 12,231<br>_<br>_                                    | -<br>17,750<br>6,440            | -<br>-<br>-                | 29,477<br>44,400           | -<br>-<br>-                | -<br>-<br>-                             | -<br>46,684<br>73,204       | -<br>46,684<br>73,204       | 25,059<br>170,678<br>152,372                                | -<br>-<br>-                     | 25,059<br>170,678<br>152,372                  |   |

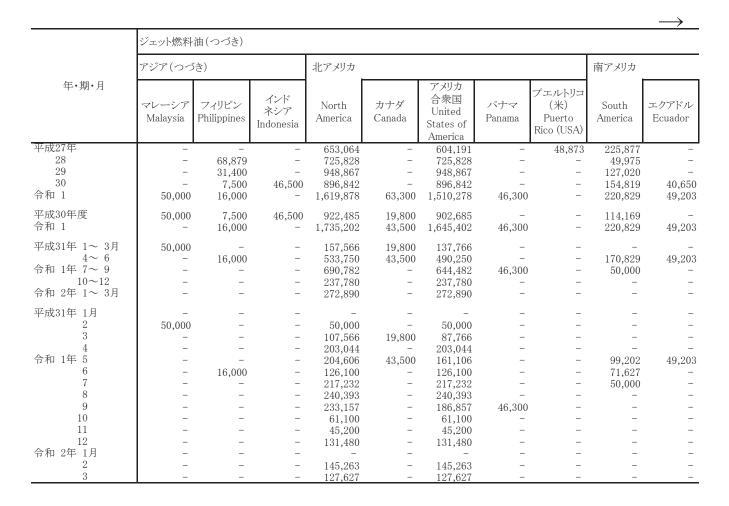
| Year,            |                   |                         |  |                            |              |                 |                                |                          | 大洋州       |  |                                 |
|------------------|-------------------|-------------------------|--|----------------------------|--------------|-----------------|--------------------------------|--------------------------|-----------|--|---------------------------------|
| Quarte<br>& Mont | マーシャル<br>Marshall | グアム(米)<br>Guam<br>(USA) | ニューカレ<br>ドニア (仏)<br>New<br>Caledonia<br>(France) | ソロモン<br>Solomon<br>Islands | フィジー<br>Fiji | バヌアツ<br>Vanuatu | ニュージー<br>ランド<br>New<br>Zealand | オースト<br>ラリア<br>Australia | Oceania   | 英領インド洋<br>地域<br>British Indian<br>Ocean<br>Territories | 南アフリカ<br>共和国<br>South<br>Africa |
| C.Y. 201         |                   | 289,318                 | _  | -                          | _            | _               | 193,535                        | 4,540,478                | 5,030,526 | -  | -                               |
| C.Y. 201         |                   | 331,489                 | _  | _                          | _            | _               | 134,200                        | 5,434,742                | 5,900,431 | _  | _                               |
| C.Y. 201         |                   | 307,236                 | _  | _                          | _            | _               | 100,614                        | 5,467,421                | 5,880,996 | -  | _                               |
| C.Y. 201         |                   | 326,056                 | - 00.004   | - 0.050                    | - 00 100     | 10.540          | 465,062                        | 4,495,790                | 5,319,644 | 11,107   | _                               |
| C.Y. 201         | 40,675            | 324,573                 | 22,294   | 9,956                      | 28,130       | 12,543          | 335,186                        | 6,264,108                | 7,037,465 | _  | _                               |
| F.Y. 201         |                   | 250,722                 | -  | -                          | -            | -               | 564,306                        | 5,217,915                | 6,066,003 | 11,107   | -                               |
| F.Y. 201         | 31,135            | 335,311                 | 22,294   | 9,956                      | 28,130       | 12,543          | 325,142                        | 5,594,376                | 6,358,887 | _  | 49,865                          |
| Q1 2019          | 9,540             | 31,364                  | _  | _                          | _            | _               | 99,244                         | 1,876,014                | 2,016,162 | _  | _                               |
| Q2               | 4,765             | 33,992                  | _  | _                          | _            | _               | 47,915                         | 1,538,261                | 1,624,933 | _  | _                               |
| Q3               | 9,532             | 153,722                 | 9,776  | 4,527                      | 16,468       | 5,081           | 140,201                        | 1,701,610                | 2,040,917 | _  | _                               |
| Q4               | 16,838            | 105,495                 | 12,518   | 5,429                      | 11,662       | 7,462           | 47,826                         | 1,148,223                | 1,355,453 | _  | _                               |
| Q1 2020          | _                 | 42,102                  | _  | _                          | -            | _               | 89,200                         | 1,206,282                | 1,337,584 | -  | 49,865                          |
| Jan. 2019        | 5,724             | 31,364                  | _  | _                          | _            | _               | 49,350                         | 681,151                  | 767,589   | _  | _                               |
| Feb.             |                   | _                       | _  | _                          | -            | -               | _                              | 740,497                  | 740,497   | _  | _                               |
| Mar.             | 3,816             | _                       | _  | _                          | _            | _               | 49,894                         | 454,366                  | 508,076   | _  | -                               |
| Apr.             | _                 | _                       | _  | _                          | _            | _               | _                              | 452,672                  | 452,672   | _  | -                               |
| May              | 4,765             | _                       | _  | _                          | _            | _               | _                              | 541,098                  | 545,863   | _  | -                               |
| Jun.             | _                 | 33,992                  | _  | _                          | _            | _               | 47,915                         | 544,491                  | 626,398   | _  | _                               |
| Jul.             | 4,767             | 32,072                  | -  | _                          | -            | -               | 42,700                         | 685,916                  | 765,455   | _  | -                               |
| Aug.             | 4,765             | 42,289                  | 9,776  | 4,527                      | 16,468       | 5,081           | 47,700                         | 375,861                  | 506,467   | _  | -                               |
| Sep.             |                   | 79,361                  | _  | _                          | _            | -               | 49,801                         | 639,833                  | 768,995   | _  | _                               |
| Oct.             | 5,717             | _                       | _  | _                          | _            | _               | 47,826                         | 310,095                  | 363,638   | _  | _                               |
| Nov.             | 11,121            | 73,247                  | _  | _                          | _            | _               | _                              | 361,885                  | 446,253   | _  | _                               |
| Dec.             |                   | 32,248                  | 12,518   | 5,429                      | 11,662       | 7,462           | _                              | 476,243                  | 545,562   | _  | -                               |
| Jan. 202         |                   | -                       | -  | _                          | -            | _               | -                              | 398,864                  | 398,864   |  | -                               |
| Feb.             | -                 | 42,102                  | _  | _                          | _            | _               | _                              | 461,362                  | 503,464   | _  | -                               |
| Mar.             | -                 | _                       | _  | _                          | _            | -               | 89,200                         | 346,056                  | 435,256   | _  | 49,865                          |

|                |              |  |                                  |                          |                        |                        |                              |   |                   | $\longrightarrow$ |
|----------------|--------------|--|----------------------------------|--------------------------|------------------------|------------------------|------------------------------|---|-------------------|-------------------|
|                | 燃料油(つ        | づき)  |                                  |                          | ガソリン<br>合計             |                        |                              |   |                   |                   |
|                | 大洋州 (つづき)    | 米軍及び<br>ボンド                                |                                  |                          |                        | アジア                    |                              |   |                   |                   |
| 年·期·月          | パラオ<br>Palau | The<br>U.S.Armed<br>Forces &<br>Bonded Oil | 米軍<br>The<br>U.S.Armed<br>Forces | ボンド<br>Bonded Oil        | Gasoline<br>Total      | Asia                   | 大韓民国<br>Republic of<br>Korea | 中華人民<br>共和国<br>People's<br>Republic of<br>China | 台湾<br>Taiwan      | ベトナム<br>Viet Nam  |
| 平成27年          | 1 /          | 11,869,177                                 |                                  | 11,538,134               | 3,535,878              | 3,106,052              |                              |   | 140,545           | -                 |
| 28<br>29       |              | 12,905,669<br>12,192,112                   |                                  | 12,509,778<br>11,905,472 | 3,253,797<br>3,909,107 | 2,758,950<br>3,519,463 | 853,608<br>1,080,500         | 243,611<br>164,658                              | 107,274<br>57,938 | 7,230             |
| 30             | _            | 12,327,978                                 |                                  | 12,140,785               | 3,282,646              | 2,533,500              | 839,405                      | 148,969   | 56,858            | _                 |
| 令和 1           | -            | 12,727,539                                 |                                  | 12,525,747               | 3,406,830              | 2,107,367              | 842,753                      | 131,902   | 126,804           | -                 |
| 平成30年度<br>令和 1 |              | 12,611,432<br>12,411,305                   | ,                                | 12,361,700<br>12,295,953 | 3,318,393<br>3,117,453 | 2,285,588<br>2,036,085 | 793,288<br>924,842           | 178,075<br>48,749                               | 71,759<br>130,711 | _<br>_            |
| 平成31年 1~ 3月    | _            | 3,167,584                                  | 120,044                          | 3,047,540                | 1,313,471              | 836,805                | 292,225                      | 83,153  | 34,112            | _                 |
| 4∼ 6           | -            | 2,983,018                                  | 27,717                           | , ,                      | 342,309                | 149,437                | 101,837                      | -   | -                 | _                 |
| 令和 1年 7~ 9     | -            | 3,293,192                                  | 22,521                           | 3,270,671                | 502,112                | 156,237                | 85,448                       | _   | 36,737            | _                 |
| 10~12          | -            | 3,283,745                                  | 31,510                           | , ,                      | 1,248,938              | 964,888                | 363,243                      | 48,749  | 55,955            | _                 |
| 令和 2年 1~ 3月    | _            | 2,851,350                                  | 33,604                           | 2,817,746                | 1,024,094              | 765,523                | 374,314                      | -   | 38,019            | -                 |
| 平成31年 1月       | -            | 1,097,656                                  | 55,127                           | 1,042,529                | 461,051                | 297,264                | 128,297                      | 48,222  | 17,531            | -                 |
| 2              | -            | 1,005,712                                  | 12,733                           | 992,979                  | 464,406                | 320,934                | 101,828                      | 34,931  | _                 | _                 |
| 3              | -            | 1,064,216                                  | 52,184                           | 1,012,032                | 388,014                | 218,607                | 62,100                       | _   | 16,581            | _                 |
| 4<br>令和 1年 5   | _            | 1,013,655                                  | 11,427                           | 1,002,228                | 109,510                | 85,565                 | 37,965                       | _   | _                 | _                 |
| 行和 1年 5<br>6   | _            | 1,025,845                                  | 7,832                            |                          | 152,326                | 63,872                 | 63,872                       | _   | _                 | _                 |
| 7              | _            | 943,518<br>1,135,337                       | 8,458<br>7,566                   | 935,060<br>1,127,771     | 80,473<br>155,697      | _                      | _                            | _   | _                 | _                 |
| 8              | _            | 1,135,337                                  | 7,300                            | 1,091,511                | 190,141                | 96,952                 | 60,215                       | _   | 36,737            | _                 |
| 9              | _            | 1,058,947                                  | 7,558                            | 1,051,311                | 156,274                | 59,285                 | 25,233                       | _   | 50,151            | _                 |
| 10             | _            | 1,050,829                                  | 8,846                            | 1,041,983                | 354,411                | 287,972                | 92,775                       | 48,749  | 38,095            | _                 |
| 11             | _            | 1,105,429                                  | 9,772                            | 1,095,657                | 367,752                | 268,775                | 145,630                      | -   | 17,860            | _                 |
| 12             | -            | 1,127,487                                  | 12,892                           | 1,114,595                | 526,775                | 408,141                | 124,838                      | _   | , –               | _                 |
| 令和 2年 1月       | -            | 1,084,961                                  | 11,083                           | 1,073,878                | 318,817                | 275,866                | 217,226                      | _   | 18,940            | _                 |
| 2              | -            | 896,913                                    | 10,001                           | 886,912                  | 257,197                | 171,305                | 37,306                       | _   | 19,079            | _                 |
| 3              | _            | 869,476                                    | 12,520                           | 856,956                  | 448,080                | 318,352                | 119,782                      | _   | -                 |                   |

|              |                |        |                                 |                    |                          |                                |                         |              |  | $\longrightarrow$                |
|--------------|----------------|--------|---------------------------------|--------------------|--------------------------|--------------------------------|-------------------------|--------------|--|----------------------------------|
|              | ガソリン(つ~        | づき)    |                                 |                    |                          |                                |                         |              |  |                                  |
|              | 南アメリカ<br>(つづき) | アフリカ   |                                 | 大洋州                |                          |                                |                         |              | 米軍及び<br>ボンド                                |                                  |
| 年·期·月        | チリ<br>Chile    | Africa | 南アフリカ<br>共和国<br>South<br>Africa | Oceania            | オースト<br>ラリア<br>Australia | ニュージー<br>ランド<br>New<br>Zealand | グアム(米)<br>Guam<br>(USA) | パラオ<br>Palau | The<br>U.S.Armed<br>Forces &<br>Bonded Oil | 米軍<br>The<br>U.S.Armed<br>Forces |
| 平成27年<br>28  | 38,700         | _      | -                               | 263,260<br>407,710 | 146,295<br>289,116       | -                              | 114,536<br>118,594      | 2,429        | 58,140<br>36,603                           | 58,140<br>36,603                 |
| 29           | _              | _      | _                               | 239,134            | 149,681                  | _                              | 89,453                  | _            | 23,274                                     | 23,274                           |
| 30           | 52,545         | _      | _                               | 388,235            | 303,415                  | _                              | 84,820                  | -            | 27,076                                     | 27,076                           |
| 令和 1         | -              | -      | -                               | 661,618            | 513,970                  | 30,600                         | 117,048                 | _            | 27,193                                     | 27,193                           |
| 平成30年度       | 52,545         | _      | _                               | 557,996            | 479,700                  | _                              | 78,296                  | _            | 26,416                                     | 26,416                           |
| 令和 1         |                | 49,865 | 49,865                          | 561,498            | 410,687                  | 30,600                         | 120,211                 | _            | 27,118                                     | 27,118                           |
| 平成31年 1~ 3月  | _              | _      | _                               | 250,909            | 239,765                  | _                              | 11,144                  | _            | 6,795                                      | 6,795                            |
| 4∼ 6         | -              | _      | _                               | 43,669             | 27,240                   | _                              | 16,429                  | _            | 6,413                                      | 6,413                            |
| 令和 1年 7~ 9   | -              | _      | _                               | 202,722            | 124,605                  | 30,600                         | 47,517                  | _            | 6,499                                      | 6,499                            |
| 10~12        | -              | _      | _                               | 164,318            | 122,360                  | _                              | 41,958                  | _            | 7,486                                      | 7,486                            |
| 令和 2年 1~ 3月  | _              | 49,865 | 49,865                          | 150,789            | 136,482                  | _                              | 14,307                  | _            | 6,720                                      | 6,720                            |
| 平成31年 1月     | -              | -      | -                               | 135,149            | 124,005                  | -                              | 11,144                  | -            | 2,065                                      | 2,065                            |
| 2            | -              | _      | _                               | 68,160             | 68,160                   | _                              | _                       | _            | 1,991                                      | 1,991                            |
| 3            | _              | _      | _                               | 47,600             | 47,600                   | _                              | _                       | _            | 2,739                                      | 2,739                            |
| 4<br>令和 1年 5 | -              | _      | _                               | 10.040             | 10.040                   | _                              | _                       | _            | 2,103                                      | 2,103                            |
| 77 AH 14- 5  | _              | _      | _                               | 16,940<br>26,729   | 16,940<br>10,300         | _                              | 16,429                  | _            | 2,337<br>1,973                             | 2,337<br>1,973                   |
| 7            | _              | _      | _                               | 62,710             | 16,670                   | 30,600                         | 15,440                  | _            | 2,146                                      | 2,146                            |
| 8            | _              | _      | _                               | 46,535             | 36,380                   | 50,000                         | 10,155                  | _            | 2,139                                      | 2,139                            |
| 9            | _              | _      | _                               | 93,477             | 71,555                   | _                              | 21,922                  | _            | 2,214                                      | 2,214                            |
| 10           | -              | _      | _                               | 17,470             | 17,470                   | -                              | ,                       | _            | 2,242                                      | 2,242                            |
| 11           | -              | _      | _                               | 70,586             | 44,470                   | _                              | 26,116                  | _            | 2,265                                      | 2,265                            |
| 12           | -              | _      | -                               | 76,262             | 60,420                   | -                              | 15,842                  | -            | 2,979                                      | 2,979                            |
| 令和 2年 1月     | _              | _      | _                               | 15,880             | 15,880                   | _                              |                         | -            | 2,012                                      | 2,012                            |
| 2            | _              | -      | -                               | 81,777             | 67,470                   | _                              | 14,307                  | _            | 2,722                                      | 2,722                            |
| 3            | _              | 49,865 | 49,865                          | 53,132             | 53,132                   |                                |                         |              | 1,986                                      | 1,986                            |

|                                 |   |                              |   |                            |                            |   | 北アメリカ  |                            |  | 南アメリカ            | Year,   |
|---------------------------------|---|------------------------------|---|----------------------------|----------------------------|---|--|----------------------------|--|------------------|---|
| タイ<br>Thailand                  | シンガ<br>ポール<br>Singapore                                   | マレーシア<br>Malaysia            | フィリピン<br>Philippines                                | インド<br>India               | オマーン<br>Oman               | アラブ首長国<br>連邦<br>United Arab<br>Emirates | North<br>America                                   | カナダ<br>Canada              | アメリカ<br>合衆国<br>United<br>States of<br>America      | South<br>America | Quarter<br>& Month  |
| 134,370<br>98,400               | 2,335,322<br>1,374,295<br>1,843,440<br>827,998<br>521,408 | 16,670<br>261,951<br>399,342 | 122,772<br>119,062<br>110,976<br>126,558<br>107,944 | -<br>-<br>-<br>-<br>47,600 | 44,451<br>-<br>-<br>-<br>- | 50,041<br>37,200<br>-<br>-<br>31,764    | 69,726<br>50,534<br>127,236<br>281,290<br>610,652  | -<br>-<br>-<br>52,182<br>- | 69,726<br>50,534<br>127,236<br>229,108<br>610,652  | _<br>_           | C.Y. 2015<br>C.Y. 2016<br>C.Y. 2017<br>C.Y. 2018<br>C.Y. 2019 |
| 136,400<br>45,300               | 564,179<br>644,892  | 373,756<br>133,647           | 88,767<br>107,944                                   | 47,600<br>-                | -<br>-                     | 31,764                                  | 395,848<br>442,887                                 | 52,182<br>-                | 343,666<br>442,887                                 |                  | F.Y. 2018<br>F.Y. 2019  |
| 98,400<br>-<br>-<br>-<br>45,300 | 149,436<br>47,600<br>34,052<br>290,320<br>272,920         |                              | 107,944   | 47,600<br>-<br>-<br>-<br>- | -<br>-<br>-<br>-           | 31,764<br>-<br>-<br>-<br>-              | 218,962<br>142,790<br>136,654<br>112,246<br>51,197 | -<br>-<br>-<br>-           | 218,962<br>142,790<br>136,654<br>112,246<br>51,197 | -<br>-<br>-<br>- | Q1 2019<br>Q2<br>Q3<br>Q4<br>Q1 2020                          |
| 98,400<br>-<br>-                | 68,264<br>14,596<br>66,576<br>47,600                      | _                            | -<br>-<br>-   | -<br>-<br>47,600<br>-      | -<br>-<br>-                | 6,014<br>25,750                         | 26,573<br>73,321<br>119,068<br>21,842              | -<br>-<br>-                | 26,573<br>73,321<br>119,068<br>21,842              |                  | Jan. 2019<br>Feb.<br>Mar.<br>Apr.                             |
| -<br>-<br>-                     | -<br>-<br>-   | -<br>-<br>-                  | -<br>-<br>-   | -<br>-<br>-                | -<br>-<br>-                | -<br>-<br>-                             | 69,177<br>51,771<br>90,841<br>44,515               | -<br>-<br>-                | 69,177<br>51,771<br>90,841<br>44,515               | -<br>-<br>-      | May<br>Jun.<br>Jul.<br>Aug.                                   |
| -<br>-<br>-                     | 34,052<br>96,753<br>33,721<br>159,846                     | 19,680<br>78,997             | 11,600<br>51,884<br>44,460                          | -<br>-<br>-                | -<br>-<br>-                | -<br>-<br>-                             | 1,298<br>46,727<br>26,126<br>39,393                | -<br>-<br>-                | 1,298<br>46,727<br>26,126<br>39,393                | -<br>-<br>-      | Sep.<br>Oct.<br>Nov.<br>Dec.                                  |
| -<br>-<br>45,300                | 39,700<br>114,920<br>118,300                              | -<br>34,970                  | -<br>-<br>-   | -<br>-<br>-                | -<br>-<br>-                | -<br>-<br>-                             | 25,059<br>1,393<br>24,745                          | -<br>-<br>-                | 25,059<br>1,393<br>24,745                          | -<br>-<br>-      | Jan. 2020<br>Feb.<br>Mar.                                     |

| ナフサ合計            |                  |                              |   |                 | ジェット燃<br>料油合計            |                        |                              |   |                        |           |                        |
|------------------|------------------|------------------------------|---|-----------------|--------------------------|------------------------|------------------------------|---|------------------------|-----------|------------------------|
|                  | アジア              |                              |   |                 |                          | アジア                    |                              |   |                        |           | Year,                  |
| Naphtha<br>Total | Asia             | 大韓民国<br>Republic of<br>Korea | 中華人民<br>共和国<br>People's<br>Republic of<br>China | 香港<br>Hong Kong | Jet Fuel<br>Total        | Asia                   | 大韓民国<br>Republic of<br>Korea | 中華人民<br>共和国<br>People's<br>Republic of<br>China | 香港<br>Hong Kong        | Singapore | Quarter<br>& Month     |
| 10,243<br>17,296 | 10,243<br>17,296 | 3,251<br>6,800               | 6,992<br>10,496                                 | _<br>_          | 10,772,593<br>11,064,075 | 2,035,915<br>1,704,919 | 146,285<br>231,724           | 236,621<br>148,687                              | 1,463,593<br>1,106,191 |           | C.Y. 2015<br>C.Y. 2016 |
| 51,095           | 51,095           | 0,800                        | 10,496  |                 | 10,058,468               | 1,704,919              | 199,160                      | 140,080   | 657,460                |           | C.Y. 2016<br>C.Y. 2017 |
|                  | _                | _                            | · –   |                 | 10,087,919               | 822,210                | 150,144                      | 449,491   | 168,575                | _         | C.Y. 2018              |
| 3,240            | 3,240            | -                            | 3,240   | -               | 11,164,796               | 532,271                | 100,706                      | 215,890   | 149,675                | -         | C.Y. 2019              |
| _                | -                |                              | -   | _               | 10,709,428               | 915,721                | 200,150                      | 492,971   | 118,600                |           | F.Y. 2018              |
| 3,240            | 3,240            | _                            | 3,240   | _               | 10,607,853               | 388,785                | 50,700                       | 172,410   | 149,675                | _         | F.Y. 2019              |
| -                | -                | -                            | _   | -               | 2,498,295                | 143,486                | 50,006                       | 43,480  | -                      | -         | Q1 2019                |
| 3,240            | 3,240            | _                            | 3,240   | _               | 3,089,409                | 215,183                | 50,700                       | 48,800  | 99,683                 | _         | Q2                     |
| _                | _                | _                            | _   | _               | 3,199,632                | 173,602                | -                            | 123,610   | 49,992                 | _         | Q3                     |
| -                | -                | _                            | -   | _               | 2,377,460<br>1,941,352   | -                      | -                            | -   | _                      | _         | Q4<br>Q1 2020          |
| _                | _                | _                            | -   | _               | 841,870                  | 50,006                 | 50,006                       | _   | _                      | _         | Jan. 2019              |
| _                | _                | _                            | _   | _               | 812,901                  | 93,480                 | -                            | 43,480  | _                      | _         | Feb.                   |
| -                | _                | _                            | _   | -               | 843,524                  | _                      | _                            |   | _                      | _         | Mar.                   |
| _                | _                | _                            | _   | _               | 953,653                  | 19,800                 | 19,800                       | _   | _                      | -         | Apr.                   |
| 1,620            | 1,620            |                              | 1,620   | _               | 1,134,541                | 79,700                 | 30,900                       | 48,800  | _                      | _         | May                    |
| 1,620            | 1,620            | _                            | 1,620   | _               | 1,001,215                | 115,683                | _                            | _   | 99,683                 | _         | Jun.                   |
| _                | _                | -                            | -   | _               | 1,191,383                | 135,942                | _                            | 85,950  | 49,992                 | _         | Jul.                   |
| _                | _                | _                            | _   | _               | 1,023,647                | 37,660                 | _                            | 37,660  | _                      | _         | Aug.                   |
| _                | _                | _                            | _   | _               | 984,602                  | _                      | _                            | _   | _                      | _         | Sep.                   |
| _                | _                | _                            | _   | _               | 760,637<br>769,644       | _                      | _                            | _   | _                      | _         | Oct.<br>Nov.           |
| _                | _                | _                            | _   | _               | 847,179                  | _                      | _                            | _   | _                      | _         | Dec.                   |
| _                | _                | _                            | _   | _               | 695,066                  | _                      | _                            | _   | _                      | _         | Jan. 2020              |
| _                | _                | _                            | _   | _               | 721,627                  | _                      | _                            | _   | _                      | _         | Feb.                   |
| _                | _                | _                            | _   | _               | 524,659                  | _                      | _                            | _   | _                      | _         | Mar.                   |



|             |  |                                  |                        |                    |                    |                              |                   |                  |   | $\longrightarrow$ |
|-------------|--|----------------------------------|------------------------|--------------------|--------------------|------------------------------|-------------------|------------------|---|-------------------|
|             | ジェット燃料                                     | 油(つづき)                           |                        | 灯油合計               |                    |                              |                   |                  |   |                   |
|             | 米軍及び<br>ボンド                                |                                  |                        |                    | アジア                |                              |                   | 北ア刈カ             |   | 大洋州               |
| 年·期·月       | The<br>U.S.Armed<br>Forces &<br>Bonded Oil | 米軍<br>The<br>U.S.Armed<br>Forces | ボンド<br>Bonded Oil      | Kerosene<br>Total  | Asia               | 大韓民国<br>Republic of<br>Korea | マレーシア<br>Malaysia | North<br>America | アメリカ<br>合衆国<br>United<br>States of<br>America | Oceania           |
| 平成27年       | 7,284,902                                  | 13,232                           | 7,271,670              | 521,914            | 469,361            | 469,361                      | -                 | 52,401           | 52,401  |                   |
| 28<br>29    | 7,617,894                                  | 20,472                           | 7,597,422              | 582,070            | 581,968            | 581,968                      | _                 | _                | _   | -<br>C 100        |
| 30          | 7,372,526<br>7,267,546                     | 22,396<br>1,090                  | 7,350,130<br>7,266,456 | 545,768<br>598,845 | 539,214<br>598,731 | 539,214<br>598,731           | _                 | _                | _   | 6,400             |
| 令和 1        | 7,845,409                                  | 12,000                           | 7,833,409              | 955,739            | 932,524            | 932,524                      | _                 | 23,097           | 23,097  | _                 |
|             |  | ,                                | , ,                    | ŕ                  | ŕ                  |                              |                   | 20,001           | 20,001  |                   |
| 平成30年度      | 7,528,875                                  | 4,368                            | , ,                    | 697,399            | 697,313            | 697,313                      | -                 | -                | -   | -                 |
| 令和 1        | 7,487,251                                  | 7,632                            | 7,479,619              | 996,240            | 973,025            | 927,625                      | 45,400            | 23,097           | 23,097  | _                 |
| 平成31年 1~ 3月 | 1,885,850                                  | 4,368                            | 1,881,482              | 257,717            | 257,667            | 257,667                      | _                 | _                | _   | _                 |
| 4∼ 6        | 1,934,547                                  | 3,994                            | 1,930,553              | 47,030             | 23,921             | 23,921                       | _                 | 23,097           | 23,097  | _                 |
| 令和 1年 7~ 9  | 2,024,995                                  | 1,632                            | 2,023,363              | 178,764            | 178,750            | 178,750                      | -                 |                  | _   | -                 |
| 10~12       | 2,000,017                                  | 2,006                            | , ,                    | 472,228            | 472,186            |                              | -                 | _                | -   | -                 |
| 令和 2年 1~ 3月 | 1,527,692                                  | -                                | 1,527,692              | 298,218            | 298,168            | 252,768                      | 45,400            | -                | _   | -                 |
| 平成31年 1月    | 645,331                                    | 600                              | 644,731                | 188,293            | 188,267            | 188,267                      | _                 | _                | _   | _                 |
| 2           | 599,511                                    | 1,590                            |                        | 69,424             | 69,400             |                              | _                 | _                | _   | _                 |
| 3           | 641,008                                    | 2,178                            | 638,830                |                    |                    |                              | _                 | _                | _   | _                 |
| 4           | 651,979                                    | 1,450                            | 650,529                | -                  | -                  | -                            | -                 |                  | _   | -                 |
| 令和 1年 5     | 673,413                                    | 672                              | 672,741                | 23,109             | _                  | _                            | _                 | 23,097           | 23,097  | _                 |
| 6           | 609,155                                    | 1,872                            | 607,283                | 23,921             | 23,921             | 23,921                       | _                 | _                | _   | _                 |
| 7           | 699,516                                    | 360                              | 699,156                | 40,714             | 40,700             | 40,700                       | _                 | _                | _   | _                 |
| 8           | 678,121                                    | 432                              | 677,689                | 40,050             | 40,050             | ,                            | _                 | _                | _   | _                 |
| 10          | 647,358<br>642,287                         | 840<br>648                       | 646,518<br>641,639     | 98,000<br>88,803   | 98,000<br>88,803   | 98,000<br>88,803             | _                 | _                | _   | _                 |
| 11          | 654,401                                    | 504                              | 653,897                | 179,918            | 179,918            | 179,918                      | _                 | _                | _   | _                 |
| 12          | 703,329                                    | 854                              | 702,475                | 203,507            | 203,465            | 203,465                      | _                 | _                | _   | _                 |
| 令和 2年 1月    | 645,016                                    | -                                | 645,016                | 154,968            | 154,954            | 154,954                      | _                 | _                | _   | _                 |
| 2           | 506,774                                    | _                                | 506,774                | 48,436             | 48,414             | 48,414                       | _                 | _                | _   | _                 |
| 3           | 375,902                                    | _                                | 375,902                | 94,814             | 94,800             | 49,400                       | 45,400            | <u> </u>         | <u> </u>                                      |                   |

|                  |             | 大洋州                |                          |                                |                 |              |                            |  |                         |                   | Year,                  |
|------------------|-------------|--------------------|--------------------------|--------------------------------|-----------------|--------------|----------------------------|--|-------------------------|-------------------|------------------------|
| ペルー<br>Peru      | チリ<br>Chile | Oceania            | オースト<br>ラリア<br>Australia | ニュージー<br>ランド<br>New<br>Zealand | バヌアツ<br>Vanuatu | フィジー<br>Fiji | ソロモン<br>Solomon<br>Islands | ニューカレ<br>ドニア (仏)<br>New<br>Caledonia<br>(France) | グアム(米)<br>Guam<br>(USA) | マーシャル<br>Marshall | Quarter<br>& Month     |
| 45,700<br>49,975 | 180,177     | 572,835<br>965,459 | 477,000<br>809,673       | 10,300<br>15,900               | _               | _            | _                          | _  | 85,535<br>139,886       | _                 | C.Y. 2015<br>C.Y. 2016 |
| - 43,313         | 127,020     | 308,936            | 163,071                  | 7,903                          | -               | _            | _                          | _  | 132,237                 | 5,725             | C.Y. 2017              |
| -                | 114,169     | 946,502            | 735,403                  | 95,614                         | _               | _            | _                          | _  | 115,485                 | -,                | C.Y. 2018              |
| 21,650           | 149,976     | 946,409            | 824,243                  | -                              | 512             | 6,248        | 525                        | 1,015  | 113,866                 | -                 | C.Y. 2019              |
| -                | 114,169     | 1,228,178          | 1,031,343                | 95,614                         | -               | -            | -                          | -  | 101,221                 |                   | F.Y. 2018              |
| 21,650           | 149,976     | 775,786            | 655,093                  | -                              | 512             | 6,248        | 525                        | 1,015  | 112,393                 | -                 | F.Y. 2019              |
| _                | _           | 311,393            | 295,940                  | _                              | _               | _            | _                          | _  | 15,453                  | _                 | Q1 2019                |
| 21,650           | 99,976      | 235,100            | 220,000                  | -                              | _               | -            | _                          | _  | 15,100                  | _                 | Q2                     |
| _                | 50,000      | 260,253            | 203,383                  | _                              | 512             | 6,248        | 525                        | 1,015  |                         | -                 | Q3                     |
| _                | _           | 139,663            | 104,920                  | _                              | _               | _            | _                          | _  | 34,743                  | _                 | Q4                     |
| -                | -           | 140,770            | 126,790                  | _                              | _               | _            | _                          | _  | 13,980                  | _                 | Q1 2020                |
| _                | _           | 146,533            | 131,080                  | _                              | _               | _            | _                          | _  | 15,453                  | _                 | Jan. 2019              |
| -                | _           | 69,910             | 69,910                   | _                              | _               | _            | _                          | _  | _                       | _                 | Feb.                   |
| _                | _           | 94,950             | 94,950                   | _                              | _               | _            | _                          | _  | _                       | _                 | Mar.                   |
| _                | _           | 78,830             | 78,830                   | _                              | _               | -            | _                          | _  | _                       | _                 | Apr.                   |
| _                | 49,999      | 77,620             | 77,620                   | _                              | _               | _            | _                          | _  | _                       | _                 | May                    |
| 21,650           | 49,977      | 78,650             | 63,550                   | _                              | _               | _            | -                          | _  | 15,100                  | _                 | Jun.                   |
| _                | 50,000      | 88,693             | 74,683                   | _                              | -               | -            | -                          | -  | 14,010                  | _                 | Jul.                   |
| _                | _           | 67,473             | 50,050                   | _                              | 512             | 6,248        | 525                        | 1,015  |                         | _                 | Aug.                   |
| _                | _           | 104,087            | 78,650                   | _                              | _               | -            | _                          | _  | 25,437                  | _                 | Sep.                   |
| _                | _           | 57,250<br>70,043   | 57,250<br>47,670         | _                              | _               | _            | _                          | _  | 22,373                  | _                 | Oct.                   |
| _                | _           | 12,370             | 47,070                   | _                              | _               | _            | _                          | _  | 12,370                  | _                 | Nov.<br>Dec.           |
| _                | _           | 50,050             | 50,050                   | _                              | _               | _            | _                          | _  | 12,370                  | _                 | Jan. 2020              |
| _                | _           | 69,590             | 55,610                   | _                              | _               | _            | _                          | _  | 13,980                  | _                 | Feb.                   |
| _                | _           | 21,130             | 21,130                   | _                              | _               | _            | _                          | _  | -                       |                   | Mar.                   |

|                          |  |                                  | 軽油合計  |   |   |   |  |   |                                      |                                      |   |
|--------------------------|--|----------------------------------|---|---|---|---|--|---|--------------------------------------|--------------------------------------|---|
|                          | 米軍及び<br>ボンド                                |                                  |   | アジア   |   |   |  |   |                                      |                                      | Year,   |
| オースト<br>ラリア<br>Australia | The<br>U.S.Armed<br>Forces &<br>Bonded Oil | 米軍<br>The<br>U.S.Armed<br>Forces | Gas Oil<br>Total  | Asia  | 大韓民国<br>Republic of<br>Korea                        | 中華人民<br>共和国<br>People's<br>Republic of<br>China   | 台湾<br>Taiwan                                     | 香港<br>Hong Kong   | タイ<br>Thailand                       | シンガ<br>ポール<br>Singapore              | Quarter<br>& Month  |
| 6,400                    | 152<br>102<br>154<br>114<br>118            | 102<br>154<br>114                | 9,513,169<br>9,150,489<br>9,230,666<br>7,538,463<br>9,901,113 | 4,137,552<br>3,109,163<br>2,466,523<br>2,055,882<br>2,472,706 | 227,401<br>357,843<br>185,602<br>489,464<br>507,817 | 56,300<br>352,361<br>15,490<br>144,405<br>365,579 | 133,968<br>-<br>71,477<br>443,043<br>638,684     | 1,876,427<br>1,007,600<br>1,008,656<br>301,646<br>341,653 | 154,702<br>25,000<br>-<br>80,107     | 427,271<br>688,038<br>294,382        | C.Y. 2015<br>C.Y. 2016<br>C.Y. 2017<br>C.Y. 2018<br>C.Y. 2019 |
| -<br>-                   | 86<br>118                                  | 86<br>118                        | 8,412,932<br>9,067,853  | 2,265,010<br>2,411,570  | 476,919<br>501,858                                  | 218,193<br>276,998                                | 701,226<br>430,501                               | 211,855<br>366,521  | -<br>124,008                         |                                      | F.Y. 2018<br>F.Y. 2019  |
| -<br>-<br>-<br>-         | 50<br>12<br>14<br>42<br>50                 | 12<br>14<br>42                   | 2,829,478<br>2,429,727<br>2,648,366<br>1,993,542<br>1,996,218 | 661,558<br>566,594<br>610,457<br>634,097<br>600,422           | 104,701<br>167,760<br>197,650<br>37,706<br>98,742   | 119,782<br>8,700<br>115,699<br>121,398<br>31,201  | 258,183<br>74,924<br>50,015<br>255,562<br>50,000 | 25,172<br>168,795<br>147,686<br>-<br>50,040               | -<br>-<br>80,107<br>43,901           | 52,397<br>99,407<br>46,500<br>45,400 | Q3  |
| -<br>-<br>-<br>-         | 26<br>24<br>-<br>-<br>12                   |                                  | 944,246<br>956,585<br>928,647<br>784,032<br>880,873           | 200,936<br>140,827<br>319,795<br>300,071<br>171,106           | 34,510<br>18,352<br>51,839<br>75,743<br>5,300       | 74,302  | 89,701<br>168,482<br>74,924                      | 25,172<br>49,996<br>118,799                               | -<br>-<br>-<br>-                     | -<br>-<br>-<br>52,397                | Jan. 2019<br>Feb.<br>Mar.<br>Apr.<br>May                      |
| -<br>-<br>-<br>-         | 12<br>-<br>14<br>-<br>-                    | _                                | 764,822<br>938,450<br>718,319<br>991,597                      | 95,417<br>147,929<br>253,457<br>209,071                       | 86,717<br>72,932<br>108,797<br>15,921               | 8,700<br>24,982<br>-<br>90,717                    | 50,015<br>-<br>-                                 | 97,653<br>50,033  | -<br>-<br>-                          | 47,007<br>52,400                     | Jun.<br>Jul.<br>Aug.  |
| -<br>-<br>-<br>-         | 42<br>14<br>22                             | -<br>42<br>14<br>22              | 757,843   | 200,500<br>191,112<br>242,485<br>276,735<br>235,505<br>88,182 | 19,905<br>17,801<br>-<br>27,260<br>71,482           | 23,836<br>47,672<br>49,890<br>-<br>31,201         | 76,652<br>39,800<br>139,110<br>50,000            | 50,040<br>-<br>-  | 80,107<br>-<br>-<br>27,201<br>16,700 | ´ -                                  | Nov.  |

|   | 軽油(つづき                                | <u></u>                         |                         |                            |                             |                             |   |                       |   |  |
|---|---------------------------------------|---------------------------------|-------------------------|----------------------------|-----------------------------|-----------------------------|---|-----------------------|---|--|
|   | アジア(つつ                                | <b></b> (き)                     |                         |                            | ヨーロッパ                       |                             | 北ア刈カ  |                       |   |  |
| 年·期·月   | マレーシア<br>Malaysia                     | フィリピン<br>Philippines            | インド<br>ネシア<br>Indonesia | バングラ<br>デシュ<br>Bangladesh  | Europe                      | オランダ<br>Netherlands         | North<br>America                                    | カナダ<br>Canada         | アメリカ<br>合衆国<br>United<br>States of<br>America     | メキシコ<br>Mexico                           |
| 平成27年<br>28<br>29<br>30<br>令和 1   | 225,626<br>5,300<br>45,500<br>152,563 | 466,960<br>337,442              | 20,017                  | -<br>-<br>-<br>-           | 36,070<br>-<br>-<br>-       | 36,070<br>-<br>-<br>-       | 108,176<br>234,343<br>655,475<br>658,071<br>246,056 | -<br>-<br>-<br>74,536 | 108,176<br>60,541<br>272,496<br>192,497<br>68,323 | 148,782<br>382,979<br>391,038<br>149,254 |
| 平成30年度<br>令和 1  | 120,561<br>272,532                    | 318,044                         | -                       | -<br>73,877                | -<br>119,888                | -<br>119,888                | 563,410<br>245,259                                  | 74,536<br>-           | 147,887<br>67,526                                 | 340,987<br>149,254                       |
| 平成31年 $1\sim 3$ 月<br>$4\sim 6$<br>令和 1年 $7\sim 9$<br>$10\sim 12$<br>令和 2年 $1\sim 3$ 月 | 75,061<br>-<br>-<br>77,502<br>195,030 |                                 | -<br>-<br>-<br>-        | -<br>-<br>-<br>-<br>73,877 | -<br>-<br>-<br>-<br>119,888 | -<br>-<br>-<br>-<br>119,888 | 2,254<br>64,098<br>53,177<br>126,527<br>1,457       | -<br>-<br>-<br>-      | 2,254<br>1,457<br>37,339<br>27,273<br>1,457       | 50,000<br>-<br>99,254<br>-               |
| 平成31年 1月<br>2<br>3<br>4   | 75,061<br>-<br>-<br>-                 | 45,885<br>32,774<br>-<br>47,011 | -<br>-<br>-<br>-        | -<br>-<br>-<br>-           | -<br>-<br>-<br>-            | -<br>-<br>-<br>-            | 2,254<br>-<br>-<br>-                                | -<br>-<br>-<br>-      | 2,254<br>-<br>-<br>-                              | -<br>-<br>-<br>-                         |
| 令和 1年 5<br>6<br>7<br>8  | -<br>-<br>-<br>-                      | 47,007<br>-<br>-<br>-           | -<br>-<br>-<br>-        | -<br>-<br>-<br>-           | -<br>-<br>-<br>-            | -<br>-<br>-<br>-            | 50,000<br>14,098<br>27,760<br>17,447                | -<br>-<br>-<br>-      | 1,457<br>20,658<br>8,711                          | 50,000<br>-<br>-<br>-                    |
| 9<br>10<br>11<br>12<br>令和 2年 1月   | 77,502<br>-<br>89,587                 | 6,985                           | -<br>-<br>-<br>-        | -<br>-<br>-<br>-<br>29,477 | -<br>-<br>-<br>-            | -<br>-<br>-<br>-            | 7,970<br>74,102<br>11,793<br>40,632                 | -<br>-<br>-<br>-      | 7,970<br>24,100<br>1,468<br>1,705                 | 50,002<br>10,325<br>38,927               |
| 2 3   | 105,443                               | ,                               | -<br>-                  | 44,400                     | 46,684<br>73,204            | 46,684<br>73,204            | 1,457   | -<br>-                | 1,457<br>-  | -<br>-                                   |

|   | 軽油(つづき   | <u>(</u>              |                       |                            |  |   |                                   |                           |   |                                  |
|---|--|-----------------------|-----------------------|----------------------------|--|---|-----------------------------------|---------------------------|---|----------------------------------|
|   | 大洋州(つつ   | づき)                   |                       |                            |  |   |                                   |                           | 米軍及び<br>ボンド   |                                  |
| 年·期·月   | ニュージー<br>ランド<br>New<br>Zealand                     | バヌアツ<br>Vanuatu       | フィジー<br>Fiji          | ソロモン<br>Solomon<br>Islands | ニューカレ<br>ドニア (仏)<br>New<br>Caledonia<br>(France) | グアム(米)<br>Guam<br>(USA)                         | マーシャル<br>Marshall                 | パラオ<br>Palau              | The<br>U.S.Armed<br>Forces &<br>Bonded Oil          |                                  |
| 平成27年<br>28<br>29<br>30<br>令和 1   | 183,235<br>118,300<br>92,711<br>369,448<br>304,586 | -<br>-<br>-<br>12,031 | -<br>-<br>-<br>11,641 | -<br>-<br>-<br>-<br>9,431  | -<br>-<br>-<br>21,279                            | 89,247<br>73,009<br>85,546<br>125,751<br>93,659 | -<br>-<br>32,736<br>40,675        | 4,766<br>-<br>-<br>-<br>- | 283,475<br>359,073<br>257,866<br>170,618<br>191,076 | 338,714<br>240,816<br>158,913    |
| 平成30年度<br>令和 1  | 468,692<br>294,542                                 | -<br>12,031           | -<br>11,641           | 9,431                      | 21,279   | 71,205<br>102,707                               | 33,060<br>31,135                  | -                         | 235,252<br>107,083                                  |                                  |
| 平成31年 $1\sim 3$ 月<br>$4\sim 6$<br>令和 1年 $7\sim 9$<br>$10\sim 12$<br>令和 2年 $1\sim 3$ 月 | 99,244<br>47,915<br>109,601<br>47,826<br>89,200    | 4,569<br>7,462        | 10,220<br>1,421       | 4,002<br>5,429             | 8,761<br>12,518                                  | 4,767<br>2,463<br>57,635<br>28,794<br>13,815    | 9,540<br>4,765<br>9,532<br>16,838 | -<br>-<br>-<br>-          | 115,233<br>21,262<br>27,444<br>27,137<br>31,240     | 17,298<br>14,376<br>21,976       |
| 平成31年 1月<br>2<br>3<br>4   | 49,350<br>-<br>49,894<br>-                         | -<br>-<br>-           | -<br>-<br>-           | -<br>-<br>-                | -<br>-<br>-<br>-                                 | 4,767<br>-<br>-<br>-                            | 5,724<br>-<br>3,816<br>-          | -<br>-<br>-<br>-          | 55,069<br>11,288<br>48,876<br>10,142                | 9,128<br>47,267<br>7,874         |
| 令和 1年 5<br>6<br>7<br>8<br>9   | 47,915<br>12,100<br>47,700<br>49,801               | -<br>-<br>4,569       | -<br>-<br>-<br>10,220 | 4,002                      | 8,761  | 2,463<br>2,622<br>23,011<br>32,002              | 4,765<br>-<br>4,767<br>4,765      | -<br>-<br>-<br>-          | 6,123<br>4,997<br>7,659<br>13,640<br>6,145          | 4,613<br>5,046<br>4,826<br>4,504 |
| 10<br>11<br>12<br>令和 2年 1月<br>2   | 47,826<br>-<br>-<br>-<br>-                         | 7,462<br>-            | -<br>1,421<br>-<br>-  | 5,429<br>-<br>-            | -<br>-<br>12,518<br>-<br>-                       | 24,758<br>4,036<br>-<br>13,815                  | 5,717<br>11,121<br>-<br>-<br>-    | -<br>-<br>-<br>-          | 7,669<br>8,385<br>11,083<br>10,504<br>8,100         | 7,003<br>9,017<br>9,057          |
| 3   | 89,200   |                       |                       | _                          |  |   |                                   | _                         | 12,636  | 10,520                           |

|                    |                          | 南アメリカ  |                            |                            |  | アフリカ                                  |                                       |  | 大洋州   |   | Year,  |
|--------------------|--------------------------|--|----------------------------|----------------------------|--|---------------------------------------|---------------------------------------|--|---|---|--|
| グアテマラ<br>Guatemala | パナマ<br>Panama            | South<br>America                                   | エクアドル<br>Ecuador           | ペルー<br>Peru                | チリ<br>Chile  | Africa                                | モザン<br>ビーク<br>Mozambique              | 英領インド洋<br>地域<br>British Indian<br>Ocean<br>Territories | Oceania   | オースト<br>ラリア<br>Australia                            | Quarter<br>& Month                               |
| 25,020<br>-<br>-   |                          | 789,535<br>884,578<br>540,161<br>613,877           |                            | 51,600<br>50,050<br>49,251 | 737,935<br>834,528<br>490,910<br>613,877           | 55,108                                | 44,001                                |  | 4,194,431<br>4,527,262<br>5,310,641<br>3,984,907              | 4,335,953<br>5,132,384<br>3,456,972                 | C.Y. 2015<br>C.Y. 2016<br>C.Y. 2017<br>C.Y. 2018 |
| -<br>-<br>-        | 28,479<br>-<br>28,479    | 1,478,028<br>966,973<br>1,011,991                  | 164,905<br>-<br>164,905    | -<br>-<br>-                | 1,313,123<br>966,973<br>847,086                    | 94,050<br>102,458<br>160,700          | 94,050<br>91,351<br>160,700           | 11,107   | 5,419,197<br>4,279,829<br>5,011,362                           | 3,706,872   | C.Y. 2019<br>F.Y. 2018<br>F.Y. 2019              |
| -<br>-<br>-<br>-   | 12,641<br>15,838<br>-    | 549,223<br>384,909<br>379,346<br>164,550<br>83,186 | 82,591<br>82,314<br>-      | -<br>-<br>-<br>-           | 549,223<br>302,318<br>297,032<br>164,550<br>83,186 | 47,350<br>46,700<br>-<br>-<br>114,000 | 47,350<br>46,700<br>-<br>-<br>114,000 | -<br>-<br>-  | 1,453,860<br>1,346,164<br>1,577,942<br>1,041,231<br>1,046,025 | 1,340,309<br>1,291,021<br>1,373,622<br>920,943      | Q2<br>Q3   |
| -<br>-<br>-<br>-   | -<br>-<br>-              | 200,080<br>202,043<br>147,100<br>99,977            | -<br>-<br>-                | -<br>-<br>-                | 200,080<br>202,043<br>147,100<br>99,977            | -<br>47,350                           | 47,350                                | -<br>-   | 485,907<br>602,427<br>365,526<br>373,842                      | 426,066<br>602,427<br>311,816<br>373,842            | Jan. 2019<br>Feb.<br>Mar.<br>Apr.                |
| -<br>-<br>-<br>-   | 12,641<br>7,102<br>8,736 | 202,341<br>82,591<br>141,050<br>41,316<br>196,980  | 82,591<br>40,998<br>41,316 | -<br>-<br>-<br>-           | 202,341<br>-<br>100,052<br>-<br>196,980            | 46,700<br>-<br>-<br>-                 | 46,700<br>-<br>-<br>-                 | -<br>-<br>-<br>-                                       | 451,303<br>521,019<br>614,052<br>392,459<br>571,431           | 446,538<br>470,641<br>594,563<br>289,431<br>489,628 | Jun.<br>Jul.<br>Aug.                             |
| -<br>-<br>-<br>-   | -<br>-<br>-<br>-         | 50,048<br>114,502<br>33,285                        | -<br>-<br>-                | -<br>-<br>-<br>-           | 50,048<br>114,502<br>33,285                        | -<br>-<br>-<br>-                      | -<br>-<br>-<br>-                      | -<br>-<br>-  | 288,918<br>305,624<br>446,689<br>332,934                      | 235,375<br>269,745<br>415,823<br>332,934            | Oct.<br>Nov.<br>Dec.<br>Jan. 2020                |
|                    | _                        | 49,901   | _                          | _                          | 49,901   | 114,000                               | 114,000                               |  | 352,097<br>360,994  | 338,282<br>271,794                                  |  |

|                   | A重油合計                |                      |                              |   |              |                         |                   |                         |  |         |                        |
|-------------------|----------------------|----------------------|------------------------------|---|--------------|-------------------------|-------------------|-------------------------|--|---------|------------------------|
|                   |                      | アジア                  |                              |   |              |                         |                   |                         | 米軍及び<br>ボンド                                |         | Year,                  |
| ボンド<br>Bonded Oil | Fuel Oil A<br>Total  | Asia                 | 大韓民国<br>Republic of<br>Korea | 中華人民<br>共和国<br>People's<br>Republic of<br>China | 台湾<br>Taiwan | シンガ<br>ポール<br>Singapore | マレーシア<br>Malaysia | インド<br>ネシア<br>Indonesia | The<br>U.S.Armed<br>Forces &<br>Bonded Oil |         | Quarter<br>& Month     |
| 23,956            | 1,084,477            | 947,557              | 178,033                      | 213,190   | 12,602       | 537,026                 | 6,706<br>13,150   |                         | 136,920                                    |         | C.Y. 2015<br>C.Y. 2016 |
| 20,359<br>17,050  | 920,380<br>1,349,403 | 723,032<br>1,174,989 | 83,467<br>264,266            | 401,105<br>453,738                              | 6,420        | 218,890<br>352,009      | 13,150            | _                       | 197,348<br>174,414                         |         | C.Y. 2016<br>C.Y. 2017 |
| 11,705            | 1,057,505            | 916,549              | 487,945                      | 283,692   | _            | 86,720                  | 58,192            | _                       | 140,956                                    |         | C.Y. 2018              |
| 28,595            | 1,672,616            | 1,552,558            | 530,039                      | 363,766   | -            | 175,741                 | 385,663           | 97,349                  | 120,058                                    |         | C.Y. 2019              |
| 16,390            | 1,112,298            | 975,891              | 559,500                      | 349,298   | _            | 15,725                  | 51,368            | -                       | 136,407                                    | 136,407 | F.Y. 2018              |
| 26,599            | 1,809,646            | 1,695,067            | 487,839                      | 278,188   | _            | 255,239                 | 570,012           | 103,789                 | 114,579                                    | 114,579 | F.Y. 2019              |
| 6,402             | 300,977              | 268,508              | 143,164                      | 89,998  | -            | -                       | 35,346            | -                       | 32,469                                     |         | Q1 2019                |
| 3,964             | 288,526              | 259,348              | 82,786                       | 67,885  | _            | 38,522                  | 70,155            | _                       | 29,178                                     |         |                        |
| 13,068            | 565,389              | 538,473              | 167,679                      | 140,897   | _            | 35,141                  | 136,495           | 58,261                  | 26,916                                     |         |                        |
| 5,161             | 517,724              | 486,229              | 136,410                      | 64,986  | _            | 102,078                 | 143,667           | 39,088                  |  |         |                        |
| 4,406             | 438,007              | 411,017              | 100,964                      | 4,420   | _            | 79,498                  | 219,695           | 6,440                   | 26,990                                     | 26,990  | Q1 2020                |
| 2,633             | 92,453               | 82,803               | 64,466                       | 18,337  | -            | -                       |                   | -                       | 9,650                                      |         | Jan. 2019              |
| 2,160             | 89,865               | 80,607               | 38,623                       | 24,791  | _            | _                       | 17,193            | _                       | 9,258                                      |         |                        |
| 1,609             | 118,659              | 105,098              | 40,075                       | 46,870  | _            | _                       | 18,153            | _                       | 13,561                                     | 13,561  |                        |
| 2,268             | 74,422               | 62,011               | 35,025                       | 26,986  | _            | 10.500                  | - 00.004          | -                       | 12,411                                     |         | Apr.                   |
| 1,312<br>384      | 95,156               | 85,722<br>111,615    | 42,862<br>4,899              |   | _            | 13,596<br>24,926        | 29,264            | _                       | 9,434<br>7,333                             |         |                        |
| 2,613             | 118,948<br>127,161   | 117,544              | 35,725                       | 40,899<br>46,678                                | _            | 35,141                  | 40,891            | _                       | 9,617                                      |         |                        |
| 8,814             | 159,764              | 152,025              | 49,753                       | 51,148  | _            | 55,141                  | 51,124            | _                       | 7,739                                      |         |                        |
| 1,641             | 278,464              | 268,904              | 82,201                       | 43,071  | _            | _                       | 85,371            | 58,261                  | 9,560                                      |         |                        |
| 1,713             | 167,968              | 157,951              | 46,380                       | 24,362  | _            | 38,413                  | 41,971            | 6,825                   | 10,017                                     |         |                        |
| 1,382             | 193,882              | 183,876              | 70,895                       | 24,914  | _            | 18,934                  | 69,133            | 0,020                   | 10,006                                     |         |                        |
| 2,066             | 155,874              | 144,402              | 19,135                       | 15,710  | _            | 44,731                  | 32,563            | 32,263                  | 11,472                                     |         |                        |
| 1,447             | 149,495              | 138,646              | 35,848                       | -   | _            | 56,472                  | 46,326            | -                       | 10,849                                     |         | Jan. 2020              |
| 843               | 133,608              | 126,026              | 30,446                       | 4,420   | _            | 23,026                  | 68,134            | _                       | 7,582                                      | 7,582   | Feb.                   |
| 2,116             | 154,904              | 146,345              | 34,670                       |   | _            | ,                       | 105,235           | 6,440                   | 8,559                                      |         |                        |

|                      |                       |                    |                              |                      |                 |                |                         |                   |                         | $\longrightarrow$ |
|----------------------|-----------------------|--------------------|------------------------------|----------------------|-----------------|----------------|-------------------------|-------------------|-------------------------|-------------------|
|                      | B·C重油                 |                    |                              |                      |                 |                |                         |                   |                         |                   |
|                      | 合計                    |                    |                              |                      |                 |                |                         |                   |                         |                   |
|                      |                       | アジア                |                              |                      |                 |                |                         |                   |                         | 北アメリカ             |
| 年·期·月                | Fuel Oil<br>B•C Total | Asia               | 大韓民国<br>Republic of<br>Korea | Republic of<br>China | 香港<br>Hong Kong | タイ<br>Thailand | シンガ<br>ポール<br>Singapore | マレーシア<br>Malaysia | インド<br>ネシア<br>Indonesia | North<br>America  |
| 平成27年                | 6,169,811             | 2,064,223          | 368,339                      | 535,521              | 416,712         | 19,655         | 620,986                 | 103,010           | _                       | _                 |
| 28                   | 8,057,798             | 3,329,844          | 687,952                      | 1,427,546            | 35,006          | _              | 911,634                 | 267,706           | _                       | 33,305            |
| 29<br>30             | 6,946,576             | 2,566,813          | 377,828                      | 952,835              | 249,693         | _              | 770,314                 | 216,143           | _                       | _                 |
| 令和 1                 | 7,883,344             | 3,161,676          | 456,923                      | 1,141,541            | 275,844         | -              | 811,185                 | 476,183           | _                       | 150 551           |
| 77 171 1             | 6,964,735             | 2,257,258          | 327,861                      | 1,032,009            | 91,913          | _              | 699,774                 | 105,701           | _                       | 153,551           |
| 平成30年度               | 7,700,677             | 2,895,650          | 490,281                      | 1,178,417            | 181,752         | -              | 689,977                 | 355,223           | -                       | 120,631           |
| 令和 1                 | 7,983,849             | 3,242,967          | 612,257                      | 1,056,073            | 18,300          | _              | 1,247,300               | 291,287           | 17,750                  | 55,485            |
| 平成31年 1~ 3月          | 1,779,748             | 531,930            | 145,353                      | 235,131              | 73,613          | -              | 77,833                  | -                 | -                       | 120,631           |
| 4~ 6                 | 1,309,100             | 317,494            | 29,000                       | 192,727              | _               | _              | 95,767                  | _                 | _                       | _                 |
| 令和 1年 7~ 9           | 1,871,222             | 644,805            | 90,321                       | 361,705              | 18,300          | -              | 122,579                 | 51,900            |                         | 19,093            |
| 10~12<br>令和 2年 1~ 3月 | 2,004,665             | 763,029            | 63,187                       | 242,446              | _               | _              | 403,595                 | 53,801            | 17.750                  | 13,827            |
|                      | 2,798,862             | 1,517,639          | 429,749                      | 259,195              | _               | _              | 625,359                 | 185,586           | 17,750                  | 22,565            |
| 平成31年 1月             | 568,316               | 182,801            | 62,816                       | 82,393               | 37,592          | -              | -                       | -                 | -                       | _                 |
| 2                    | 522,109               | 138,469            | 17,966                       | 84,482               | 36,021          | _              | _                       | _                 | _                       | _                 |
| 3                    | 689,323               | 210,660            | 64,571                       | 68,256               | _               | _              | 77,833                  | _                 | _                       | 120,631           |
| 4<br>令和 1年 5         | 425,966               | 88,946             | 10,000                       | 41,218               | _               | _              | 37,728                  | _                 | _                       | _                 |
| 77和1平 5              | 421,426               | 86,900             | 10,000                       | 76,900               | _               | _              |                         | _                 | _                       | _                 |
| 7                    | 461,708<br>562,749    | 141,648<br>146,364 | 9,000<br>38,920              | 74,609<br>75,344     | 18,300          | _              | 58,039<br>13,800        | _                 | _                       | _                 |
| 8                    | 642,538               | 245,269            | 41,021                       | 185,948              | 10,300          | _              | 13,600                  | 18,300            | _                       | _                 |
| 9                    | 665,935               | 253,172            | 10,380                       | 100,413              | _               | _              | 108,779                 | 33,600            | _                       | 19,093            |
| 10                   | 588,100               | 185,659            | 10,550                       | 100,413              | _               | _              | 65,437                  | 11,001            | _                       | 13,827            |
| 11                   | 629,284               | 198,912            | 33,977                       | 99,236               | _               | _              | 65,699                  | -                 | _                       | - 10,021          |
| 12                   | 787,281               | 378,458            | 29,210                       | 33,989               | _               | _              | 272,459                 | 42,800            | _                       | _                 |
| 令和 2年 1月             | 720,929               | 304,363            | 109,649                      | 97,679               | _               | -              | 33,525                  | 63,510            | -                       | -                 |
| 2                    | 1,022,653             | 628,375            | 158,193                      | 97,056               | _               | _              | 310,976                 | 44,400            | 17,750                  | 22,565            |
| 3                    | 1,055,280             | 584,901            | 161,907                      | 64,460               | _               | _              | 280,858                 | 77,676            | _                       |                   |

|                |                  |                 |                  |                   |                         |                   |                      |                         |                  | $\longrightarrow$ |
|----------------|------------------|-----------------|------------------|-------------------|-------------------------|-------------------|----------------------|-------------------------|------------------|-------------------|
|                | 潤滑油(つ            | づき)             |                  |                   |                         |                   |                      |                         |                  | _                 |
|                | アジア(つつ           | づき)             |                  |                   |                         |                   |                      |                         |                  |                   |
| 年•期•月          |                  | 1               |                  |                   |                         |                   |                      |                         |                  |                   |
|                | モンゴル<br>Mongolia | 香港<br>Hong Kong | ベトナム<br>Viet Nam | タイ<br>Thailand    | シンガ<br>ポール<br>Singapore | マレーシア<br>Malaysia | フィリピン<br>Philippines | インド<br>ネシア<br>Indonesia | ミャンマー<br>Myanmar | インド<br>India      |
| 平成27年          | 96               |                 | 9,197            | 51,531            | 373,365                 | 8,146             | 4,099                | 7,363                   | 9                | 2,985             |
| 28<br>29       | 81               |                 | 16,463           | 65,493            | 481,886                 | 14,577            | 2,009                | 8,189                   | 7                | 2,285             |
| 30             | 139<br>97        |                 | 33,355<br>55,655 | 89,367<br>104,925 | 219,357<br>349,856      | 16,777<br>17,929  | 6,105<br>1,854       | 9,204<br>9,839          | 12<br>164        | 2,718<br>3,120    |
| 令和 1           | 103              |                 | 20,499           | 67,022            | 372,238                 | 12,606            | 3,757                | 9,839                   | 104              | 2,824             |
|                |                  | ,               | ŕ                |                   | *                       | *                 | •                    | ŕ                       |                  |                   |
| 平成30年度<br>令和 1 | 119              |                 | 49,131           | 96,640            | 339,323                 | 17,546            | 3,877                | 10,173                  | 170              | 2,910             |
| TI NA II       | 77               | 2,836           | 23,610           | 66,166            | 394,632                 | 12,143            | 2,424                | 8,837                   | _                | 3,254             |
| 平成31年 1~ 3月    | 38               | 61              | 6,304            | 15,884            | 58,695                  | 3,825             | 2,512                | 2,379                   | 6                | 576               |
| 4~ 6           | 18               |                 | 3,173            | 14,922            | 104,967                 | 3,060             | 1,120                | 2,130                   | -                | 836               |
| 令和 1年 7~ 9     | 7                | -,              | 6,324            | 18,937            | 107,744                 | 3,042             | 45                   | 2,263                   | _                | 892               |
| 10~12          | 40               |                 | 4,698            | 17,279            | 100,832                 | 2,679             | 80                   | 2,258                   | _                | 520               |
| 令和 2年 1~ 3月    | 12               | 571             | 9,415            | 15,028            | 81,089                  | 3,362             | 1,179                | 2,186                   | _                | 1,006             |
| 平成31年 1月       | 10               | 13              | 2,441            | 2,006             | 16,666                  | 995               | 2,221                | 601                     | 6                | 158               |
| 2              | 13               |                 | 3,577            | 9,081             | 17,446                  | 873               | 116                  | 936                     | _                | 162               |
| 3              | 15               |                 | 286              | 4,797             | 24,583                  | 1,957             | 175                  | 842                     | -                | 256               |
| 4              | 7                |                 | 1,015            | 6,552             | 36,375                  | 918               | 16                   | 881                     | _                | 274               |
| 令和 1年 5        | 7                |                 | 535              | 3,234             | 43,721                  | 1,205             | 1,104                | 575                     | _                | 244               |
| 6<br>7         | 4                |                 | 1,623            | 5,136             | 24,871                  | 937               | -                    | 674                     | _                | 318               |
| 8              | 3                |                 | 2,278            | 6,565             | 25,042                  | 565               | 1                    | 733                     | _                | 207<br>375        |
| 9              | 1 3              |                 | 2,133<br>1,913   | 4,432             | 33,501                  | 1,805<br>672      | 26<br>18             | 822<br>708              | _                | 310               |
| 10             | 4                |                 | 318              | 7,940<br>7,326    | 49,201<br>28,309        | 1,223             | 42                   | 828                     | _                | 142               |
| 11             | 18               |                 | 3,990            | 6,518             | 41,364                  | 433               | 6                    | 638                     | _                | 197               |
| 12             | 18               |                 | 390              | 3,435             | 31,159                  | 1,023             | 32                   | 792                     | _                | 181               |
| 令和 2年 1月       | 5                |                 | 3,829            | 7,413             | 15,042                  | 1,211             | 20                   | 777                     | _                | 409               |
| 2              | 5                |                 | 4,157            | 5,163             | 37,822                  | 1,000             | 1,117                | 911                     | _                | 346               |
| 3              | 2                |                 | 1,429            | 2,452             | 28,225                  | 1,151             | 42                   | 498                     | _                | 251               |

(単位:kl, アスファルト以降:t/Unit:kl, from Asphalt onward is ton) 潤滑油 合計 米軍及び 大洋州 アジア ボンド Year, Quarter アメリカ 中華人民 Lubricating The 合衆国 オースト 大韓民国 共和国 & Month フィジー U.S.Armed ボンド Oil Total 台湾 ラリア United Oceania Asia Republic of People's Fiji Forces & Bonded Oil Taiwan Republic of States of Australia Korea Bonded Oil America China 4,105,588 4,105,588 867,026 816,338 155,105 56,824 C.Y. 2015 143,336 67,295 C.Y. 2016 4,694,649 33,305 4,694,649 1,053,599 1,007,073 176,650 170,205 15,885 4,363,878 175,225 55,728 C.Y. 2017 15,885 4,363,878 800,803 754,159 136,552 4,721,668 4,721,668 981,798 935,247 149,188 181,351 54,560 C.Y. 2018 153,551 10,241 10,241 4,543,685 4,543,685 839,240 795,062 114,636 150,822 38,220 C.Y. 2019 52,866 F.Y. 2018 4,684,396 4,684,396 934,584 888,974 141,335 171,645 120,631 55,485 10,241 10,241 4,675,156 4,675,156 843,884 799,239 116,674 133,218 34,891 F.Y. 2019 1,127,187 1,127,187 178,413 167,632 26,349 40,595 9,805 Q1 2019 120,631 \_ 10,026 Q2 991,606 991,606 219,157 209,624 27,708 41,520 19,093 1,207,324 1,207,324 219,732 208,440 28,786 31,540 7,662 Q3 10,727 Q4 13,827 10,241 10,241 1,217,568 1,217,568 221,938 209,366 31,793 37,167 22,565 1,258,658 171,809 22,991 6,476 Q1 2020 1,258,658 183,057 28,387 385,515 49,583 45,734 10,227 1,141 Jan. 2019 385,515 9.149 \_ 66,036 16,179 5,239 Feb. 3,425 Mar. 383,640 383,640 63,073 9,097 358,032 120,631 62,794 358,032 58,825 8,103 14,189 \_ 337,020 337,020 85,120 82,003 8,730 23,277 3,899 Apr. 334,526 334,526 74,452 71,708 11,905 5,845 3,271 May \_ 320,060 320,060 59,585 55,913 7,073 12,398 2,856 Jun. \_ 416,385 67,775 64,031 11,725 11,160 5,728 Jul. 416,385 397,269 397,269 66,585 63,203 1,018 Aug. 11,106 7,932 19,093 393,670 393,670 85,372 81,206 5,955 12,448 916 Sep. 388,614 1,642 Oct. 61,619 9.538 11,049 13,827 388,614 68,182 3,440 Nov. 430,372 430,372 82,728 79,966 10,036 13,294 10,241 10,241 398,582 398,582 71,028 67,781 12,219 12,824 5,645 Dec. 1,242 Jan. 2020 416,566 416,566 56,40051,847 10,359 10,988 22,565 371,713 371,713 70,333 66,877 6,925 7,874 1,522 Feb. 470,379 470,379 56,324 53,085 11,103 4,129 3,712 Mar.

|                   |                           |                  |                                |                 |               |              |                 |                 |   |                      | Year,              |
|-------------------|---------------------------|------------------|--------------------------------|-----------------|---------------|--------------|-----------------|-----------------|---|----------------------|--------------------|
| パキスタン<br>Pakistan | バングラ<br>デシュ<br>Bangladesh | バーレーン<br>Bahrain | サウジ<br>アラビア<br>Saudi<br>Arabia | クウェート<br>Kuwait | カタール<br>Qatar | オマーン<br>Oman | イスラエル<br>Israel | レバノン<br>Lebanon | アラブ首長国<br>連邦<br>United Arab<br>Emirates | カザフスタン<br>Kazakhstan | Quarter<br>& Month |
| 7                 | 48                        | -                | 8                              | _               | 16            | _            | _               | _               | 360                                     | 28                   | C.Y. 2015          |
| 2                 | _                         | 12               | 9                              | 30              | _             | _            | 3               | _               | 162                                     |                      | C.Y. 2016          |
| _                 | 3                         | 16               | _                              | _               | 1             | 3            | 1               | 1               | 2,459                                   |                      | C.Y. 2017          |
| _                 | 48                        | 16               | 3                              | 24              | -             | -            | 3               | 1               | 760                                     |                      | C.Y. 2018          |
| 1                 | 32                        | 6                | 13                             | _               | _             | _            | 6               | _               | 659                                     | 256                  | C.Y. 2019          |
| _                 | 56                        | 21               | 3                              | 24              | _             | _            | 2               | 1               | 1,182                                   | 128                  | F.Y. 2018          |
| 1                 | -                         | 1                | 13                             | _               | _             | _            | 6               | _               | 264                                     |                      | F.Y. 2019          |
|                   | 0.0                       | _                |                                |                 |               |              |                 |                 |   |                      |                    |
| -                 | 32                        | 5                | -                              | _               | _             | _            | 1               | _               | 437                                     |                      | Q1 2019            |
| 1                 | _                         | _                | 3 2                            | _               | _             | _            | 2 2             | _               | 55<br>84                                |                      | Q2                 |
| _                 | _                         |                  | 8                              | _               | _             | _            | ۷ 1             | _               | 83                                      |                      | Q3                 |
| _                 | _                         | 1                | 0 _                            | _               | _             | _            | 1               | _               | 42                                      |                      | Q4<br>Q1 2020      |
|                   |                           |                  |                                |                 |               |              | 1               |                 | 42                                      |                      |                    |
| -                 | -                         | _                | _                              | _               | -             | -            | -               | -               | 68                                      |                      | Jan. 2019          |
| _                 | 16                        | _                | -                              | _               | _             | _            | 1               | _               | 208                                     | 96                   | Feb.               |
| _                 | 16                        | 5                | _                              | _               | _             | _            | _               | _               | 161                                     | -                    | Mar.               |
| _                 | _                         | _                | _                              | _               | _             | _            | _               | _               | 25                                      |                      | Apr.               |
| 1                 | _                         | _                | _                              | _               | _             | _            | 1               | -               | 27                                      | _                    | May                |
| _                 | _                         | _                | 3                              | _               | _             | _            | 1               | _               | 3                                       | -                    | Jun.               |
| _                 | _                         | _                | -                              | _               | _             | _            | 1               | -               | 7                                       | _                    | Jul.               |
| _                 | _                         | _                | 1                              | _               | _             | _            | _               | -               | 18                                      | _                    | Aug.               |
| _                 | _                         | _                | 1                              | _               | _             | _            | 1               | -               | 59                                      |                      | Sep.               |
| _                 | _                         | _                | 8                              | _               | _             | _            | 1               | _               | 20                                      |                      | Oct.               |
| _                 | _                         | _                | -                              | _               | _             | _            | -               | _               | 1                                       | -                    | Nov.               |
| _                 | _                         | 1                | -                              | _               | _             | _            | -               | _               | 62                                      | _                    | Dec.               |
| _                 | _                         | _                | _                              | _               | _             | _            | _               | _               | 9                                       | _                    | Jan. 2020          |
| _                 | _                         | _                | _                              | _               | _             | _            | _               | _               | 21                                      | -                    | Feb.               |
|                   | _                         | _                | _                              |                 |               |              | 1               |                 | 12                                      | 64                   | Mar.               |

|             |                |                  |                            |                  |                 |                      |                         |                 |                | $\longrightarrow$ |
|-------------|----------------|------------------|----------------------------|------------------|-----------------|----------------------|-------------------------|-----------------|----------------|-------------------|
|             | 潤滑油(つ~         | づき)              |                            |                  |                 |                      |                         |                 |                |                   |
|             | アジア<br>(つづき)   | ヨーロッパ            |                            |                  |                 |                      |                         |                 |                |                   |
| 年·期·月       | キルギス<br>Kyrgyz | Europe           | アゼルバイ<br>ジャン<br>Azerbaijan | ジョージア<br>Georgia | ノルウェー<br>Norway | スウェー<br>デン<br>Sweden | 英国<br>United<br>Kingdom | ベルギー<br>Belgium | フランス<br>France | ドイツ<br>Germany    |
| 平成27年       | 6              | ,                | _                          | 13               | 16              | 460                  | 20,896                  | 783             | 86             | 1,596             |
| 28          | _              | 27,979           | _                          | -                | 16              | 552                  | 19,909                  | 1,558           | 66             | 2,161             |
| 29<br>30    | _              | 29,749           | _                          | 41               | 16              | 392                  | 21,191                  | 1,442           | 12             | 1,772             |
| 令和 1        | <br>_          | 32,485<br>33,103 | -<br>28                    | 56<br>68         | _               | 415<br>345           | 21,001<br>17,904        | 1,524<br>1,453  | 14<br>8        | 2,280<br>605      |
|             | _              | 33,103           | 40                         | 00               | _               | 545                  | 17,904                  | 1,405           | 0              | 000               |
| 平成30年度      | _              | 32,134           | _                          | 69               | _               | 391                  | 20,500                  | 1,648           | _              | 2,035             |
| 令和 1        | -              | 34,418           | 28                         | 100              | _               | 431                  | 17,617                  | 1,430           | 8              | 987               |
| 平成31年 1~ 3月 |                | 7,475            | _                          | 13               |                 | 92                   | 5,022                   | 333             | _              | 138               |
| 4~ 6        | _              | 6,769            | 14                         | 27               | _               | 115                  | 4,169                   | 303             | _              | 127               |
| 令和 1年 7~ 9  | _              | 8,804            | 14                         | 28               | _               | 69                   | 4,146                   | 468             | 6              | 186               |
| 10~12       | _              | 10,055           | -                          | _                | _               | 69                   | 4,567                   | 349             | 2              | 154               |
| 令和 2年 1~ 3月 | -              | 8,790            | -                          | 45               | -               | 178                  | 4,735                   | 310             | _              | 520               |
| 平成31年 1月    | _              | 2,745            | _                          | _                | _               | _                    | 1,988                   | 101             | _              | 61                |
| 2           | _              | 2,101            | _                          | 13               | _               | 92                   | 1,296                   | 69              | _              | 29                |
| 3           | _              | 2,629            | _                          | _                | _               | _                    | 1,738                   | 163             | _              | 48                |
| 4           | -              | 2,121            | 14                         | -                | _               | 46                   | 1,511                   | 101             | _              | 33                |
| 令和 1年 5     | -              | 1,954            | -                          | 14               | -               | 23                   | 1,237                   | 32              | -              | 77                |
| 6           | _              | 2,694            | _                          | 13               | _               | 46                   | 1,421                   | 170             | _              | 17                |
| 7           | _              | 2,872            | -                          | 28               | _               | -                    | 1,683                   | 163             | -              | 78                |
| 8           | _              | 2,545            | 14                         | _                | _               | 23                   | 1,307                   | 188             | 2              | 92                |
| 9           | _              | 3,387            | _                          | _                | _               | 46                   | 1,156                   | 117             | 4              | 16                |
| 10<br>11    | _              | 5,691            | _                          | _                | _               | -                    | 1,422                   | 78              | _              | 13                |
| 12          |                | 2,077            | _                          | _                | _               | 23                   | 1,360                   | 94<br>177       | -<br>0         | 32                |
| 令和 2年 1月    | _              | 2,287<br>3,894   | _                          | _                | _               | 46<br>23             | 1,785<br>1,723          | 177             | 2              | 109<br>189        |
| 2           |                | 2,393            | _                          | 14               | _               | 116                  | 1,723                   | 138             | _              | 113               |
| 3           | _              | 2,503            | _                          | 31               | _               | 39                   | 1,531                   | 150             | _              | 218               |

| -                   | MB M M M       | 2. )             |                  |                   |             |                 |             |                |                         | $\longrightarrow$ |
|---------------------|----------------|------------------|------------------|-------------------|-------------|-----------------|-------------|----------------|-------------------------|-------------------|
|                     | 潤滑油(つ~         | づき)<br>          |                  |                   |             |                 |             |                |                         |                   |
|                     | 北アメリカ(~        | つづき)             | 南アメリカ            |                   |             |                 |             |                |                         | アフリカ              |
| 年·期·月               | メキシコ<br>Mexico | ジャマイカ<br>Jamaica | South<br>America | コロンビア<br>Colombia | ペルー<br>Peru | ボリビア<br>Bolivia | チリ<br>Chile | ブラジル<br>Brazil | アルゼン<br>チン<br>Argentina | Africa            |
| 平成27年<br>28         | 84<br>196      | -                | 1,293<br>952     | -<br>6            | 273<br>312  | _<br>_          | -<br>5      | 748<br>621     | 272<br>8                | 3,644<br>672      |
| 29                  | 296            | -                | 1,449            | 8                 | 312         | -               | 10          | 1,006          | 113                     | 576               |
| 30                  | 429            | -                | 1,534            | 8                 | 364         | 1               | -           | 985            | 176                     | 773               |
| 令和 1                | 552            | 1                | 961              | 16                | 66          | _               | 5           | 576            | 298                     | 663               |
| 平成30年度              | 482            | -                | 1,622            | 9                 | 364         | 1               | 5           | 961            | 282                     | 649               |
| 令和 1                | 648            | 1                | 608              | 13                | 1           | _               | _           | 418            | 176                     | 783               |
| 平成31年 1~ 3月         | 114            | _                | 429              | 3                 | 65          | -               | 5           | 234            | 122                     | 112               |
| 4~ 6                | 135            | -                | 202              | 4                 | 1           | _               | _           | 117            | 80                      | 224               |
| 令和 1年 7~ 9<br>10~12 | 133            | _                | 188              | 8                 | _           | _               | _           | 84             | 96                      | 167               |
| 令和 2年 1~ 3月         | 170<br>210     | 1                | 142<br>76        | 1                 | _           | _               | _           | 141<br>76      | _                       | 160<br>232        |
| 平成31年 1月            | 11             | _                | 118              | 1                 | 26          | _               | _           | 81             | 10                      | 80                |
| 2                   | 68             | _                | 139              | 1                 | _           | _               | _           | 90             | 48                      | _                 |
| 3                   | 35             | _                | 172              | 1                 | 39          | _               | 5           | 63             | 64                      | 32                |
| 4                   | 86             | _                | 79               | 1                 | _           | _               | _           | 62             | 16                      | 80                |
| 令和 1年 5<br>6        | 17             | _                | 79               | 1                 | -           | _               | _           | 46             | 32                      | 48                |
| 7                   | 32<br>35       | _                | 44<br>73         | $\frac{2}{2}$     | 1           | _               | _           | 9<br>39        | 32<br>32                | 96<br>16          |
| 8                   | 50             | _                | 79               | 4                 | _           | _               | _           | 43             | 32                      | 117               |
| 9                   | 48             | _                | 36               | 2                 | _           | _               | _           | 2              | 32                      | 34                |
| 10                  | 44             | 1                | 48               | 1                 | _           | _               | _           | 47             | -                       | 80                |
| 11                  | 46             | _                | 17               | _                 | -           | _               | -           | 17             | _                       | 16                |
| 12                  | 80             | -                | 77               | _                 | _           | _               | -           | 77             | _                       | 64                |
| 令和 2年 1月            | 31             | -                | 13               | _                 | _           | _               | _           | 13             | _                       | 64                |
| 2                   | 134            | -                | 46               | _                 | _           | _               | -           | 46             | _                       | 96                |
| 3                   | 45             |                  | 17               |                   | _           | _               | _           | 17             | _                       | 72                |

| Year,                  |   | 北アメリカ            |                 |                  |                |               |                   |                |                   |               |               |
|------------------------|---|------------------|-----------------|------------------|----------------|---------------|-------------------|----------------|-------------------|---------------|---------------|
| Quarter<br>& Month     | アメリカ<br>合衆国<br>United<br>States of<br>America | North<br>America | モルドバ<br>Moldova | ウクライナ<br>Ukraine | ラトビア<br>Latvia | トルコ<br>Turkey | オーストリア<br>Austria | ロシア<br>Russia  | フィンランド<br>Finland | イタリア<br>Italy | スペイン<br>Spain |
| C.Y. 2015<br>C.Y. 2016 | 9,718   | 11,666<br>9,914  | 12<br>54        | 14<br>45         | -              | 1             | -                 | 3,453<br>3,599 | 16<br>-           | -             | 23<br>18      |
| C.Y. 2017              |   | 5,530            | 57              | _                | _              | _             | _                 | 4,792          | _                 | 1             | 33            |
| C.Y. 2018              |   | 4,735            | 40              | 14               | -              | 236           | 17                | 6,860          | _                 | _             | 28            |
| C.Y. 2019              | 4,295   | 4,848            | 14              | -                | 236            | 1,829         | _                 | 10,581         | 10                | _             | 22            |
| F.Y. 2018              | 4,451   | 4,933            | 54              | _                | _              | 370           | 17                | 7,028          | _                 | _             | 22            |
| F.Y. 2019              |   | 4,823            | -               | -                | 347            | 3,236         | -                 | 10,201         | 10                | -             | 23            |
| Q1 2019                | 1,094   | 1,208            | 14              | _                | _              | 139           | _                 | 1,717          | _                 | _             | 7             |
|                        | 1,151   | 1,286            | -               |                  | 58             | 139           |                   | 1,807          | _                 | _             | 10            |
| Q3                     | 1,069   | 1,202            | _               | _                | 100            | 1,466         | _                 | 2,311          | 10                | _             | _             |
|                        | 981   | 1,152            | _               | _                | 78             | 85            | _                 | 4,746          | _                 | _             | 5             |
| Q1 2020                | 973   | 1,183            | -               | -                | 111            | 1,546         | -                 | 1,337          | _                 | -             | 8             |
| Jan. 2019              | 299   | 310              | _               | _                | _              | _             | -                 | 591            | -                 | _             | 4             |
| Feb.                   |   | 361              | 14              | _                | -              | 93            | _                 | 495            | -                 | -             | _             |
| Mar.                   |   | 537              | -               | _                | -              | 46            | _                 | 631            | -                 | -             | 3             |
| Apr.                   |   | 556              | -               | _                | _              | 1             | _                 | 410            | _                 | _             | 5             |
| May                    |   | 318              | _               | _                | 15             | 46            | _                 | 510            | _                 | _             | _             |
| Jun.                   |   | 412              | _               | _                | 43             | 92            | _                 | 887            | _                 | _             | 5             |
| Jul.                   |   | 433              | _               | _                | 51             | 40            | _                 | 819            | 10                | -             | _             |
| Aug.                   |   | 411              | _               | _                | 33             | 23            | _                 | 863            | _                 | _             | _             |
| Sep.                   |   | 358              | _               | _                | 16             | 1,403         | _                 | 629            | _                 | _             | _             |
| Oct.                   |   | 462              | _               | _                | 55             | 39            | _                 | 4,079          | _                 | _             | 5             |
| Nov.<br>Dec.           |   | 281<br>409       | _               | _                | 23             | 46            | _                 | 499<br>168     | _                 | _             | _             |
| Dec.<br>Jan. 2020      |   | 409<br>293       | _               | _                | _              | 1,464         | _                 | 323            | _                 | _             | _             |
| Feb.                   |   | 523              | _               | _                | _              | 62            | _                 | 465            | _                 | _             | 4             |
| Mar.                   | 309   | 367              | _               | _                | 111            | 20            | _                 | 549            | _                 | _             | 4             |

|                       |               |                                 |           |                          |                                |  |                   | アスファルト<br>合計     |                |                              |                    |
|-----------------------|---------------|---------------------------------|-----------|--------------------------|--------------------------------|--|-------------------|------------------|----------------|------------------------------|--------------------|
|                       |               |                                 | 大洋州       |                          |                                | 米軍及び<br>ボンド                                |                   | <i></i>          | アジア            |                              | Year,              |
| アルジェ<br>リア<br>Algeria | エジプト<br>Egypt | 南アフリカ<br>共和国<br>South<br>Africa | Oceania   | オースト<br>ラリア<br>Australia | ニュージー<br>ランド<br>New<br>Zealand | The<br>U.S.Armed<br>Forces &<br>Bonded Oil | ボンド<br>Bonded Oil | Asphalt<br>Total | Asia           | 大韓民国<br>Republic of<br>Korea | Quarter<br>& Month |
| 16                    | 48            | 3,580                           | 1,669     | 1,307                    | 362                            | 5,048                                      |                   | 64,876           | 64,876         |                              | C.Y. 2015          |
| 32                    | 112           | 528                             | 1,935     | 1,582                    | 353                            | 5,074                                      | 5,074             | 95,911           | 95,911         |                              | C.Y. 2016          |
|                       | 80            | 496                             | 1,982     | 1,601                    | 381                            | 7,358                                      |                   | 79,259           | 79,259         |                              | C.Y. 2017          |
| _                     | 58<br>12      | 715<br>651                      | 1,196     | 722<br>718               | 474<br>476                     |  | 5,828             | 86,688           | 86,688         |                              | C.Y. 2018          |
| _                     | 12            | 160                             | 1,194     | 718                      | 476                            | 3,409                                      | 3,409             | 59,956           | 59,956         | _                            | C.Y. 2019          |
| _                     | 14            | 635                             | 1,142     | 723                      | 419                            | 5,130                                      | 5,130             | 86,692           | 86,692         | _                            | F.Y. 2018          |
| _                     | 16            | 767                             | 1,237     | 778                      | 459                            | 2,776                                      | 2,776             | 53,950           | 53,950         | _                            | F.Y. 2019          |
| _                     | _             | 112                             | 325       | 228                      | 97                             | 1,232                                      | 1,232             | 12,006           | 12,006         | _                            | Q1 2019            |
| _                     | _             | 224                             | 275       | 139                      | 136                            | 777  | 777               | 8,950            | 8,950          |                              | Q1 2013<br>Q2      |
| _                     | 12            | 155                             | 339       | 208                      | 131                            | 592  | 592               | 9,000            | 9,000          |                              | Q3                 |
| _                     | -             | 160                             | 255       | 143                      | 112                            |  |                   | 30,000           | 30,000         |                              | Q4                 |
| _                     | 4             | 228                             | 368       | 288                      | 80                             |  |                   | 6,000            | 6,000          | _                            | Q1 2020            |
|                       |               |                                 |           |                          |                                |  |                   | ,                | ,              |                              |                    |
| _                     | _             | 80                              | 178       | 138                      | 40                             | 418  |                   | _                | _              | _                            | Jan. 2019          |
| _                     | _             | -                               | 22        | 22                       | -                              | 340  |                   | -                | -              | _                            | Feb.               |
| _                     | _             | 32                              | 125       | 68                       | 57                             | 474  | 474               | 12,006           | 12,006         | _                            | Mar.               |
| _                     | _             | 80<br>48                        | 119<br>86 | 79<br>38                 | 40<br>48                       | 162<br>259                                 |                   | 2,950            | 2,950          | _                            | Apr.               |
| <del>-</del>          | _             | 48<br>96                        | 70        | 38<br>22                 | 48<br>48                       | 259<br>356                                 |                   | 6,000            | 2,950<br>6,000 |                              | May<br>Jun.        |
| _                     | _             | 16                              | 99        | 51                       | 48<br>48                       | 251  | 251               | 5,999            | 5,999          |                              | Jun.<br>Jul.       |
| _                     | 12            | 105                             | 72        | 40                       | 32                             |  |                   | 5,999            | 5,999          | _                            | Aug.               |
| _                     | 12            | 34                              | 168       | 117                      | 51                             | 183  |                   | 3,001            | 3,001          | _                            | Sep.               |
| _                     | _             | 80                              | 111       | 75                       | 36                             | 171  | 171               | 9,000            | 9,000          |                              | Oct.               |
| _                     | _             | 16                              | 63        | 23                       | 40                             | 308  | 308               | 6,000            | 6,000          |                              | Nov.               |
| _                     | _             | 64                              | 81        | 45                       | 36                             | 329  | 329               | 15,000           | 15,000         |                              | Dec.               |
| _                     | _             | 64                              | 114       | 82                       | 32                             | 175  |                   | 6,000            | 6,000          |                              | Jan. 2020          |
| _                     | _             | 96                              | 104       | 104                      | -                              | 294  |                   | -,               | -,,,,,,        | _                            | Feb.               |
| -                     | 4             | 68                              | 150       | 102                      | 48                             | 130  |                   | _                | _              | _                            | Mar.               |

|              |   |              |                 |                         |                 |            |                              |   |              | $\longrightarrow$ |
|--------------|---|--------------|-----------------|-------------------------|-----------------|------------|------------------------------|---|--------------|-------------------|
|              | アスファルト(   | (つづき)        |                 |                         | グリース<br>合計      |            |                              |   |              |                   |
|              | アジア(つづ  | き)           |                 |                         |                 | アジア        |                              |   |              |                   |
| 年・期・月        | 中華人民<br>共和国<br>People's<br>Republic of<br>China | 台湾<br>Taiwan | 香港<br>Hong Kong | シンガ<br>ポール<br>Singapore | Grease<br>Total | Asia       | 大韓民国<br>Republic of<br>Korea | 中華人民<br>共和国<br>People's<br>Republic of<br>China | 台湾<br>Taiwan | ベトナム<br>Viet Nam  |
| 平成27年        | 6,998   | 21,175       |                 | 19,508                  | 897             | 795        |                              | 215   | 72           | 15                |
| 28           | 85,916  | 1,001        | 2,997           | _                       | 1,018           | 911        | 55                           | 211   | 51           | 67                |
| 29<br>30     | 76,305  | 2,954        |                 | - 20.040                | 1,098           | 996        | 67                           | 293   | 78           | 80                |
| 令和 1         | 38,848<br>53,953                                | 3,000        | 2,890           | 32,948<br>6,003         | 841<br>923      | 758<br>873 | 52<br>40                     | 232<br>329                                      | 37<br>10     | 12<br>26          |
|              | · ·   |              |                 | ŕ                       |                 |            |                              |   |              | 20                |
| 平成30年度       | 41,851  | 3,000        | 2,890           | 38,951                  | 813             | 739        | 49                           | 200   | 32           | 19                |
| 令和 1         | 53,950  | _            | _               | _                       | 863             | 813        | 43                           | 314   | 10           | 31                |
| 平成31年 1~ 3月  | 6,003   |              | _               | 6,003                   | 222             | 209        | 7                            | 77  | 2            | 7                 |
| $4\sim$ 6    | 8,950   | -            | _               | _                       | 198             | 186        | 14                           | 65  | 1            | 7                 |
| 令和 1年 7~ 9   | 9,000   | -            | -               | _                       | 260             | 247        | 15                           | 88  | 5            | 2                 |
| 10~12        | 30,000  | -            | _               | _                       | 243             | 231        | 4                            | 99  | 2            | 10                |
| 令和 2年 1~ 3月  | 6,000   | -            | -               | -                       | 162             | 149        | 10                           | 62  | 2            | 12                |
| 平成31年 1月     | _   | _            | _               | _                       | 42              | 38         | 3                            | 7   | 1            | _                 |
| 2            | _   | -            | _               | _                       | 66              | 63         | _                            | 16  | _            | 7                 |
| 3            | 6,003   | -            | -               | 6,003                   | 114             | 108        | 4                            | 54  | 1            | -                 |
| 4            |   | _            | _               | _                       | 63              | 58         | 7                            | 12  | -            | 2                 |
| 令和 1年 5<br>6 | 2,950   | _            | _               | _                       | 63              | 60         | 4                            | 14  | 1            | 1                 |
| 7            | 6,000   | _            | _               | _                       | 72<br>96        | 68<br>93   | 3<br>7                       | 39<br>45  | 2            | 4 2               |
| 8            | 5,999   | _            | _               | _                       | 61              | 93<br>54   | 8                            | 45<br>25  | 1            | _                 |
| 9            | 3,001   | _            | _               | _                       | 103             | 100        | -                            | 18  | 2            | _                 |
| 10           | 9,000   | _            | _               | _                       | 73              | 67         | _                            | 13  | 1            | 3                 |
| 11           | 6,000   | -            | -               | _                       | 104             | 100        | 4                            | 63  | 1            | 2                 |
| 12           | 15,000  |              | _               | _                       | 66              | 64         | -                            | 23  | -            | 5                 |
| 令和 2年 1月     | 6,000   |              | -               | _                       | 54              | 49         | 2                            | 20  | 1            | -                 |
| 2            | -   | -            | _               | _                       | 55              | 52         | 4                            | 25  | 1            | 8                 |
| 3            | _   |              |                 |                         | 53              | 48         | 4                            | 17  |              | 4                 |

|                    |                  |               |   |                |                  |                |          |                          |  | $\longrightarrow$ |
|--------------------|------------------|---------------|---|----------------|------------------|----------------|----------|--------------------------|--|-------------------|
|                    | グリース(つ~          | づき)           |   |                |                  |                |          |                          |  |                   |
|                    | 北アメリカ            |               |   |                | 南アメリカ            |                | 大洋州      |                          | 米軍及び<br>ボンド                                |                   |
| 年·期·月              | North<br>America | カナダ<br>Canada | アメリカ<br>合衆国<br>United<br>States of<br>America | メキシコ<br>Mexico | South<br>America | ブラジル<br>Brazil | Oceania  | オースト<br>ラリア<br>Australia | The<br>U.S.Armed<br>Forces &<br>Bonded Oil | ボンド<br>Bonded Oil |
| 平成27年<br>28        | 14<br>24         | -<br>3        | 14<br>21                                      | _              | 1 –              | 1 –            | 12<br>13 | 12<br>13                 |  | 57<br>47          |
| 29                 | 31               | 12            | 18  | 1              | 1                | 1              | - 13     | -                        | 46   | 46                |
| 30                 | 17               | _             | 16  | 1              | 3                | 3              | _        | -                        | 13   | 13                |
| 令和 1               | 15               | _             | 15  | _              | -                | _              | -        | _                        | _  | _                 |
| 平成30年度<br>令和 1     | 18<br>12         | -<br>-        | 18<br>12                                      | _<br>_         | 2 -              | 2 -            | -<br>-   |                          | 5  | 5 –               |
| 平成31年 1~ 3月        | 5                | _             | 5   | _              | _                | _              | _        | -                        | _  | -                 |
| 4~ 6<br>令和 1年 7~ 9 | 3                |               | 3   | -              | -                | -              | -        | -                        | -  | -                 |
| 10~12              | 1 6              | _             | 6   | _              |                  | _              | _        | _                        | _  | _                 |
| 令和 2年 1~ 3月        | 2                | _             | 2   | _              | _                | -              | _        | -                        | -  | -                 |
| 平成31年 1月           | 2                | _             | 2   | _              | -                | -              | _        |                          |  | -                 |
| 2                  | 1                | -             | 1   | -              | -                | -              | -        | -                        | -  | -                 |
| 3<br>4             | 2                |               | 2   | _              |                  | _              | _        | _                        | _  | _                 |
| 令和 1年 5            | 1                | _             | 1   | _              | _                | _              | _        | _                        | _  | _                 |
| 6                  | 2                |               | 2   | -              |                  | _              | -        | -                        | -  | -                 |
| 8                  | - 1              | _             | -<br>1  | _              | _                | _              | _        | _                        | _  | _                 |
| 9                  | _                | _             | -   | _              | _                | _              | _        | _                        | _  | _                 |
| 10                 | 4                | -             | 4   | -              | -                | _              | _        | -                        | -  | -                 |
| 11<br>12           | 1                | _             | 1   | -              | -                | _              | _        | _                        | -  | -                 |
| 令和 2年 1月           | 1                | _             | 1   | _              | _                | _              | _        | _                        | _  | _                 |
| 2                  | 1                | -             | 1   | -              | -                | -              | -        | -                        | -  | -                 |
| 3                  | -                | _             | _   | _              | _                | _              | _        | _                        | _  |                   |

|                                 |                             |                         |                       |                                 | (+ 1.1                       | XI, / /// //               | 112014-17                  | JIIII.KI, IIOI    | n Asphart on     | waru is toli)         |   |
|---------------------------------|-----------------------------|-------------------------|-----------------------|---------------------------------|------------------------------|----------------------------|----------------------------|-------------------|------------------|-----------------------|---|
|                                 |                             |                         |                       |                                 |                              | ヨーロッパ                      |                            |                   |                  |                       | Year,   |
| タイ<br>Thailand                  | シンガ<br>ポール<br>Singapore     | マレーシア<br>Malaysia       | フィリピン<br>Philippines  | インド<br>ネシア<br>Indonesia         | インド<br>India                 | Europe                     | 英国<br>United<br>Kingdom    | ドイツ<br>Germany    | ロシア<br>Russia    | ハンガリー<br>Hungary      | Quarter<br>& Month  |
| 146<br>256<br>208<br>158<br>107 | 108<br>58<br>35<br>41<br>36 | 2<br>16<br>25<br>3<br>3 | 5<br>2<br>-           | 59<br>111<br>103<br>132<br>214  | 81<br>81<br>105<br>91<br>108 | 18<br>23<br>24<br>50<br>35 | 9<br>9<br>11<br>25<br>34   | 4<br>8<br>6<br>18 | 5<br>6<br>7<br>7 | -<br>-<br>-<br>-<br>1 | C.Y. 2015<br>C.Y. 2016<br>C.Y. 2017<br>C.Y. 2018<br>C.Y. 2019 |
| 147<br>90                       | 41<br>21                    | 4 2                     |                       | 165<br>201                      | 82<br>97                     | 49<br>38                   | 31<br>37                   | 12                | 6 -              | -<br>1                | F.Y. 2018<br>F.Y. 2019  |
| 29<br>25<br>29<br>24<br>12      | 15<br>3<br>12<br>6          | 1<br>-<br>1<br>1        | -<br>-<br>-<br>-<br>4 | 53<br>57<br>51<br>53<br>40      | 18<br>14<br>44<br>32<br>7    | 8<br>9<br>12<br>6<br>11    | 8<br>9<br>12<br>5          | -<br>-<br>-<br>-  | -<br>-<br>-<br>- | -<br>-<br>-<br>1      | Q1 2019<br>Q2<br>Q3<br>Q4<br>Q1 2020                          |
| 7<br>10<br>12<br>13<br>3        | -<br>7<br>8<br>-<br>3       | 1<br>-<br>-<br>-        | -<br>-<br>-           | 6<br>21<br>26<br>21<br>23       | 13<br>2<br>3<br>3<br>11      | 2<br>2<br>4<br>5           | 2<br>2<br>4<br>5<br>2      | -<br>-<br>-       | -<br>-<br>-      | -<br>-<br>-<br>-      | Jan. 2019<br>Feb.<br>Mar.<br>Apr.<br>May                      |
| 9<br>15<br>5<br>9               | 2<br>8<br>2                 | -<br>1<br>-             | -<br>-<br>-<br>-      | 13<br>12<br>6<br>33             | 7<br>1<br>36<br>8            | 2<br>3<br>6<br>3           | 2<br>3<br>6<br>3           | -<br>-<br>-       | -<br>-<br>-      | -<br>-<br>-           | Jun.<br>Jul.<br>Aug.<br>Sep.                                  |
| 12<br>5<br>7<br>2<br>1<br>9     | 3<br>3<br>-<br>-<br>-       | -<br>1<br>-<br>-<br>-   | -<br>-<br>-<br>4      | 27<br>16<br>10<br>18<br>8<br>14 | 8<br>5<br>19<br>6<br>1       | 2<br>3<br>1<br>4<br>2<br>5 | 2<br>2<br>1<br>4<br>2<br>5 | -<br>-<br>-<br>-  | -<br>-<br>-<br>- | -<br>-<br>-           | Oct.<br>Nov.<br>Dec.<br>Jan. 2020<br>Feb.<br>Mar.             |

| パラフィン<br>合計           |        |                              |   |              |                 |                  |                |                         |                   |                      |                    |
|-----------------------|--------|------------------------------|---|--------------|-----------------|------------------|----------------|-------------------------|-------------------|----------------------|--------------------|
|                       | アジア    |                              |   |              |                 |                  |                |                         |                   |                      | Year,              |
| Paraffin<br>Wax Total | Asia   | 大韓民国<br>Republic of<br>Korea | 中華人民<br>共和国<br>People's<br>Republic of<br>China | 台湾<br>Taiwan | 香港<br>Hong Kong | ベトナム<br>Viet Nam | タイ<br>Thailand | シンガ<br>ポール<br>Singapore | マレーシア<br>Malaysia | フィリピン<br>Philippines | Quarter<br>& Month |
| 36,351                | 12,129 | 2,551                        | 1,140   | 2,895        | 17              | 517              | 2,751          | 131                     | 3                 |                      | C.Y. 2015          |
| 35,805                | 12,547 | 2,857                        | 1,209   | 3,114        | 18              | 548              | 2,642          | 117                     | 3                 |                      | C.Y. 2016          |
| 44,515                | 14,997 | 2,734                        | 1,558   | 2,553        | 6               | 495              | 5,510          | 60                      | 6                 |                      | C.Y. 2017          |
| 38,725                | 16,728 | 2,368                        | 1,724   | 3,245        | 11              | 396              | 6,561          | 77                      | 5                 |                      | C.Y. 2018          |
| 36,055                | 15,105 | 2,099                        | 1,840   | 2,731        | 16              | 123              | 5,907          | 36                      | 4                 | 138                  | C.Y. 2019          |
| 37,780                | 15,496 | 2,281                        | 1,745   | 3,291        | _               | 374              | 5,591          | 49                      | 8                 | 117                  | F.Y. 2018          |
| 34,932                | 16,150 | 2,119                        | 1,757   | 2,637        | 23              | 100              | 7,019          | 25                      | 18                | 154                  | F.Y. 2019          |
| 7,707                 | 3,131  | 518                          | 452   | 737          | _               | 71               | 1,042          | 12                      | 4                 | 41                   | Q1 2019            |
| 10,579                | 4,513  | 584                          | 457   | 629          | 6               | 48               | 1,822          | 13                      | _                 |                      | Q2                 |
| 8,791                 | 4,229  | 551                          | 450   | 551          | -               | _                | 1,919          | -                       | _                 |                      | Q3                 |
| 8,978                 | 3,232  | 446                          | 481   | 814          | 10              | 4                | 1,124          | 11                      | _                 | 24                   | Q4                 |
| 6,584                 | 4,176  | 538                          | 369   | 643          | 7               | 48               | 2,154          | 1                       | 18                | 57                   | Q1 2020            |
| 1,225                 | 710    | 172                          | 109   | 62           | _               | 45               | 247            | 12                      | 3                 | 16                   | Jan. 2019          |
| 4,130                 | 1,062  | 115                          | 108   | 202          | _               | 26               | 445            | _                       | 1                 | 25                   | Feb.               |
| 2,352                 | 1,359  | 231                          | 235   | 473          | -               | _                | 350            | -                       | _                 | _                    | Mar.               |
| 2,660                 | 1,379  | 202                          | 205   | 130          | 6               | 22               | 596            | 1                       | _                 | 16                   | Apr.               |
| 5,707                 | 1,602  | 175                          | 133   | 294          | -               | 22               | 667            | -                       | -                 | -                    | May                |
| 2,212                 | 1,532  | 207                          | 119   | 205          | _               | 4                | 559            | 12                      | _                 | 16                   | Jun.               |
| 1,777                 | 1,350  | 188                          | 171   | 225          | _               | _                | 573            | _                       | _                 | _                    | Jul.               |
| 1,934                 | 1,528  | 259                          | 169   | 191          | _               | _                | 479            | _                       | _                 | _                    | Aug.               |
| 5,080                 | 1,351  | 104                          | 110   | 135          | -               | -                | 867            | _                       | _                 |                      | Sep.               |
| 1,871                 | 864    | 185                          | 209   | 134          | 6               | 4                | 155            | _                       | _                 |                      | Oct.               |
| 1,827                 | 1,307  | 140                          | 105   | 489          | -               | _                | 519            | _                       | _                 | 12                   | Nov.               |
| 5,280                 | 1,061  | 121                          | 167   | 191          | 4               | -                | 450            | 11                      | -                 | -                    | Dec.               |
| 1,848                 | 1,322  | 120                          | 84  | 35           | - 7             | 26               | 938            | _                       | 17                | 41                   | Jan. 2020          |
| 2,565<br>2,171        | 1,508  | 159<br>259                   | 153<br>132                                      | 382<br>226   | 7               | 22               | 638<br>578     | - 1                     | 1                 | 1.6                  | Feb.               |
| 4,171                 | 1,346  | 259                          | 132   | 226          |                 |                  | 5/8            | 1                       |                   | 16                   | Mar.               |

|   | _                               |                                     |                            |                                 |                           |                         |                                       |                         |                       | $\longrightarrow$         |
|---|---------------------------------|-------------------------------------|----------------------------|---------------------------------|---------------------------|-------------------------|---------------------------------------|-------------------------|-----------------------|---------------------------|
|   | パラフィン(~                         | つづき)                                |                            |                                 |                           |                         |                                       |                         |                       |                           |
|   | アジア(つづ                          | iき)                                 |                            |                                 |                           |                         | ヨーロッパ                                 |                         |                       |                           |
| 年·期·月   | インド<br>ネシア<br>Indonesia         | インド<br>India                        | パキスタン<br>Pakistan          | スリランカ<br>Sri Lanka              | バングラ<br>デシュ<br>Bangladesh | バーレーン<br>Bahrain        | Europe                                | 英国<br>United<br>Kingdom | アイルランド<br>Ireland     | オランダ<br>Netherlands       |
| 平成27年<br>28<br>29<br>30<br>令和 1   | 443<br>339<br>350<br>387<br>376 | 877<br>752<br>870<br>1,123<br>1,140 | 17<br>35                   | 614<br>742<br>692<br>544<br>580 | 5<br>5<br>4<br>8<br>10    | 2<br>12<br>8<br>8<br>16 |                                       | -<br>3<br>2<br>3<br>3   | -<br>-<br>-<br>5<br>2 | -<br>12<br>36<br>18<br>18 |
| 平成30年度<br>令和 1  | 382<br>313                      | 1,101<br>1,193                      | 108<br>82                  | 433<br>684                      | 8<br>10                   | 8<br>16                 | 2,431<br>3,388                        | 3 3                     | 4 6                   | 18<br>18                  |
| 平成31年 $1\sim 3$ 月<br>$4\sim 6$<br>令和 1年 $7\sim 9$<br>$10\sim 12$<br>令和 2年 $1\sim 3$ 月 | 85<br>123<br>67<br>101<br>22    | 37<br>572<br>444<br>87<br>90        | 36<br>18<br>17<br>18<br>29 | 96<br>199<br>181<br>104<br>200  | -<br>2<br>8<br>-<br>-     | -<br>8<br>-<br>8        | 1,115<br>1,167<br>405<br>1,094<br>722 | 1<br>1<br>-<br>1<br>1   | -<br>2<br>-<br>4      | -<br>-<br>-<br>18         |
| 平成31年 1月<br>2<br>3<br>4<br>令和 1年 5  | 17<br>34<br>34<br>67            | 1<br>36<br>-<br>63                  | 18<br>-                    | 26<br>52<br>18<br>69            | -<br>-<br>-<br>2          | -<br>-<br>-             | 195<br>567<br>353<br>475              | 1<br>-<br>-<br>-        | -<br>-<br>-           | -<br>-<br>-               |
| 6<br>7<br>8<br>9  | 56<br>6<br>49<br>12             | 224<br>285<br>111<br>286<br>47      | -<br>-<br>17               | 69<br>61<br>69<br>95<br>17      | -<br>7<br>-<br>1          | -<br>8<br>-<br>-        | 453<br>239<br>149<br>85<br>171        | 1<br>-<br>-<br>-        | -<br>-<br>-<br>2      | -<br>-<br>-<br>-          |
| 10<br>11<br>12<br>令和 2年 1月  | 45<br>-<br>56<br>-              | 53<br>16<br>18<br>18                | -<br>17                    | 43<br>26<br>35<br>26            | -<br>-<br>-               | -<br>-<br>8<br>-        | 580<br>205<br>309<br>176              | 1<br>-<br>-<br>1        | -<br>-<br>-<br>4      | 18<br>-<br>-<br>-         |
| 2 3   | 11<br>11                        | 36<br>36                            | 12<br>-                    | 87<br>87                        | _<br>                     | _<br>                   | 337<br>209                            | _<br>                   | _<br>                 | _<br>                     |

|   | パラフィン(~                              | つづき)                    |                                 |                              |                            |                         |                                 |                      |                        |                          |
|---|--------------------------------------|-------------------------|---------------------------------|------------------------------|----------------------------|-------------------------|---------------------------------|----------------------|------------------------|--------------------------|
|   | 北ア刈カ(~                               | つづき)                    | 南アメリカ                           |                              |                            |                         |                                 |                      |                        |                          |
| 年·期·月   | ドミニカ<br>共和国<br>Dominican<br>Republic | ドミニカ<br>Dominica        | South<br>America                | コロンビア<br>Colombia            | エクアドル<br>Ecuador           | ペルー<br>Peru             | チリ<br>Chile                     | ブラジル<br>Brazil       | パラグアイ<br>Paraguay      | アルゼン<br>チン<br>Argentina  |
| 平成27年<br>28<br>29<br>30<br>令和 1   | 139<br>397<br>481<br>310             | 140<br>587<br>-<br>103  | 580<br>792<br>639<br>517<br>350 | 87<br>156<br>131<br>69<br>99 | 36<br>86<br>70<br>52<br>24 | 289<br>262<br>226<br>9  | 157<br>210<br>122<br>192<br>156 | 11<br>78<br>90<br>56 | -<br>-<br>-<br>-       | -<br>-<br>-<br>139<br>71 |
| 平成30年度<br>令和 1  | 346<br>362                           | -<br>103                | 484<br>381                      | 83<br>85                     | 43<br>36                   | -<br>34                 | 174<br>156                      | 45<br>-              | -<br>17                | 139<br>53                |
| 平成31年 $1\sim 3$ 月<br>$4\sim 6$<br>令和 1年 $7\sim 9$<br>$10\sim 12$<br>令和 2年 $1\sim 3$ 月 | 35<br>155<br>120<br>-<br>87          | -<br>-<br>103           | 124<br>89<br>103<br>34<br>155   | 31<br>35<br>33<br>-<br>17    | 6<br>-<br>18<br>-<br>18    | -<br>-<br>-<br>-<br>34  | 52<br>18<br>52<br>34<br>52      | -<br>-<br>-<br>-     | -<br>-<br>-<br>-<br>17 | 35<br>36<br>-<br>-<br>17 |
| 平成31年 1月<br>2<br>3<br>4<br>令和 1年 5  | -<br>35<br>-<br>103<br>52            | -<br>-<br>-<br>-        | 17<br>69<br>38<br>36<br>17      | -<br>17<br>14<br>18          | -<br>-<br>6<br>-           | -<br>-<br>-<br>-        | 17<br>35<br>-<br>-              | -<br>-<br>-<br>-     | -<br>-<br>-<br>-       | -<br>17<br>18<br>18      |
| 6<br>7<br>8<br>9  | 120                                  | -<br>-<br>-<br>-        | 36<br>36<br>17<br>50            | -<br>-<br>-<br>33            | -<br>18<br>-<br>-          | -<br>-<br>-<br>-        | 18<br>18<br>17<br>17            | -<br>-<br>-<br>-     | -<br>-<br>-<br>-       | 18<br>-<br>-<br>-<br>-   |
| 11<br>12<br>令和 2年 1月<br>2<br>3  | -<br>-<br>-<br>87                    | -<br>103<br>-<br>-<br>- | 17<br>18<br>51<br>86            | -<br>-<br>-<br>-<br>17       | -<br>-<br>-<br>-<br>18     | -<br>-<br>-<br>17<br>17 | 17<br>18<br>17<br>17            | -<br>-<br>-<br>-     | -<br>-<br>-<br>17      | -<br>-<br>-<br>-<br>17   |

|                                   |                       |                        |                              |                                 | 北アメリカ  |                             |  |                      |                         |                  | Year,   |
|-----------------------------------|-----------------------|------------------------|------------------------------|---------------------------------|--|-----------------------------|--|----------------------|-------------------------|------------------|---|
| ドイツ<br>Germany                    | スペイン<br>Spain         | イタリア<br>Italy          | ハンガリー<br>Hungary             | トルコ<br>Turkey                   | North<br>America                               | カナダ<br>Canada               | アメリカ<br>合衆国<br>United<br>States of<br>America  | メキシコ<br>Mexico       | グアテマラ<br>Guatemala      | パナマ<br>Panama    | Quarter<br>& Month  |
| 405<br>4,117<br>946<br>3,302      | 17<br>18<br>35<br>11  | 12<br>8<br>-<br>-<br>- | 140<br>269<br>336<br>313     | 232<br>156<br>262<br>123<br>132 | 22,497<br>20,914<br>23,387<br>19,309<br>16,208 | -<br>469<br>-<br>189<br>198 | 22,480<br>20,100<br>22,300<br>18,622<br>15,597 | 17<br>17<br>17<br>17 | -<br>32<br>69<br>-<br>- |                  | C.Y. 2015<br>C.Y. 2016<br>C.Y. 2017<br>C.Y. 2018<br>C.Y. 2019 |
| 1,909<br>2,890                    | 17<br>11              | _<br>_                 | 358<br>313                   | 122<br>147                      | 18,573<br>14,403                               | 297<br>108                  | 17,913<br>13,816                               | 17<br>-              | -<br>14                 |                  | F.Y. 2018<br>F.Y. 2019  |
| 963<br>1,100<br>276<br>963<br>551 | 6<br>-<br>5<br>-<br>6 | -<br>-<br>-<br>-       | 112<br>44<br>89<br>68<br>112 | 33<br>22<br>33<br>44<br>48      | 3,157<br>4,694<br>3,858<br>4,499<br>1,352      | 108<br>-<br>18<br>72<br>18  | 3,014<br>4,539<br>3,720<br>4,324<br>1,233      | -<br>-<br>-<br>-     | -<br>-<br>-<br>-<br>14  | -<br>-<br>-<br>- | Q1 2019<br>Q2<br>Q3<br>Q4<br>Q1 2020                          |
| 138<br>550<br>275<br>464<br>430   | -<br>6<br>-<br>-      | -<br>-<br>-<br>-       | 45<br>-<br>67<br>-<br>22     | 11<br>11<br>11<br>11            | 270<br>2,384<br>503<br>718<br>3,618            | 18<br>36<br>54<br>-         | 252<br>2,313<br>449<br>615<br>3,566            | -<br>-<br>-<br>-     | -<br>-<br>-<br>-        | -<br>-<br>-<br>- | Jan. 2019<br>Feb.<br>Mar.<br>Apr.<br>May                      |
| 206<br>138<br>-<br>138<br>550     | -<br>-<br>5<br>-<br>- | -<br>-<br>-<br>-       | 22<br>-<br>67<br>22<br>-     | 11<br>11<br>11<br>11            | 358<br>190<br>274<br>3,394<br>377              | -<br>-<br>18<br>18          | 358<br>190<br>274<br>3,256<br>359              | -<br>-<br>-<br>-     | -<br>-<br>-<br>-        | -<br>-<br>-<br>- | Jun. Jul. Aug. Sep. Oct.                                      |
| 138<br>275<br>138<br>275<br>138   | -<br>-<br>-<br>6      | -<br>-<br>-<br>-       | 45<br>23<br>22<br>45<br>45   | 22<br>11<br>11<br>11<br>26      | 298<br>3,824<br>286<br>619<br>447              | 54<br>-<br>-<br>18          | 298<br>3,667<br>272<br>532<br>429              | -<br>-<br>-<br>-     | -<br>-<br>14<br>-<br>-  | -<br>-<br>-<br>- | Nov.<br>Dec.<br>Jan. 2020<br>Feb.<br>Mar.                     |

|            |              |                                 |            |                          |                                |              | 液化石油<br>ガス合計                        |                    |                              |   |                        |
|------------|--------------|---------------------------------|------------|--------------------------|--------------------------------|--------------|-------------------------------------|--------------------|------------------------------|---|------------------------|
| アフリカ       |              |                                 | 大洋州        |                          |                                |              |                                     | アジア                |                              |   | Year,                  |
| Africa     | ケニア<br>Kenya | 南アフリカ<br>共和国<br>South<br>Africa | Oceania    | オースト<br>ラリア<br>Australia | ニュージー<br>ランド<br>New<br>Zealand | フィジー<br>Fiji | Liquefied<br>Petroleum<br>Gas Total | Asia               | 大韓民国<br>Republic of<br>Korea | 中華人民<br>共和国<br>People's<br>Republic of<br>China | Quarter<br>& Month     |
| 467        | 123          | 344                             | 417        | 295                      | 105                            | 17           | 201,839                             | 201,839            | 69,416                       |   | C.Y. 2015              |
| 531<br>408 | 105<br>87    | 426<br>321                      | 279<br>363 | 174<br>227               | 105<br>136                     | -            | 246,909<br>200,018                  | 246,091<br>200,018 | 94,143<br>68,304             |   | C.Y. 2016<br>C.Y. 2017 |
| 408        | 140          | 266                             | 323        | 209                      | 114                            | _            | 259,632                             | 259,632            | 48,920                       |   | C.Y. 2017<br>C.Y. 2018 |
| 307        | 87           | 220                             | 304        | 184                      | 120                            | _            | 186,335                             | 186,078            | 16,613                       |   | C.Y. 2018<br>C.Y. 2019 |
| 307        | 01           | 220                             | 304        | 104                      | 120                            |              | 100,555                             | 100,070            | 10,013                       | 109,405   | C.1. 2019              |
| 455        | 157          | 298                             | 341        | 209                      | 132                            | _            | 256,885                             | 256,885            | 39,609                       |   | F.Y. 2018              |
| 289        | 70           | 219                             | 321        | 201                      | 120                            | -            | 171,786                             | 171,529            | 19,671                       | 150,305   | F.Y. 2019              |
| 113        | 34           | 79                              | 67         | 32                       | 35                             | -            | 40,208                              | 40,208             | 1,552                        | 38,656  | Q1 2019                |
| 47         |              | 47                              | 69         | 35                       | 34                             | -            | 38,650                              | 38,393             | 9,108                        |   |                        |
| 97         | 35           | 62                              | 99         | 82                       | 17                             | -            | 36,718                              | 36,718             | 2,951                        | 33,767  |                        |
| 50         | 18           | 32                              | 69         | 35                       | 34                             | -            | 70,759                              | 70,759             | 3,002                        | 67,757  |                        |
| 95         | 17           | 78                              | 84         | 49                       | 35                             | _            | 25,659                              | 25,659             | 4,610                        | 19,496  | Q1 2020                |
| 16         | _            | 16                              | 17         | 17                       | _                              | _            | 14,141                              | 14,141             | -                            |   | Jan. 2019              |
| 33         | 17           | 16                              | 15         | 15                       | _                              | _            | 10,829                              | 10,829             | _                            | 10,829  |                        |
| 64         | 17           | 47                              | 35         | _                        | 35                             | _            | 15,238                              | 15,238             | 1,552                        | 13,686  |                        |
| _          | _            | _                               | 52         | 35                       | 17                             | _            | 14,682                              | 14,682             | 2,252                        | 12,430  |                        |
| _          | _            | _                               | 17         | _                        | 17                             | _            | 13,028                              | 13,028             | 5,304                        |   |                        |
| 47         | _            | 47                              | _          |                          |                                | _            | 10,940                              | 10,683             | 1,552                        |   |                        |
|            | -            |                                 | 52         | 35                       | 17                             | _            | 8,904                               | 8,904              | 2,951                        | 5,953   |                        |
| 15         | -            | 15                              | 15         | 15                       | _                              | _            | 10,787                              | 10,787             | _                            | 10,787  |                        |
| 82         | 35           | 47                              | 32         | 32                       | -                              | _            | 17,027                              | 17,027             | _                            | 17,027  |                        |
| 16         | -            | 16                              | 17         | - 17                     | 17                             | _            | 26,069                              | 26,069             | -                            | 26,069  |                        |
| - 0.4      | -            | - 1.0                           | 17         | 17                       | - 1.77                         | _            | 33,810                              | 33,810             | 3,002                        | 30,808  |                        |
| 34         | 18           | 16                              | 35         | 18                       | 17                             | _            | 10,880                              | 10,880             | 1 555                        | 10,880  |                        |
| 31         | 1.7          | 31                              | 15         | 15                       | _                              | -            | 11,643                              | 11,643             | 1,555<br>-                   |   | Jan. 2020              |
| 33<br>31   | 17           | 16<br>31                        | 17         | 17<br>17                 | 35                             | _            | 6,302                               | 6,302              |                              | 6,302   |                        |
| 31         |              | 31                              | 52         | 17                       | 35                             |              | 7,714                               | 7,714              | 3,055                        | 3,106   | Mar.                   |

|                |                  |                      |  |                   |                      |                    |                              |   |                  | $\longrightarrow$    |
|----------------|------------------|----------------------|--|-------------------|----------------------|--------------------|------------------------------|---|------------------|----------------------|
|                | 液化石油ガス(つづき)      |                      |  |                   | プロパン<br>合計           |                    |                              |   |                  |                      |
|                | アジア(つづき)         |                      | 米軍及び<br>ボンド                                |                   | пн                   | アジア                |                              |   |                  |                      |
| 年·期·月          | 台湾<br>Taiwan     | フィリピン<br>Philippines | The<br>U.S.Armed<br>Forces &<br>Bonded Oil | ボンド<br>Bonded Oil | P.P and<br>P.B Total | Asia               | 大韓民国<br>Republic of<br>Korea | 中華人民<br>共和国<br>People's<br>Republic of<br>China | 台湾<br>Taiwan     | フィリピン<br>Philippines |
| 平成27年<br>28    | 24,016<br>31,838 |                      | -<br>818                                   | -<br>818          | 169,584<br>192,819   | 169,584<br>192,001 | 37,161<br>72,439             | 108,407<br>90,182                               | 24,016<br>21,838 | 7,542                |
| 29             | 4,364            |                      | -  | -                 | 146,301              | 146,301            | 46,828                       | 84,613  | 4,364            | 10,496               |
| 30             | 4,665            |                      | _  | _                 | 210,580              | 210,580            |                              | 183,569   | 4,665            | ´ -                  |
| 令和 1           | _                | -                    | 257  | 257               | 163,822              | 163,565            | 6,107                        | 157,458   | -                | _                    |
| 平成30年度         | 4,665            | _                    | _  | _                 | 214,405              | 214,405            | 19,539                       | 190,201   | 4,665            | _                    |
| 令和 1           | 1,553            | _                    | 257  | 257               | 149,275              | 149,018            | 7,664                        | 139,801   | 1,553            | _                    |
| 平成31年 1~ 3月    | _                | _                    | _  | _                 | 38,705               | 38,705             | 1,552                        | 37,153  | _                | _                    |
| 4~ 6           | _                | _                    | 257  | 257               | 29,575               | 29,318             | 3,105                        |   | _                | _                    |
| 令和 1年 7~ 9     | _                | _                    | _  | _                 | 27,785               | 27,785             | 1,450                        | 26,335  | _                | -                    |
| 10~12          | -                | _                    | _  | _                 | 67,757               | 67,757             | _                            | 67,757  | _                | -                    |
| 令和 2年 1~ 3月    | 1,553            | -                    | -  | -                 | 24,158               | 24,158             | 3,109                        | 19,496  | 1,553            | _                    |
| 平成31年 1月       | _                | _                    | _  | _                 | 14,141               | 14,141             | _                            | 14,141  | _                | -                    |
| 2              | -                | _                    | _  | _                 | 10,829               | 10,829             | _                            | 10,829  | _                | _                    |
| 3              | -                | _                    | _  | -                 | 13,735               | 13,735             | 1,552                        |   | _                | -                    |
| 4              | -                | -                    | -  | -                 | 12,430               | 12,430             |                              | 12,430  | -                | _                    |
| 令和 1年 5        | -                | _                    | _  | _                 | 9,277                | 9,277              | 1,553                        | 7,724   | _                | _                    |
| 6              | -                | _                    | 257  | 257               | 7,868                | 7,611              | 1,552                        | 6,059   | _                | _                    |
| 7              | -                | _                    | _  | _                 | 5,903                | 5,903              | 1,450                        | 4,453   | _                | _                    |
| 8              | _                | _                    | _  | _                 | 7,856                | 7,856              | _                            | 7,856   | _                | _                    |
| 9              | _                | _                    | _  | _                 | 14,026               | 14,026             | _                            | 14,026  | _                | _                    |
| 10             | _                | _                    | _  | _                 | 26,069               | 26,069             | _                            | 26,069  | _                | _                    |
| 11             | _                | _                    | _  | _                 | 30,808               | 30,808             | _                            | 30,808  | _                | _                    |
| 12<br>令和 2年 1月 | _                | _                    | _  | _                 | 10,880               | 10,880             | 1 555                        | 10,880  | _                | _                    |
| 〒和 2年 1月<br>2  | _                | _                    | _  | _                 | 11,643               | 11,643             | 1,555                        | 10,088  | _                | _                    |
| 3              | 1,553            | _                    | _  | _                 | 6,302<br>6,213       | 6,302<br>6,213     | -<br>1,554                   | 6,302<br>3,106                                  | 1,553            | _                    |
| ა              | 1,003            |                      |  |                   | 0,413                | 0,213              | 1,004                        | ა,106   | 1,003            |                      |

| (単位·kl | アスファル | ト以降・t | /Unit·kl | from Asphalt | onward is ton) |
|--------|-------|-------|----------|--------------|----------------|
|        |       |       |          |              |                |

|  |                   |           | (-1    | 11, / / / / / / /            | /下以件・1/ し                                       | 71110.1111, 11 01 | ii riopitate or      | I ar |
|--|-------------------|-----------|--------|------------------------------|---|-------------------|----------------------|--|
|  |                   | ブタン合計     |        |                              |   |                   |                      |  |
| 米軍及び<br>ボンド                                |                   |           | アジア    | _                            |   |                   |                      | Year,                                    |
| The<br>U.S.Armed<br>Forces &<br>Bonded Oil | ボンド<br>Bonded Oil | B.B Total | Asia   | 大韓民国<br>Republic of<br>Korea | 中華人民<br>共和国<br>People's<br>Republic of<br>China | 台湾<br>Taiwan      | フィリピン<br>Philippines | Quarter<br>& Month                       |
| _  | -                 | 32,255    | 32,255 | 32,255                       | -   | _                 | -                    | C.Y. 2015                                |
| 818  | 818               | 54,090    | 54,090 | 21,704                       | 14,835  | 10,000            | 7,551                |  |
| _  | _                 | 53,717    | 53,717 | 21,476                       | 21,747  | _                 | 10,494               | C.Y. 2017                                |
| _  | _                 | 49,052    | 49,052 | 26,574                       | 22,478  | _                 | -                    | C.Y. 2018                                |
| 257  | 257               | 22,513    | 22,513 | 10,506                       | 12,007  | _                 | _                    | C.Y. 2019                                |
| _  | _                 | 42,480    | 42,480 | 20,070                       | 22,410  | _                 | _                    | F.Y. 2018                                |
| 257  | 257               | 22,511    | 22,511 | 12,007                       | 10,504  | _                 | _                    | F.Y. 2019                                |
| 201  | 201               | ŕ         | ŕ      | 12,001                       | ,   |                   |                      |  |
| _  | _                 | 1,503     | 1,503  | _                            | 1,503   | _                 | _                    | Q1 2019                                  |
| 257  | 257               | 9,075     | 9,075  | 6,003                        | 3,072   | _                 | _                    | Q2                                       |
| -  | _                 | 8,933     | 8,933  | 1,501                        | 7,432   | _                 | _                    | Q3                                       |
| _  | _                 | 3,002     | 3,002  | 3,002                        | _   | _                 | _                    | Q4                                       |
| _  | _                 | 1,501     | 1,501  | 1,501                        | _   | _                 | _                    | Q1 2020                                  |
| _  | _                 | _         | _      | _                            | _   | _                 | _                    | Jan. 2019                                |
| _  | _                 | _         | _      | _                            | _   | _                 | _                    | Feb.                                     |
| _  | _                 | 1,503     | 1,503  | _                            | 1,503   | _                 | _                    | Mar.                                     |
| _  | _                 | 2,252     | 2,252  | 2,252                        | _   | _                 | _                    | Apr.                                     |
| _  | _                 | 3,751     | 3,751  | 3,751                        | _   | _                 | -                    | May                                      |
| 257  | 257               | 3,072     | 3,072  | _                            | 3,072   | _                 | -                    | Jun.                                     |
| -  | -                 | 3,001     | 3,001  | 1,501                        | 1,500   | -                 | -                    | Jul.                                     |
| _  | _                 | 2,931     | 2,931  | _                            | 2,931   | _                 | _                    | Aug.                                     |
| _  | _                 | 3,001     | 3,001  | _                            | 3,001   | _                 | _                    | Sep.                                     |
| _  | _                 | _         | _      | _                            | _   | _                 | _                    | Oct.                                     |
| _  | _                 | 3,002     | 3,002  | 3,002                        | _   | _                 | _                    | Nov.                                     |
| _  | _                 | _         | _      | _                            | _   | _                 | _                    | Dec.                                     |
| _  | _                 | _         | _      | _                            | _   | _                 | _                    | Jan. 2020                                |
| _  | _                 | -         | -      | -                            | _   | _                 | _                    | Feb.                                     |
| _  | _                 | 1,501     | 1,501  | 1,501                        | _   | _                 | _                    | Mar.                                     |

(5)石油製品月別業態別在庫 / Monthly Inventory of Petroleum Products by Type of Business

|      | Ĭ <b>∀</b> | 分                    |         | 燃料油計                          | ガソリン                        | ナフサ                         | ジェット                      | 灯油                            | 軽油                          | 重油                          |                           |                           |
|------|------------|----------------------|---------|-------------------------------|-----------------------------|-----------------------------|---------------------------|-------------------------------|-----------------------------|-----------------------------|---------------------------|---------------------------|
|      | 12         | ),)                  |         |                               | 14794                       | , , ,                       | 燃料油                       | 시佃                            | 社佃                          | 里田                          | A重油                       | B·C重油                     |
|      |            |                      |         | Total of Main                 |                             |                             | <i>於</i> 冷个十十日            |                               |                             |                             | A里但                       |                           |
|      |            |                      |         | Petroleum<br>Products         | Gasoline                    | Naphtha                     | Jet Fuel                  | Kerosene                      | Gas Oil                     | Fuel Oil<br>Total           | Fuel Oil A                | Fuel Oil<br>B•C           |
| 平成:  | 31年        | 計                    |         | 9,737,189                     | 1,727,937                   | 1,496,753                   | 751,562                   | 1,935,866                     | 1,578,044                   | 2,247,027                   | 776,822                   | 1,470,20                  |
| 1月   | 製          | 油                    | 所       | 5,379,365                     | 803,176                     | 971,536                     | 459,180                   | 819,381                       | 1,004,934                   | 1,321,158                   | 312,956                   | 1,008,20                  |
| 1/1  | 製造         |                      | 業者      | 4,357,824                     | 924,761                     | 525,217                     | 292,382                   | 1,116,485                     | 573,110                     | 925,869                     | 463,866                   | 462,00                    |
|      | 2.2        | 計                    | · // L  | 9,023,038                     | 1,659,456                   | 1,504,834                   | 714,304                   | 1,568,394                     | 1,435,525                   | 2,140,525                   | 797,779                   | 1,342,74                  |
| 2月   | 製          | 油                    | 所       | 4,950,844                     | 709,091                     | 1,159,923                   | 393,155                   | 650,546                       | 837,398                     | 1,200,731                   | 315,752                   | 884,97                    |
| -/*  |            |                      | 業者      | 4,072,194                     | 950,365                     | 344,911                     | 321,149                   | 917,848                       | 598,127                     | 939,794                     | 482,027                   | 457,76                    |
|      |            | 計                    |         | 8,643,881                     | 1,680,292                   | 1,325,619                   | 807,126                   | 1,349,668                     | 1,348,617                   | 2,132,559                   | 806,371                   | 1,326,18                  |
| 3月   | 製          | 油                    | 所       | 4,760,164                     | 746,700                     | 957,443                     | 516,139                   | 595,027                       | 739,986                     | 1,204,869                   | 336,711                   | 868,15                    |
|      | 製造         |                      | 業者      | 3,883,717                     | 933,592                     | 368,176                     | 290,987                   | 754,641                       | 608,631                     | 927,690                     | 469,660                   | 458,03                    |
|      |            | 計                    |         | 8,564,035                     | 1,579,357                   | 1,532,048                   | 946,917                   | 1,116,339                     | 1,304,789                   | 2,084,585                   | 765,527                   | 1,319,05                  |
| 4月   | 製          | 油                    | 所       | 4,997,900                     | 756,161                     | 1,106,641                   | 631,388                   | 554,011                       | 756,066                     | 1,193,633                   | 323,523                   | 870,11                    |
|      | 製造         | <ul><li>輸フ</li></ul> | 、業者     | 3,566,135                     | 823,196                     | 425,407                     | 315,529                   | 562,328                       | 548,723                     | 890,952                     | 442,004                   | 448,94                    |
| 令和   | 1年         |                      |         |                               |                             |                             |                           |                               |                             |                             |                           |                           |
|      |            | 計                    |         | 9,104,387                     | 1,599,700                   | 1,784,628                   | 842,826                   | 1,442,402                     | 1,340,257                   | 2,094,574                   | 763,865                   | 1,330,70                  |
| 5月   | 製          | 油                    | 所       | 5,214,772                     | 755,914                     | 1,263,143                   | 509,553                   | 713,259                       | 756,316                     | 1,216,587                   | 326,275                   | 890,31                    |
|      | 製造         | <ul><li>輸フ</li></ul> | 、業者     | 3,889,615                     | 843,786                     | 521,485                     | 333,273                   | 729,143                       | 583,941                     | 877,987                     | 437,590                   | 440,39                    |
|      |            | 計                    |         | 9,084,741                     | 1,546,527                   | 1,704,895                   | 930,122                   | 1,509,101                     | 1,382,192                   | 2,011,904                   | 711,550                   | 1,300,35                  |
| 6月   | 製          | 油                    | 所       | 5,177,005                     | 731,669                     | 1,233,875                   | 614,654                   | 654,590                       | 802,008                     | 1,140,209                   | 303,178                   | 837,03                    |
|      | 製造         | <ul><li>輸フ</li></ul> | 業者      | 3,907,736                     | 814,858                     | 471,020                     | 315,468                   | 854,511                       | 580,184                     | 871,695                     | 408,372                   | 463,32                    |
|      |            | 計                    |         | 9,626,489                     | 1,574,480                   | 1,795,359                   | 834,927                   | 1,916,916                     | 1,523,087                   | 1,981,720                   | 696,767                   | 1,284,95                  |
| 7月   |            | 油                    | 所       | 5,237,563                     | 645,588                     | 1,201,973                   | 517,580                   | 825,401                       | 895,199                     | 1,151,822                   | 278,011                   | 873,81                    |
|      | 製造         | <ul><li>輸力</li></ul> | 業者      | 4,388,926                     | 928,892                     | 593,386                     | 317,347                   | 1,091,515                     | 627,888                     | 829,898                     | 418,756                   | 411,14                    |
|      |            | 計                    |         | 10,421,234                    | 1,625,245                   | 1,804,781                   | 958,631                   | 2,410,242                     | 1,652,827                   | 1,969,508                   | 720,172                   | 1,249,33                  |
| 8月   |            | 油                    | 所       | 5,914,831                     | 696,298                     | 1,240,572                   | 646,802                   | 1,123,886                     | 1,005,861                   | 1,201,412                   | 294,086                   | 907,32                    |
|      | 製造         |                      | 、業者     | 4,506,403                     | 928,947                     | 564,209                     | 311,829                   | 1,286,356                     | 646,966                     | 768,096                     | 426,086                   | 342,01                    |
|      |            | 計                    |         | 9,837,251                     | 1,536,158                   | 1,436,325                   | 884,220                   | 2,528,005                     | 1,400,916                   | 2,051,627                   | 726,015                   | 1,325,61                  |
| 9月   |            | 油                    | 所       | 5,392,587                     | 669,583                     | 1,003,120                   | 569,872                   | 1,114,494                     | 801,831                     | 1,233,687                   | 284,220                   | 949,46                    |
|      | 製造         |                      | 業者      | 4,444,664                     | 866,575                     | 433,205                     | 314,348                   | 1,413,511                     | 599,085                     | 817,940                     | 441,795                   | 376,14                    |
|      | 44.1       | 計                    |         | 10,243,820                    | 1,623,766                   | 1,506,981                   | 914,334                   | 2,728,473                     | 1,353,802                   | 2,116,464                   | 762,188                   | 1,354,27                  |
| 10月  |            | 油                    | 所       | 5,655,035                     | 696,685                     | 1,117,366                   | 597,510                   | 1,185,418                     | 783,077                     | 1,274,979                   | 301,794                   | 973,18                    |
|      | 製造         |                      | 業者      | 4,588,785                     | 927,081                     | 389,615                     | 316,824                   | 1,543,055                     | 570,725                     | 841,485                     | 460,394                   | 381,09                    |
| 11 0 | 生山         | 計                    | =c      | 10,389,470                    | 1,673,500                   | 1,401,362                   | 979,098                   | 2,694,039                     | 1,498,362                   | 2,143,109                   | 733,589                   | 1,409,52                  |
| 11月  |            | 油。龄习                 | 所業者     | 5,643,501                     | 711,113                     | 962,838                     | 627,962                   | 1,142,173                     | 854,026                     | 1,345,389                   | 293,603                   | 1,051,78                  |
|      | 彩 但        | · 輔 /<br>計           | 未有      | 4,745,969<br><b>9,666,523</b> | 962,387<br><b>1,727,692</b> | 438,524<br><b>1,457,267</b> | 351,136<br><b>850,646</b> | 1,551,866<br><b>2,300,430</b> | 644,336<br><b>1,393,019</b> | 797,720<br><b>1,937,469</b> | 439,986<br><b>731,248</b> | 357,73<br><b>1,206,22</b> |
| 12月  | 制          | 油                    | 所       | 5,110,010                     | 753,112                     | 983,981                     | 493,039                   | 948,285                       | 753,630                     | 1,177,963                   | 291,478                   | 886,48                    |
| 14/7 |            |                      | 業者      | 4,556,513                     | 974,580                     | 473,286                     | 357,607                   | 1,352,145                     | 639,389                     | 759,506                     | 439,770                   | 319,73                    |
| 令和   |            | 7111 /               | 、 水 ′ 日 | 1,000,010                     | 217,000                     | 110,400                     | 551,007                   | 1,002,140                     | 000,000                     | 100,000                     | 100,110                   | 010,10                    |
| 11   |            | 計                    |         | 10,354,615                    | 1,903,620                   | 1,734,429                   | 866,534                   | 2,109,346                     | 1,685,403                   | 2,055,283                   | 758,787                   | 1,296,49                  |
| 1月   | 製          | 油                    | 所       | 5,691,262                     | 874,861                     | 1,220,925                   | 523,700                   | 888,060                       | 929,958                     | 1,253,758                   | 299,791                   | 953,96                    |
| -/4  |            |                      | 業者      | 4,663,353                     | 1,028,759                   | 513,504                     | 342,834                   | 1,221,286                     | 755,445                     | 801,525                     | 458,996                   | 342,52                    |
|      |            | 計                    | —       | 8,902,450                     | 1,795,520                   | 1,347,164                   | 802,494                   | 1,581,312                     | 1,432,496                   | 1,943,464                   | 721,234                   | 1,222,23                  |
| 2月   | 製          | 油                    | 所       | 4,760,606                     | 775,616                     | 1,016,582                   | 454,123                   | 628,799                       | 726,863                     | 1,158,623                   | 290,316                   | 868,30                    |
|      | 製造         |                      | 業者      | 4,141,844                     | 1,019,904                   | 330,582                     | 348,371                   | 952,513                       | 705,633                     | 784,841                     | 430,918                   | 353,92                    |
|      |            | 計                    |         | 8,737,380                     | 1,870,435                   | 1,424,279                   | 815,744                   | 1,445,009                     | 1,410,072                   | 1,771,841                   | 712,128                   | 1,059,71                  |
| 3月   | 製          | 油                    | 所       | 4,740,549                     | 778,494                     | 996,118                     | 490,115                   | 700,378                       | 716,197                     | 1,059,247                   | 298,997                   | 760,25                    |
|      | 製造         |                      |         | 3,996,831                     | 1,091,941                   | 428,161                     |                           |                               |                             |                             |                           |                           |

注 1: M & I = 製造·輸入業者

注 2: P・P=プロパン・プロピレン、P・B=プロパン・ブタン、プロピレン・ブチレン等プロパン、プロピレンを主成分とするもの。 B・B=ブタン・ブチレンを主成分とするもの。

(単位:kl、アスファルト以降:t/Unit: kl, from Asphalt onward is ton)

|                           |                |         | (半世・四、                 | 77777018             | 年.t/ UIIIt. KI,             | II OIII ASPIIait | onward is ton) | ·               |
|---------------------------|----------------|---------|------------------------|----------------------|-----------------------------|------------------|----------------|-----------------|
|                           |                |         |                        |                      |                             |                  |                |                 |
| 潤滑油                       | アスファルト         | グリース    | パラフィン                  | 液化石油ガ                | ス                           |                  | 液化天然ガス         | Voon            |
|                           |                |         |                        |                      | P•P, P•B                    | B•B              |                | Year<br>& Month |
|                           |                |         |                        |                      | 1 1,1 D                     | ВΒ               |                |                 |
| Lubricating<br>Oil        | Asphalt        | Grease  | Paraffin Wax           | LPG                  |                             |                  | LNG            |                 |
| Oli                       |                |         |                        |                      |                             |                  |                |                 |
|                           |                |         |                        |                      |                             |                  |                |                 |
| 477,825                   | •              | 8,382   | 14,244                 | 1,820,106            | 1,151,632                   | 668,474          | 74,653         | Total Jan. 2019 |
| 185,846                   |                | -       | 3,097                  | 220,130              | 84,643                      | 135,487          | -              | Refiners        |
| 291,979                   |                | 8,382   | 11,147                 | 1,599,976            | 1,066,989                   | 532,987          | 74,653         |                 |
| 466,730                   | · ·            | 8,503   | 14,609                 | 1,855,644            | 1,225,610                   | 630,034          | ·              | Total Feb. 2019 |
| 173,467                   |                | 0.500   | 3,780                  | 214,254              | 79,591                      | 134,663          |                | Refiners        |
| 293,263                   |                | 8,503   | 10,829                 | 1,641,390            | 1,146,019                   | 495,371          | 75,084         |                 |
| 487,015                   |                | 8,248   | 15,814                 | 1,467,344            |                             | 554,829          | •              | Total Mar. 2019 |
| 189,098                   |                | -       | 4,278                  | 210,765              | 79,453                      | 131,312          |                | Refiners        |
| 297,917                   | -              | 8,248   | 11,536                 | 1,256,579            | 833,062                     | 423,517          | 90,340         |                 |
| 486,358                   |                | 8,200   | 16,089                 | 1,364,464            | 782,784                     | 581,680          |                | Total Apr. 2019 |
| 196,077                   |                | -       | 3,638                  | 218,879              | 75,423                      | 143,456          |                | Refiners        |
| 290,281                   | 57,871         | 8,200   | 12,451                 | 1,145,585            | 707,361                     | 438,224          | 103,320        | M & I           |
| 460 7E1                   | 200 170        | 0 040   | 14 957                 | 1 500 267            | 007 294                     | 593,083          | 195 091        | Total May 2019  |
| <b>468,751</b><br>176,819 |                | 8,248   | <b>14,257</b><br>4,456 | 1,500,367<br>208,958 | <b>907,284</b> 74,367       | 134,591          | 100,901        | Refiners        |
| 291,932                   |                | 8,248   | 9,801                  | 1,291,409            |                             | 458,492          | 135,931        |                 |
|                           |                | 8,479   | 15,126                 | 1,702,895            | 832,917<br><b>1,115,914</b> | 586,981          |                | Total Jun. 2019 |
| <b>467,227</b><br>175,432 | •              | - 0,415 | 5,057                  | 222,560              | 79,139                      | 143,421          |                | Refiners        |
| 291,795                   |                | 8,479   | 10,069                 | 1,480,335            | 1,036,775                   | 443,560          | 93,033         |                 |
| 477,189                   |                | 8,421   | 13,955                 | 1,751,581            | 1,147,223                   | 604,358          |                | Total Jul. 2019 |
| 190,708                   | •              | - 0,421 | 3,869                  | 199,889              | 71,380                      | 128,509          | 114,000        | Refiners        |
| 286,481                   |                | 8,421   | 10,086                 | 1,551,692            | 1,075,843                   | 475,849          | 114,333        |                 |
| 483,415                   |                | 8,479   | 14,274                 | 2,146,341            | 1,465,112                   | 681,229          |                | Total Aug. 2019 |
| 196,474                   |                | -       | 4,103                  | 209,472              | 75,171                      | 134,301          |                | Refiners        |
| 286,941                   |                | 8,479   | 10,171                 | 1,936,869            | 1,389,941                   | 546,928          | 94,168         |                 |
| 460,603                   |                | 8,400   | 13,848                 | 2,152,913            | 1,464,940                   | 687,973          |                | Total Sep. 2019 |
| 177,740                   |                | -       | 4,203                  | 220,729              | 76,533                      | 144,196          | -              | Refiners        |
| 282,863                   |                | 8,400   | 9,645                  | 1,932,184            | 1,388,407                   | 543,777          | 107,660        |                 |
| 478,928                   |                | 8,415   | 13,784                 | 2,082,484            |                             | 645,002          |                | Total Oct. 2019 |
| 196,083                   |                | -       | 3,462                  | 217,869              | 73,961                      | 143,908          |                | Refiners        |
| 282,845                   |                | 8,415   | 10,322                 | 1,864,615            | 1,363,521                   | 501,094          | 71,571         |                 |
| 476,349                   |                | 8,539   | 15,226                 | 1,905,375            | 1,271,830                   | 633,545          |                | Total Nov. 2019 |
| 182,762                   |                | -       | 3,941                  | 198,948              | 75,566                      | 123,382          | -              | Refiners        |
| 293,587                   |                | 8,539   | 11,285                 | 1,706,427            | 1,196,264                   | 510,163          | 158,631        |                 |
| 460,599                   |                | 8,719   | 16,254                 | 1,838,944            | 1,201,377                   | 637,567          |                | Total Dec. 2019 |
| 170,119                   |                | -       | 4,563                  | 205,215              | 75,821                      | 129,394          | -              | Refiners        |
| 290,480                   |                | 8,719   | 11,691                 | 1,633,729            | 1,125,556                   | 508,173          | 105,723        |                 |
|                           | *              |         |                        | *                    |                             |                  | •              |                 |
| 483,030                   | 224,522        | 8,937   | 16,702                 | 1,800,871            | 1,138,036                   | 662,835          | 88,820         | Total Jan. 2020 |
| 190,696                   | 158,253        | -       | 4,647                  | 207,213              | 70,719                      | 136,494          | _              | Refiners        |
| 292,334                   | 66,269         | 8,937   | 12,055                 | 1,593,658            | 1,067,317                   | 526,341          | 88,820         | M & I           |
| 478,235                   | 216,893        | 9,039   | 15,374                 | 1,616,551            | 962,953                     | 653,598          | 207,032        | Total Feb. 2020 |
| 189,190                   | 156,427        | _       | 3,629                  | 222,902              | 76,651                      | 146,251          | _              | Refiners        |
| 289,045                   | 60,466         | 9,039   | 11,745                 | 1,393,649            | 886,302                     | 507,347          | 207,032        | M & I           |
| 504,522                   | 223,956        | 8,893   | 16,275                 | 1,610,562            | 1,022,180                   | 588,382          | 86,709         | Total Mar. 2020 |
| 204,557                   | 166,773        | -       | 3,993                  | 238,512              | 92,720                      | 145,792          | =              | Refiners        |
| 299,965                   | 57,183         | 8,893   | 12,282                 | 1,372,050            | 929,460                     | 442,590          | 86,709         | M & I           |
| Note 1 · N                | √ & I = Manufa | -+ 1 T  |                        |                      |                             | _                |                |                 |

Note 1 : M & I = Manufacturers and Importers

Note 2 :  $P \cdot P$  is Propane  $\cdot$  Propylene;  $P \cdot B$  is Propane  $\cdot$  Butane ;  $B \cdot B$  is Butane  $\cdot$  Butylene.

### (6)石油製品製造業者·輸入業者 月別消費者·販売業者向販売 /

Monthly Sales to Consumers, Wholesalers and Retailers of Petroleum Products by Manufacturers and Importers

| 年•期•月        | 燃料油計                                   | ガソリン       | ナフサ        | ジェット      | 灯油         | 軽油         | 重油                |            |                 |
|--------------|--|------------|------------|-----------|------------|------------|-------------------|------------|-----------------|
|              |  |            |            | 燃料油       |            |            |                   | A重油        | B·C重油           |
|              | Total of Main<br>Petroleum<br>Products | Gasoline   | Naphtha    | Jet Fuel  | Kerosene   | Gas Oil    | Fuel Oil<br>Total | Fuel Oil A | Fuel Oil<br>B•C |
| 平成 27年       | 214,949,748                            | 62,893,532 | 51,025,210 | 4,917,473 | 22,099,168 | 38,924,573 | 35,089,792        | 15,538,420 | 19,551,372      |
| 28           | 221,164,658                            | 66,591,691 | 51,652,049 | 4,853,886 | 23,443,397 | 41,124,839 | 33,498,796        | 16,176,544 | 17,322,252      |
| 29           | 216,471,739                            | 63,118,907 | 53,913,040 | 4,997,044 | 23,028,965 | 40,792,112 | 30,621,671        | 15,551,601 | 15,070,070      |
| 30           | 206,964,763                            | 60,028,399 | 52,631,697 | 4,953,876 | 20,415,705 | 40,475,141 | 28,459,945        | 14,699,202 | 13,760,743      |
| 令和 1         | 199,542,682                            | 58,881,876 | 51,638,332 | 5,017,213 | 19,497,557 | 39,682,804 | 24,824,900        | 14,191,244 | 10,633,656      |
|              |  |            |            |           |            |            |                   |            |                 |
| 平成 30年度      | 203,681,142                            | 59,556,158 | 52,853,616 | 5,000,669 | 19,379,533 | 40,396,583 | 26,494,583        | 14,400,500 | 12,094,083      |
| 令和 1         | 195,546,376                            | 58,250,228 | 50,666,198 | 4,968,510 | 18,434,781 | 39,318,268 | 23,908,391        | 13,721,592 | 10,186,799      |
|              |  |            |            |           |            |            |                   |            |                 |
| 平成 31年 1~ 3月 | 54,271,787                             | 13,982,948 | 13,710,349 | 1,215,797 | 8,537,064  | 9,683,944  | 7,141,685         | 4,353,855  | 2,787,830       |
| 4∼ 6         | 45,573,722                             | 14,300,999 | 11,970,331 | 1,238,535 | 2,872,855  | 9,689,093  | 5,501,909         | 3,113,784  | 2,388,125       |
| 令和 1年 7~ 9   | 48,031,837                             | 15,981,070 | 12,696,661 | 1,324,042 | 2,182,419  | 10,058,530 | 5,789,115         | 3,001,948  | 2,787,167       |
| 10~12        | 51,665,336                             | 14,616,859 | 13,260,991 | 1,238,839 | 5,905,219  | 10,251,237 | 6,392,191         | 3,721,657  | 2,670,534       |
| 令和 2年 1~ 3月  | 50,275,481                             | 13,351,300 | 12,738,215 | 1,167,094 | 7,474,288  | 9,319,408  | 6,225,176         | 3,884,203  | 2,340,973       |
|              |  |            |            |           |            |            |                   |            |                 |
| 平成 31年 1月    | 18,851,036                             | 4,667,747  | 4,814,296  | 381,119   | 3,403,401  | 3,103,437  | 2,481,036         | 1,555,316  | 925,720         |
| 2            | 17,712,670                             | 4,425,059  | 4,257,375  | 387,231   | 3,024,468  | 3,176,018  | 2,442,519         | 1,458,408  | 984,111         |
| 3            | 17,708,081                             | 4,890,142  | 4,638,678  | 447,447   | 2,109,195  | 3,404,489  | 2,218,130         | 1,340,131  | 877,999         |
| 4            | 16,205,238                             | 4,833,064  | 4,151,261  | 384,026   | 1,480,269  | 3,315,763  | 2,040,855         | 1,198,654  | 842,201         |
| 令和 1年 5      | 14,705,793                             | 4,761,784  | 3,970,504  | 431,285   | 701,013    | 3,131,256  | 1,709,951         | 937,546    | 772,405         |
| 6            | 14,662,691                             | 4,706,151  | 3,848,566  | 423,224   | 691,573    | 3,242,074  | 1,751,103         | 977,584    | 773,519         |
| 7            | 15,666,220                             | 5,098,470  | 4,220,958  | 446,390   | 596,300    | 3,401,673  | 1,902,429         | 998,199    | 904,230         |
| 8            | 16,350,278                             | 5,740,636  | 4,440,744  | 456,876   | 601,898    | 3,237,288  | 1,872,836         | 939,311    | 933,525         |
| 9            | 16,015,339                             | 5,141,964  | 4,034,959  | 420,776   | 984,221    | 3,419,569  | 2,013,850         | 1,064,438  | 949,412         |
| 10           | 15,625,930                             | 4,661,239  | 4,273,900  | 409,892   | 990,278    | 3,374,529  | 1,916,092         | 1,048,755  | 867,337         |
| 11           | 16,792,852                             | 4,789,138  | 4,296,684  | 401,385   | 1,838,206  | 3,425,081  | 2,042,358         | 1,194,602  | 847,756         |
| 12           | 19,246,554                             | 5,166,482  | 4,690,407  | 427,562   | 3,076,735  | 3,451,627  | 2,433,741         | 1,478,300  | 955,441         |
|              |  |            |            |           |            |            |                   |            |                 |
| 令和 2年 1月     | 17,077,563                             | 4,433,521  | 4,438,778  | 419,383   | 2,815,445  | 2,890,028  | 2,080,408         | 1,273,932  | 806,476         |
| 2            | 17,114,041                             | 4,465,983  | 4,236,364  | 385,050   | 2,698,287  | 3,151,103  | 2,177,254         | 1,386,795  | 790,459         |
| 3            | 16,083,877                             | 4,451,796  | 4,063,073  | 362,661   | 1,960,556  | 3,278,277  | 1,967,514         | 1,223,476  | 744,038         |

注: P·P=プロパン・プロピレン、P·B=プロパン・ブタン、プロピレン・ブチレン等プロパン、プロピレンを主成分とするもの。

B·B=ブタン・ブチレンを主成分とするもの。

(単位:kl、アスファルト以降:t/Unit:kl, from Asphalt onward is ton)

|                    |           |        | (半亚.кі、      | 1 1/2 1/10 1:85 | P年.t/ UIIIt.KI, | II OIII Aspiiait | onward is ton) |                             |
|--------------------|-----------|--------|--------------|-----------------|-----------------|------------------|----------------|-----------------------------|
| 潤滑油                | アスファルト    | グリース   | パラフィン        | 液化石油ガ           | z<br>P•P, P•B   | B•B              | 液化天然ガス         | Year,<br>Quarter<br>& Month |
| Lubricating<br>Oil | Asphalt   | Grease | Paraffin Wax | LPG             |                 |                  | LNG            |                             |
| 2,375,942          | 2,826,545 | 57,409 | 57,008       | 16,437,653      | 11,276,550      | 5,161,103        | 78,341,702     | C.Y. 2015                   |
| 2,388,497          | 2,689,079 | 59,045 | 54,083       | 15,667,944      | 10,830,253      | 4,837,691        | 77,344,878     | C.Y. 2016                   |
| 2,427,538          | 2,682,458 | 60,272 | 51,761       | 15,403,828      | 10,954,195      | 4,449,633        | 78,856,911     | C.Y. 2017                   |
| 2,422,600          | 2,577,479 | 59,396 | 54,852       | 14,480,911      | 10,598,151      | 3,882,760        | 78,537,026     | C.Y. 2018                   |
| 2,335,103          | 2,632,677 | 58,140 | 52,681       | 14,758,823      | 10,683,449      | 4,075,374        | 73,013,493     | C.Y. 2019                   |
|                    |           |        |              |                 |                 |                  |                |                             |
| 2,410,001          | 2,728,605 | 59,225 | 54,158       | 14,326,013      | 10,530,183      | 3,795,830        | 76,677,890     | F.Y. 2018                   |
| 2,301,820          | 2,520,131 | 57,919 | 51,717       | 14,561,071      | 10,558,817      | 4,002,254        | 71,864,891     | F.Y. 2019                   |
|                    |           |        |              |                 |                 |                  |                |                             |
| 585,565            | 787,085   | 14,166 | 14,407       | 4,190,391       | 3,259,449       | 930,942          | 21,199,825     | Q1 2019                     |
| 579,017            | 502,068   | 14,748 | 12,717       | 3,354,363       | 2,413,024       | 941,339          | 15,442,701     | Q2                          |
| 584,165            | 628,614   | 14,616 | 11,968       | 3,356,855       | 2,214,627       | 1,142,228        | 18,181,950     | Q3                          |
| 586,356            | 714,910   | 14,610 | 13,589       | 3,857,214       | 2,796,349       | 1,060,865        | 18,189,017     | Q4                          |
| 552,282            | 674,539   | 13,945 | 13,443       | 3,992,639       | 3,134,817       | 857,822          | 20,051,223     | Q1 2020                     |
|                    |           |        |              |                 |                 |                  |                |                             |
| 183,449            | 231,900   | 4,528  | 4,795        | 1,459,909       | 1,145,611       | 314,298          | 7,581,499      | Jan. 2019                   |
| 194,100            | 246,829   | 4,634  | 4,613        | 1,408,835       | 1,107,930       | 300,905          | 7,032,593      | Feb.                        |
| 208,016            | 308,356   | 5,004  | 4,999        | 1,321,647       | 1,005,908       | 315,739          | 6,585,733      | Mar.                        |
| 204,236            | 184,216   | 5,000  | 4,961        | 1,206,037       | 906,064         | 299,973          | 5,308,494      | Apr.                        |
| 189,732            | 198,582   | 4,792  | 3,964        | 1,139,522       | 817,236         | 322,286          | 5,433,746      | May                         |
| 185,049            | 119,270   | 4,956  | 3,792        | 1,008,804       | 689,724         | 319,080          | 4,700,461      | Jun.                        |
| 209,779            | 204,672   | 5,336  | 3,733        | 1,163,773       | 770,538         | 393,235          | 6,252,489      | Jul.                        |
| 171,002            | 185,046   | 4,435  | 4,205        | 1,093,214       | 728,222         | 364,992          | 5,789,844      | Aug.                        |
| 203,384            | 238,896   | 4,845  | 4,030        | 1,099,868       | 715,867         | 384,001          | 6,139,617      | Sep.                        |
| 198,461            | 214,908   | 5,100  | 5,202        | 1,110,575       | 766,878         | 343,697          | 5,925,263      | Oct.                        |
| 197,270            | 252,516   | 4,812  | 4,604        | 1,228,987       | 884,729         | 344,258          | 5,689,227      | Nov.                        |
| 190,625            | 247,486   | 4,698  | 3,783        | 1,517,652       | 1,144,742       | 372,910          | 6,574,527      | Dec.                        |
|                    |           |        |              |                 |                 |                  |                |                             |
| 176,600            | 212,048   | 4,548  | 4,286        | 1,333,833       | 1,050,518       | 283,315          | 7,212,714      |                             |
| 176,745            | 216,563   | 4,464  | 4,355        | 1,302,856       | 1,039,648       | 263,208          | 6,453,485      | Feb.                        |
| 198,937            | 245,928   | 4,933  | 4,802        | 1,355,950       | 1,044,651       | 311,299          | 6,385,024      | Mar.                        |

Note : P•P is Propane•Propylene; P•B is Propane•Butane ; B•B is Butane•Butylene.

### (7)製造業者·輸入業者品種別、月別消費者·販売業者向販売及び在庫内訳 /

Monthly Inventory and Sales to Consumers, Wholesalers and Retailers by Manufacturers and Importers

|    | Wieling     | inventory and Sai | C3 to O01134 | 111013, 111101 | Coalcio aii | a rectancis | by Mariara | local of 5 ari | a importor | 3         |           |
|----|-------------|-------------------|--------------|----------------|-------------|-------------|------------|----------------|------------|-----------|-----------|
|    |             | 区 分               | 令和1年<br>計    | 平成31年<br>1月    | 2月          | 3月          | 4月         | 令和1年<br>5月     | 6月         | 7月        | 8月        |
|    |             |                   | C.Y. 2019    | Jan. 2019      | Feb.        | Mar.        | Apr.       | May            | Jun.       | Jul.      | Aug.      |
|    |             | 計                 | 58,881,876   | 4,667,747      | 4,425,059   | 4,890,142   | 4,833,064  | 4,761,784      | 4,706,151  | 5,098,470 | 5,740,636 |
| ガ  | 消費者 販売      | 自動車用高級            | 5,607,162    | 456,728        | 412,620     | 460,628     | 479,732    | 469,028        | 448,421    | 471,279   | 551,139   |
| ソ  | 業者向<br>販売   | 自動車用並級            | 53,211,962   | 4,206,864      | 4,007,762   | 4,424,996   | 4,346,998  | 4,286,724      | 4,252,388  | 4,621,261 | 5,184,642 |
|    |             | その他               | 62,752       | 4,155          | 4,677       | 4,518       | 6,334      | 6,032          | 5,342      | 5,930     | 4,855     |
| IJ |             | <del></del>       | 974,580      | 924,761        | 950,365     | 933,592     | 823,196    | 843,786        | 814,858    | 928,892   | 928,947   |
| ン  | 末在庫         | 自動車用高級            | 151,127      | 149,950        | 151,514     | 142,248     | 132,196    | 143,584        | 134,333    | 145,946   | 136,125   |
|    |             | 自動車用並級            | 816,628      | 768,755        | 793,329     | 785,360     | 685,480    | 695,798        | 674,581    | 777,286   | 786,803   |
|    |             | その他               | 6,825        | 6,056          | 5,522       | 5,984       | 5,520      | 4,404          | 5,944      | 5,660     | 6,019     |
|    | 消費者         | 計                 | 51,638,332   | 4,814,296      | 4,257,375   | 4,638,678   | 4,151,261  | 3,970,504      | 3,848,566  | 4,220,958 | 4,440,744 |
| ナ  | ・販売<br>業者向  | 石油化学用             | 51,592,760   | 4,810,812      | 4,254,323   | 4,634,260   | 4,147,693  | 3,967,246      | 3,844,499  | 4,216,261 | 4,437,947 |
| フ  | 販売          | その他               | 45,572       | 3,484          | 3,052       | 4,418       | 3,568      | 3,258          | 4,067      | 4,697     | 2,797     |
| サ  |             | 計                 | 473,286      | 525,217        | 344,911     | 368,176     | 425,407    | 521,485        | 471,020    | 593,386   | 564,209   |
| y  | 末在庫         | 石油化学用             | 473,035      | 525,112        | 344,809     | 368,071     | 425,305    | 521,384        | 470,914    | 593,157   | 563,951   |
|    |             | その他               | 251          | 105            | 102         | 105         | 102        | 101            | 106        | 229       | 258       |
|    |             | 計                 | 2,335,103    | 183,449        | 194,100     | 208,016     | 204,236    | 189,732        | 185,049    | 209,779   | 171,002   |
|    |             | ガソリンエンジン油         | 381,079      | 29,096         | 29,980      | 35,740      | 32,530     | 30,219         | 29,987     | 35,611    | 28,515    |
|    |             | ディーゼルエンジン油        | 227,353      | 16,666         | 19,957      | 22,847      | 18,966     | 17,210         | 16,900     | 20,587    | 16,181    |
|    |             | その他車両用            | 235,054      | 18,813         | 19,964      | 22,345      | 20,222     | 19,065         | 19,300     | 21,118    | 16,688    |
|    | 消費者<br>•販売  | 船舶エンジン油           | 134,591      | 11,045         | 11,397      | 12,299      | 11,059     | 11,512         | 9,926      | 10,829    | 9,558     |
|    | 業者向<br>販売   | 機械油               | 319,019      | 23,269         | 27,970      | 29,844      | 27,732     | 24,500         | 24,773     | 28,099    | 25,100    |
| 潤  |             | 金属加工油             | 151,787      | 12,424         | 12,412      | 12,777      | 13,454     | 11,921         | 12,171     | 13,541    | 12,566    |
|    |             | 電気絶縁油             | 57,367       | 4,197          | 3,264       | 6,039       | 5,916      | 5,010          | 4,616      | 4,921     | 3,640     |
|    |             | その他特定用途向け         | 551,498      | 45,363         | 47,761      | 45,851      | 50,236     | 46,532         | 44,856     | 50,832    | 35,927    |
| 滑  |             | その他               | 277,355      | 22,576         | 21,395      | 20,274      | 24,121     | 23,763         | 22,520     | 24,241    | 22,827    |
|    |             | 計                 | 290,480      | 291,979        | 293,263     | 297,917     | 290,281    | 291,932        | 291,795    | 286,481   | 286,941   |
|    |             | ガソリンエンジン油         | 21,764       | 23,222         | 23,492      | 23,151      | 23,338     | 23,889         | 23,987     | 24,357    | 22,959    |
|    |             | ディーゼルエンジン油        | 10,336       | 10,455         | 10,212      | 10,420      | 10,712     | 10,441         | 10,886     | 10,810    | 10,566    |
| 油  |             | その他車両用            | 20,458       | 18,240         | 18,635      | 19,164      | 20,289     | 19,997         | 20,616     | 20,340    | 20,736    |
|    | 末在庫         | 船舶エンジン油           | 10,478       | 11,845         | 11,507      | 11,307      | 12,248     | 11,149         | 11,045     | 9,971     | 8,993     |
|    | 7 1 - 1-12/ | 機械油               | 18,056       | 18,129         | 17,638      | 17,977      | 17,696     | 18,654         | 18,876     | 18,607    | 18,324    |
|    |             | 金属加工油             | 13,086       | 14,799         | 14,649      | 14,241      | 13,923     | 15,251         | 14,051     | 14,502    | 14,216    |
|    |             | 電気絶縁油             | 4,682        | 2,831          | 4,193       | 5,248       | 4,589      | 3,945          | 3,170      | 3,223     | 3,938     |
|    |             | その他特定用途向け         | 112,184      | 112,124        | 112,292     | 111,770     | 109,510    | 103,269        | 106,288    | 97,770    | 102,285   |
|    |             | その他               | 79,436       | 80,334         | 80,645      | 84,639      | 77,976     | 85,337         | 82,876     | 86,901    | 84,924    |

(単位:kl/Unit:kl)

|           |           |           |           |            | (単位       | Z:kl/Unit:kl) |                                      |            |             |
|-----------|-----------|-----------|-----------|------------|-----------|---------------|--------------------------------------|------------|-------------|
| 9月        | 10月       | 11月       | 12月       | 令和2年<br>1月 | 2月        | 3月            | Category                             |            |             |
| Sep.      | Oct.      | Nov.      | Dec.      | Jan. 2020  | Feb.      | Mar.          |                                      | 1          | I           |
| 5,141,964 | 4,661,239 | 4,789,138 | 5,166,482 | 4,433,521  | 4,465,983 | 4,451,796     | Total                                |            |             |
| 502,544   | 425,262   | 444,593   | 485,188   | 412,837    | 412,229   | 422,040       | Premium Gasoline                     | Sale       |             |
| 4,633,913 | 4,230,482 | 4,339,349 | 4,676,583 | 4,016,139  | 4,049,354 | 4,024,714     | Regular Gasoline                     |            |             |
| 5,507     | 5,495     | 5,196     | 4,711     | 4,545      | 4,400     | 5,042         | Others                               |            | Gasoline    |
| 866,575   | 927,081   | 962,387   | 974,580   | 1,028,759  | 1,019,904 | 1,091,941     | Total                                |            |             |
| 134,421   | 148,633   | 160,902   | 151,127   | 160,625    | 147,556   | 144,974       | Premium Gasoline                     | Inventory  |             |
| 726,874   | 772,974   | 794,978   | 816,628   | 861,661    | 865,257   | 939,303       | Regular Gasoline                     | iniventory |             |
| 5,280     | 5,474     | 6,507     | 6,825     | 6,473      | 7,091     | 7,664         | Others                               |            |             |
| 4,034,959 | 4,273,900 | 4,296,684 | 4,690,407 | 4,438,778  | 4,236,364 | 4,063,073     | Total                                |            |             |
| 4,032,094 | 4,269,559 | 4,293,005 | 4,685,061 | 4,433,736  | 4,232,111 | 4,058,658     | Petrochemical Use                    | Sale       |             |
| 2,865     | 4,341     | 3,679     | 5,346     | 5,042      | 4,253     | 4,415         | Others                               |            | Naphtha     |
| 433,205   | 389,615   | 438,524   | 473,286   | 513,504    | 330,582   | 428,161       | Total                                |            |             |
| 432,963   | 389,376   | 436,777   | 473,035   | 513,258    | 330,331   | 428,068       | Petrochemical Use                    | Inventory  |             |
| 242       | 239       | 1,747     | 251       | 246        | 251       | 93            | Others                               |            |             |
| 203,384   | 198,461   | 197,270   | 190,625   | 176,600    | 176,745   | 198,937       | Total                                |            |             |
| 34,417    | 30,596    | 32,193    | 32,195    | 29,070     | 29,458    | 35,681        | Gasoline Engine Oil                  |            |             |
| 22,563    | 18,075    | 18,792    | 18,609    | 16,405     | 16,233    | 21,493        | Diesel Engine Oil                    |            |             |
| 20,577    | 19,452    | 19,203    | 18,307    | 17,903     | 18,412    | 20,612        | Other Lubricating Oil for Automobile |            |             |
| 10,215    | 11,296    | 11,921    | 13,534    | 11,460     | 11,227    | 12,538        | Marine Diesel Engine Oil             |            |             |
| 27,983    | 26,665    | 27,021    | 26,063    | 23,200     | 22,434    | 26,486        | Mechanical Oil                       | Sale       |             |
| 12,786    | 12,751    | 12,113    | 12,871    | 11,157     | 12,528    | 12,137        | Metal Working Oil                    |            |             |
| 4,969     | 5,583     | 4,658     | 4,554     | 3,931      | 3,017     | 4,859         | Electrical Insulating Oil            |            |             |
| 45,216    | 48,594    | 46,435    | 43,895    | 40,831     | 42,811    | 44,924        | Other Specific Lubricating Oil       |            |             |
| 24,658    | 25,449    | 24,934    | 20,597    | 22,643     | 20,625    | 20,207        | Other Lubricating Oil                |            | Lubricating |
| 282,863   | 282,845   | 293,587   | 290,480   | 292,334    | 289,045   | 299,965       | Total                                |            | Oil         |
| 20,976    | 22,393    | 22,335    | 21,764    | 21,545     | 22,076    | 21,685        | Gasoline Engine Oil                  |            |             |
| 9,746     | 10,582    | 10,367    | 10,336    | 10,460     | 10,787    | 10,099        | Diesel Engine Oil                    |            |             |
| 19,004    | 19,294    | 19,086    | 20,458    | 18,926     | 18,642    | 18,973        | Other Lubricating Oil for Automobile |            |             |
| 9,093     | 9,520     | 9,872     | 10,478    | 10,041     | 10,369    | 10,305        | Marine Diesel Engine Oil             |            |             |
| 17,322    | 18,176    | 17,515    | 18,056    | 18,078     | 17,816    | 16,974        |                                      | Inventory  |             |
| 12,620    | 13,641    | 13,686    | 13,086    | 13,857     | 14,014    | 13,300        |                                      |            |             |
| 4,848     | 5,139     | 5,127     | 4,682     | 4,590      | 3,840     | 3,718         | Electrical Insulating Oil            |            |             |
| 100,477   | 104,789   | 110,581   | 112,184   | 106,956    | 108,661   | 115,438       | Other Specific Lubricating Oil       |            |             |
| 88,777    | 79,311    | 85,018    | 79,436    | 87,881     | 82,840    | 89,473        | Other Lubricating Oil                |            |             |

### 参 考 資 料

1. 石油備蓄量推移 / Changes in Oil Stock

| 1. 日阳师田主压沙 | 7 Gridinges III Gil | 民間備蓄           | Private                        |              |                 | 国家備蓄           |
|------------|---------------------|----------------|--------------------------------|--------------|-----------------|----------------|
| 年 月        |                     |                | 計 Total                        |              |                 |                |
|            | 原油<br>Crude Oil     | 製品<br>Products | 製品換算<br>Products<br>Equivalent | 備蓄日数<br>Days | 原油<br>Crude Oil | 製品<br>Products |
|            |                     |                |                                |              |                 |                |
| 平成31年 1月   | 1,462               | 1,716          | 3,105                          | 87           | 4,733           | 143            |
| 2          | 1,530               | 1,606          | 3,059                          | 87           | 4,722           | 143            |
| 3          | 1,522               | 1,507          | 2,953                          | 85           | 4,701           | 143            |
| 4          | 1,536               | 1,542          | 3,001                          | 87           | 4,701           | 143            |
| 令和 1年 5    | 1,646               | 1,598          | 3,162                          | 92           | 4,700           | 143            |
| 6          | 1,483               | 1,646          | 3,055                          | 90           | 4,701           | 143            |
| 7          | 1,689               | 1,687          | 3,291                          | 96           | 4,700           | 143            |
| 8          | 1,583               | 1,813          | 3,316                          | 98           | 4,700           | 143            |
| 9          | 1,431               | 1,705          | 3,065                          | 91           | 4,672           | 143            |
| 10         | 1,503               | 1,770          | 3,197                          | 95           | 4,673           | 143            |
| 11         | 1,453               | 1,775          | 3,156                          | 94           | 4,674           | 143            |
| 12         | 1,566               | 1,663          | 3,150                          | 94           | 4,675           | 143            |
| 令和 2年 1月   | 1,311               | 1,740          | 2,985                          | 90           | 4,674           | 143            |
| 2          | 1,410               | 1,591          | 2,931                          | 88           | 4,674           | 143            |
| 3          | 1,373               | 1,542          | 2,846                          | 86           | 4,675           | 143            |

注1:原油の製品換算は原油量に0.95を乗じたものである。

注2:資源エネルギー庁調べ。

2. 石油輸入価格推移 / Customs Clearance Prices of Crude Oil and Petroleum Products(CIF)

|          | 原<br>Crud       |                           | ナフサ<br>Naphtha  | A重油<br>Fuel Oil A | C重油<br>Fuel Oil C | 液化石油ガス<br>LPG   |
|----------|-----------------|---------------------------|-----------------|-------------------|-------------------|-----------------|
| 年 月      | (円/kl) (yen/kl) | ( ドル/バレル)<br>( \$/barrel) | (円/kl) (yen/kl) | (円/kl) (yen/kl)   | (円/kl) (yen/kl)   | (円/t) (yen/ton) |
|          |                 |                           |                 |                   |                   |                 |
| 平成31年 1月 | 43,110          | 62.68                     | 40,108          | 52,548            | 50,585            | 53,162          |
| 2        | 42,961          | 62.30                     | 37,752          | -                 | 50,627            | 51,640          |
| 3        | 45,970          | 65.74                     | 39,734          | 56,805            | 50,334            | 54,832          |
| 4        | 48,150          | 68.88                     | 42,280          | -                 | -                 | 57,626          |
| 令和 1年 5  | 51,037          | 73.09                     | 44,209          | 57,274            | 53,409            | 58,447          |
| 6        | 50,014          | 72.90                     | 43,704          | 51,669            | 53,807            | 52,997          |
| 7        | 45,741          | 67.34                     | 39,217          | 54,300            | -                 | 49,264          |
| 8        | 45,388          | 67.33                     | 38,263          | 51,360            | -                 | 42,447          |
| 9        | 43,125          | 64.29                     | 37,209          | 53,236            | 56,756            | 41,856          |
| 10       | 44,134          | 65.09                     | 37,026          | 53,339            | -                 | 44,757          |
| 11       | 44,436          | 64.94                     | 39,158          | 53,556            | 52,099            | 47,032          |
| 12       | 46,076          | 67.24                     | 41,249          | 54,504            | -                 | 51,849          |
| 令和 2年 1月 | 48,354          | 70.33                     | 43,745          | 54,406            | 70,803            | 55,327          |
| 2        | 48,648          | 70.63                     | 44,024          | -                 | -                 | 54,550          |
| 3        | 42,228          | 62.16                     | 40,799          | 32,502            | _                 | 45,518          |

注1:出典は財務省貿易統計。

注2:原油(ドル/バレル)は石油連盟「石油資料月報」による。

注3:ナフサは石化用ナフサの輸入価格。

注4:A重油は農林漁業用の輸入価格。

注5:C重油は低硫黄C重油の輸入価格。

### Reference

| ()H( / | 1.1 /1      | 0.1.11   | thousand | 1.1\ |
|--------|-------------|----------|----------|------|
| (里1)/: | - Л K I / I | Unit: IU | thousand | KI)  |

| Government                                |              | 産油国共同           | 備蓄 Joint oil stor              | age projects | 合計                             | Total        |                 |
|---|--------------|-----------------|--------------------------------|--------------|--------------------------------|--------------|-----------------|
| 計 Total<br>製品換算<br>Products<br>Equivalent | 備蓄日数<br>Days | 原油<br>Crude Oil | 製品換算<br>Products<br>Equivalent | 備蓄日数<br>Days | 製品換算<br>Products<br>Equivalent | 備蓄日数<br>Days | Year<br>& Month |
|   |              |                 |                                |              |                                |              |                 |
| 4,639                                     | 131          | 219             | 208                            | 6            | 7,952                          | 224          | Jan. 2019       |
| 4,629                                     | 131          | 219             | 208                            | 6            | 7,895                          | 224          | Feb.            |
| 4,609                                     | 132          | 193             | 183                            | 5            | 7,745                          | 222          | Mar.            |
| 4,609                                     | 133          | 193             | 183                            | 5            | 7,793                          | 225          | Apr.            |
| 4,608                                     | 134          | 193             | 183                            | 5            | 7,953                          | 232          | May             |
| 4,609                                     | 135          | 193             | 183                            | 5            | 7,846                          | 231          | Jun.            |
| 4,608                                     | 135          | 182             | 173                            | 5            | 8,072                          | 236          | Jul.            |
| 4,608                                     | 136          | 150             | 142                            | 4            | 8,066                          | 238          | Aug.            |
| 4,582                                     | 135          | 150             | 142                            | 4            | 7,789                          | 230          | Sep.            |
| 4,583                                     | 136          | 110             | 104                            | 3            | 7,884                          | 234          | Oct.            |
| 4,583                                     | 137          | 141             | 134                            | 4            | 7,874                          | 235          | Nov.            |
| 4,584                                     | 137          | 126             | 120                            | 4            | 7,854                          | 234          | Dec.            |
| 4,584                                     | 138          | 126             | 120                            | 4            | 7,688                          | 231          | Jan. 2020       |
| 4,584                                     | 138          | 126             | 120                            | 4            | 7,634                          | 229          | Feb.            |
| 4,584                                     | 138          | 194             | 184                            | 6            | 7,614                          |              | Mar.            |

Note1: Products Equivalent = Crude Oil \* 0.95

Note2: The source is Agency for Natural Resources and Energy.

| 液化天然ガス<br>LNG   | Year      |
|-----------------|-----------|
| (円/t) (yen/ton) | & Month   |
|                 |           |
| 63,308          | Jan. 2019 |
| 62,884          | Feb.      |
| 60,953          | Mar.      |
| 55,607          | Apr.      |
| 54,666          | May       |
| 53,068          | Jun.      |
| 53,300          | Jul.      |
| 56,053          | Aug.      |
| 52,884          | Sep.      |
| 52,309          | Oct.      |
| 53,130          | Nov.      |
| 53,338          | Dec.      |
| 52,514          | Jan. 2019 |
| 52,910          | Feb.      |
| 53,358          | Mar.      |

Note1: The source is Ministry of Finance.

Note2: Numeric Value of \$/barrel by Petroleum Association of Japan.

Note3: The import price of naphtha is for petrochemistry.

Note4: The import price of fuel oil A is for agriculture, forestry and fishery.

Note5: The import price of fuel oil  $\boldsymbol{C}$  shows the price of low sulfur spec.

### 3. 原油契約期間別、供給者区分別、地域別、国別輸入 / Import of Crude Oil by Contract, Supplier, Area and Country (1)原油契約期間別、月別輸入、CIF総額、平均API度及び平均硫黄分 /

 $Import\ of\ Crude\ Oil,\ Value\ (CIF), Average\ API\ \ gravity\ and\ Average\ Sulfur\ by\ Month\ and\ Contract$ 

| Import of   | Grude Oil, Va | 輸入量()            | :1)              | gravity a            | С          | IF総額(千ドル                      | )                | ontract                        |                            |      |                |
|-------------|---------------|------------------|------------------|----------------------|------------|-------------------------------|------------------|--------------------------------|----------------------------|------|----------------|
|             | I:            | mport of Crude   | Oil (kl)         |                      | Va         | lue (CIF) (10 <sup>3</sup> \$ | )                | 平均<br>API度                     | 平均<br>硫黄分                  | Υe   | ear,           |
| 年・期・月       | 合計            | 長期契約             | スポット契約           | スポット<br>比率           | 合計         | 長期契約                          | スポット契約           |                                |                            | Qu   | arter<br>Ionth |
|             | Total         | Term<br>Contract | Spot<br>Contract | Spot<br>Ratio<br>(%) | Total      | Term<br>Contract              | Spot<br>Contract | Avg. API<br>gravity<br>(60° F) | Average<br>Sulfur<br>(wt%) |      |                |
| 平成27年       | 195,873,223   | 136,622,661      | 59,250,562       | 30.2                 | 66,773,806 | 46,423,033                    | 20,350,773       | 36.00                          | 1.45                       | C.Y. | 2015           |
| 平成28        | 192,723,682   | 134,099,183      | 58,624,499       | 30.4                 | 50,659,577 | 35,007,958                    | 15,651,619       | 35.92                          | 1.54                       | C.Y. | 2016           |
| 平成29        | 187,638,721   | 126,864,372      | 60,774,349       | 32.4                 | 64,231,061 | 43,343,481                    | 20,887,580       | 35.82                          | 1.52                       | C.Y. | 2017           |
| 平成30        | 177,477,098   | 122,516,011      | 54,961,087       | 31.0                 | 81,322,765 | 56,152,141                    | 25,170,624       | 35.81                          | 1.54                       | C.Y. | 2018           |
| 令和 1        | 175,488,885   | 122,776,302      | 52,712,583       | 30.0                 | 73,679,149 | 51,399,120                    | 22,280,029       | 36.47                          | 1.43                       | C.Y. | 2019           |
| 平成30年度      | 177,042,853   | 124,468,593      | 52,574,260       | 29.7                 | 80,289,747 | 56,320,367                    | 23,969,380       | 35.89                          | 1.51                       | F.Y. | 2018           |
| 令和 1        | 173,043,632   | 118,263,300      | 54,780,332       |                      | 73,099,975 | 49,756,973                    | 23,343,002       | 36.63                          |                            |      | 2019           |
|             |               | , ,              | , ,              |                      | , ,        |                               | , ,              |                                |                            |      |                |
| 平成31年 1~ 3月 | 45,620,835    | 34,608,801       | 11,012,034       | 24.1                 | 18,302,608 | 13,877,988                    | 4,424,620        | 36.07                          | 1.49                       | Q1   | 2019           |
| 4∼ 6        | 42,724,871    | 28,969,686       | 13,755,185       | 32.2                 | 19,233,633 | 13,007,485                    | 6,226,148        | 36.82                          | 1.41                       | Q2   |                |
| 令和 1年 7~ 9  | 43,597,221    | 28,287,348       | 15,309,873       | 35.1                 | 18,029,157 | 11,686,723                    | 6,342,434        | 36.33                          | 1.40                       | Q3   |                |
| 10~12       | 43,545,958    | 30,910,467       | 12,635,491       | 29.0                 | 18,113,751 | 12,826,924                    | 5,286,827        | 36.71                          | 1.42                       | Q4   |                |
| 令和 2年 1~ 3月 | 43,175,582    | 30,095,799       | 13,079,783       | 30.3                 | 17,723,434 | 12,235,841                    | 5,487,593        | 36.66                          | 1.45                       | Q1   | 2020           |
|             |               |                  |                  |                      |            |                               |                  |                                |                            |      |                |
| 平成31年 1月    | 16,019,659    | 12,391,606       | 3,628,053        | 22.6                 | 6,224,944  | 4,813,765                     | 1,411,179        | 36.34                          | 1.45                       | Jan. | 2019           |
| 2           | 13,769,988    | 10,179,240       | 3,590,748        | 26.1                 | 5,396,812  | 3,987,727                     | 1,409,085        | 35.93                          | 1.50                       | Feb. |                |
| 3           | 15,831,188    | 12,037,955       | 3,793,233        | 24.0                 | 6,680,852  | 5,076,496                     | 1,604,356        | 35.91                          | 1.51                       | Mar. |                |
| 4           | 14,475,565    | 10,711,426       | 3,764,139        | 26.0                 | 6,370,301  | 4,687,078                     | 1,683,223        | 35.89                          | 1.58                       | Apr. |                |
| 令和 1年 5     | 14,999,708    | 9,379,860        | 5,619,848        | 37.5                 | 6,917,091  | 4,323,433                     | 2,593,658        | 37.34                          | 1.34                       | May  |                |
| 6           | 13,249,598    | 8,878,400        | 4,371,198        | 33.0                 | 5,946,241  | 3,996,974                     | 1,949,267        | 37.24                          | 1.31                       | Jun. |                |
| 7           | 15,122,411    | 10,100,543       | 5,021,868        | 33.2                 | 6,301,154  | 4,210,535                     | 2,090,619        | 36.34                          | 1.39                       | Jul. |                |
| 8           | 15,289,169    | 9,554,863        | 5,734,306        | 37.5                 | 6,419,871  | 4,010,804                     | 2,409,067        | 36.09                          | 1.43                       | Aug. |                |
| 9           | 13,185,641    | 8,631,942        | 4,553,699        | 34.5                 | 5,308,132  | 3,465,384                     | 1,842,748        | 36.58                          | 1.38                       | Sep. |                |
| 10          | 13,623,925    | 10,015,716       | 3,608,209        | 26.5                 | 5,588,498  | 4,100,233                     | 1,488,265        | 36.84                          | 1.39                       | Oct. |                |
| 11          | 14,033,336    | 10,061,250       | 3,972,086        | 28.3                 | 5,732,114  | 4,107,427                     | 1,624,687        | 36.99                          | 1.40                       | Nov. |                |
| 12          | 15,888,697    | 10,833,501       | 5,055,196        | 31.8                 | 6,793,139  | 4,619,264                     | 2,173,875        | 36.36                          | 1.47                       | Dec. |                |
| 令和 2年 1月    | 14,533,624    | 10,159,012       | 4,374,612        | 30.1                 | 6,471,812  | 4,518,019                     | 1,953,793        | 36.36                          | 1.49                       | Jan. | 2020           |
| 2           | 13,242,909    | 8,095,964        | 5,146,945        | 38.9                 | 5,797,930  | 3,550,285                     | 2,247,645        | 36.46                          | 1.45                       | Feb. |                |
| 3           | 15,399,049    | 11,840,823       | 3,558,226        | 23.1                 | 5,453,692  | 4,167,537                     | 1,286,155        | 37.12                          | 1.41                       | Mar. |                |

注:出典は資源エネルギー庁「石油輸入調査」。

NOTE: The source is "The oil import survey" by Agency for Natural Resources and Energy.

| (2)原油供給者区   | (2)原油供給者区分別、月別輸入 / Import of Crude Oil by Month and Supplier (単位:kl/Unit:kl) |           |                          |                              |   |                           |      |                             |  |  |  |
|-------------|--|-----------|--------------------------|------------------------------|---|---------------------------|------|-----------------------------|--|--|--|
| 年·期·月       | 合計   | メジャーズ     | 米系独立会社                   | 米系以外の<br>独立会社                | 産油国政府                                   | 邦系石油<br>開発会社              |      | Year,<br>Quarter<br>z Month |  |  |  |
|             | Total  | Majors    | American<br>Independence | Non American<br>Independence | Oil Producer<br>Country's<br>Government | Japanese<br>Oil Developer | 0    |                             |  |  |  |
| 平成27年       | 195,873,223  | 9,241,037 | 1,291,049                | 15,446,744                   | 162,328,577                             | 7,565,816                 | C.Y. | 2015                        |  |  |  |
| 平成28        | 192,723,682  | 9,429,803 | 740,017                  | 10,863,171                   | 163,600,510                             | 8,090,181                 | C.Y. | 2016                        |  |  |  |
| 平成29        | 187,638,721  | 8,468,246 | 2,318,497                | 7,246,619                    | 161,400,777                             | 8,204,582                 | C.Y. | 2017                        |  |  |  |
| 平成30        | 177,477,098  | 5,200,552 | 1,951,792                | 6,673,984                    | 154,204,758                             | 9,446,012                 | C.Y. | 2018                        |  |  |  |
| 令和 1        | 175,488,885  | 4,063,698 | 1,238,908                | 7,189,789                    | 154,269,884                             | 8,726,606                 | C.Y. | 2019                        |  |  |  |
|             |  |           |                          |                              |   |                           |      |                             |  |  |  |
| 平成30年度      | 177,042,853  | 4,640,609 | 2,402,140                | 6,625,194                    | 154,285,904                             | 9,089,006                 | F.Y. | 2018                        |  |  |  |
| 令和 1        | 173,043,632  | 3,978,829 | 1,058,145                | 6,341,382                    | 152,708,954                             | 8,956,322                 | F.Y. | 2019                        |  |  |  |
|             |  |           |                          |                              |   |                           |      |                             |  |  |  |
| 平成31年 1~ 3月 | 45,620,835   | 743,534   | 609,198                  | 1,875,669                    | 40,398,587                              | 1,993,847                 | Q1   | 2019                        |  |  |  |
| 4∼ 6        | 42,724,871   | 1,107,221 | 334,345                  | 1,568,247                    | 37,340,321                              | 2,374,737                 | Q2   |                             |  |  |  |
| 令和 1年 7~ 9  | 43,597,221   | 1,263,217 | 184,229                  | 1,916,056                    | 37,973,359                              | 2,260,360                 | Q3   |                             |  |  |  |
| 10~12       | 43,545,958   | 949,726   | 111,136                  | 1,829,817                    | 38,557,617                              | 2,097,662                 | Q4   |                             |  |  |  |
| 令和 2年 1~ 3月 | 43,175,582   | 658,665   | 428,435                  | 1,027,262                    | 38,837,657                              | 2,223,563                 | Q1   | 2020                        |  |  |  |
|             |  |           |                          |                              |   |                           |      |                             |  |  |  |
| 平成31年 1月    | 16,019,659   | 457,579   | 209,045                  | 664,585                      | 14,090,220                              | 598,230                   | Jan. | 2019                        |  |  |  |
| 2           | 13,769,988   | 174,945   | 241,855                  | 414,194                      | 12,131,422                              | 807,572                   | Feb. |                             |  |  |  |
| 3           | 15,831,188   | 111,010   | 158,298                  | 796,890                      | 14,176,945                              | 588,045                   | Mar. |                             |  |  |  |
| 4           | 14,475,565   | 279,671   | -                        | 661,243                      | 12,838,351                              | 696,300                   | Apr. |                             |  |  |  |
| 令和 1年 5     | 14,999,708   | 425,083   | 165,877                  | 515,528                      | 13,034,759                              | 858,461                   | May  |                             |  |  |  |
| 6           | 13,249,598   | 402,467   | 168,468                  | 391,476                      | 11,467,211                              | 819,976                   | Jun. |                             |  |  |  |
| 7           | 15,122,411   | 621,991   | -                        | 762,153                      | 13,048,490                              | 689,777                   | Jul. |                             |  |  |  |
| 8           | 15,289,169   | 415,486   | 184,229                  | 631,124                      | 13,041,158                              | 1,017,172                 | Aug. |                             |  |  |  |
| 9           | 13,185,641   | 225,740   | _                        | 522,779                      | 11,883,711                              | 553,411                   | Sep. |                             |  |  |  |
| 10          | 13,623,925   | 277,203   | -                        | 500,025                      | 12,274,216                              | 572,481                   | Oct. |                             |  |  |  |
| 11          | 14,033,336   | 110,447   | 111,136                  | 952,547                      | 12,052,000                              | 807,206                   | Nov. |                             |  |  |  |
| 12          | 15,888,697   | 562,076   | _                        | 377,245                      | 14,231,401                              | 717,975                   | Dec. |                             |  |  |  |
| 令和 2年 1月    | 14,533,624   | 319,331   | -                        | 314,644                      | 13,121,521                              | 778,128                   | Jan. | 2020                        |  |  |  |
| 2           | 13,242,909   | 339,334   | 214,959                  | 357,880                      | 11,906,193                              | 424,543                   | Feb. |                             |  |  |  |
| 3           | 15,399,049   | -         | 213,476                  | 354,738                      | 13,809,943                              | 1,020,892                 | Mar. |                             |  |  |  |

注:出典は資源エネルギー庁「石油輸入調査」。

NOTE: The source is "The oil import survey" by Agency for Natural Resources and Energy.

### (3)原油国別、契約期間別輸入、平均API度及び平均硫黄分(令和1年)/

Import of Crude Oil, Average API gravity and Average Sulfur by Country and Contract(C.Y.2019)

| 区分       |             |              | ) Import of Cr   |                  | ,                 | 平均<br>API度          | 平均 硫黄分         |                          |
|----------|-------------|--------------|------------------|------------------|-------------------|---------------------|----------------|--------------------------|
|          | 合計          | 構成比          | 長期契約             | スポット契約           | スポット比率            | Avg. API<br>gravity | Avg.<br>Sulfur | Country                  |
| 国名       | Total       | Share<br>(%) | Term<br>Contract | Spot<br>Contract | Spot<br>Ratio (%) | (60° F)             | (wt%)          |                          |
| 合 計      | 175,488,885 | 100.0        | 122,776,302      | 52,712,583       | 30.0              | 36.47               | 1.43           | Total                    |
| カザフスタン   | 1,092,458   | 0.6          | X                | X                | X                 | 46.50               | 0.57           | Kazakhstan               |
| イラン      | 2,719,294   | 1.5          | X                | X                | X                 | 30.63               | 2.27           | Iran                     |
| バーレーン    | 2,911,341   | 1.7          | X                | X                | X                 | 29.04               | 2.67           | Bahrain                  |
| サウジアラビア  | 61,967,631  | 35.3         | 57,336,072       | 4,631,559        | 7.5               | 36.00               | 1.64           | Saudi Arabia             |
| クウェート    | 14,692,639  | 8.4          | 14,232,940       | 459,699          | 3.1               | 34.04               | 2.18           | Kuwait                   |
| カタール     | 15,567,254  | 8.9          | 7,387,081        | 8,180,173        | 52.5              | 39.03               | 1.46           | Qatar                    |
| オマーン     | 3,352,539   | 1.9          | X                | X                | X                 | 32.28               | 1.26           | Oman                     |
| アラブ首長国連邦 | 52,366,989  | 29.8         | 30,729,400       | 21,637,589       | 41.3              | 38.61               | 1.11           | United Arab Emirates     |
| ロシア      | 8,915,306   | 5.1          | 3,657,123        | 5,258,183        | 59.0              | 36.72               | 0.34           | Russia                   |
| アメリカ合衆国  | 3,691,955   | 2.1          | X                | X                | X                 | 42.22               | 0.24           | United States of America |
| エクアドル    | 2,200,792   | 1.3          | -                | 2,200,792        | 100.0             | 17.22               | 2.09           | Ecuador                  |
| オーストラリア  | 416,430     | 0.2          | X                | X                | Х                 | 32.26               | 0.09           | Australia                |
| その他      | 5,594,257   | 3.2          | 2,747,982        | 2,846,275        | 50.9              | 31.89               | 1.72           | Others                   |

注1:出典は資源エネルギー庁「石油輸入調査」。

注2:2社以下の集計数量に係る箇所は、秘匿措置(X)を講じている。

注3:「その他」は、輸入実績が2社以下の国。令和1年の内訳は、ベトナム、マレーシア、ブルネイ、インドネシア、イラク、カナダ、メキシコ、コロンビア、アルジェリア、カメルーン、ガボン、アンゴラ、パプアニューギニア。

NOTE1: The source is "The oil import survey" by Agency for Natural Resources and Energy.

NOTE2: As for sign of "X", the number of companies means two or less. Therefore, import volume does not describe the kind of the contract clearly.

NOTE3: Others include Viet Nam, Malaysia, Brunei, Indonesia, Iraq, Canada, Mexico, Colombia, Algeria, Cameroon, Gabon, Angola, Papua New Guinea.

The number of companies that imported it from these countries is two or less.

### (4)原油国別、契約期間別輸入、平均API度及び平均硫黄分(令和1年度)/

Import of Crude Oil, Average API gravity and Average Sulfur by Country and Contract(F.Y.2019)

|          | 区分 | 1480 711 2 81 | -     | ) Import of Cr   |                   |         | 平均<br>API度          | 平均<br>硫黄分      |                          |
|----------|----|---------------|-------|------------------|-------------------|---------|---------------------|----------------|--------------------------|
|          |    | 合計            | 構成比   | 長期契約             | スポット契約            | スポット比率  | Avg. API<br>gravity | Avg.<br>Sulfur | Country                  |
| 国名       |    |               |       | Spot<br>Contract | Spot<br>Ratio (%) | (60° F) | (wt%)               |                |                          |
| 合 計      |    | 173,043,632   | 100.0 | 118,263,300      | 54,780,332        | 31.7    | 36.63               | 1.42           | Total                    |
| カザフスタン   |    | 1,639,334     | 0.9   | X                | X                 | X       | 46.44               | 0.57           | Kazakhstan               |
| イラン      |    | 675,915       | 0.4   | 675,915          | -                 | _       | 29.73               | 2.33           | Iran                     |
| バーレーン    |    | 2,435,815     | 1.4   | _                | 2,435,815         | 100.0   | 29.03               | 2.66           | Bahrain                  |
| サウジアラビア  |    | 58,969,806    | 34.1  | 54,952,331       | 4,017,475         | 6.8     | 35.92               | 1.65           | Saudi Arabia             |
| クウェート    |    | 15,433,595    | 8.9   | 15,239,407       | 194,188           | 1.3     | 33.74               | 2.22           | Kuwait                   |
| カタール     |    | 16,061,501    | 9.3   | 7,052,462        | 9,009,039         | 56.1    | 38.79               | 1.48           | Qatar                    |
| オマーン     |    | 2,935,373     | 1.7   | X                | X                 | X       | 32.29               | 1.28           | Oman                     |
| アラブ首長国連邦 |    | 56,523,849    | 32.7  | 31,823,440       | 24,700,409        | 43.7    | 38.66               | 1.10           | United Arab Emirates     |
| ロシア      |    | 8,248,029     | 4.8   | 3,539,447        | 4,708,582         | 57.1    | 36.98               | 0.33           | Russia                   |
| アメリカ合衆国  |    | 2,700,233     | 1.6   | X                | X                 | X       | 43.17               | 0.16           | United States of America |
| エクアドル    |    | 2,191,028     | 1.3   | X                | X                 | X       | 17.14               | 2.08           | Ecuador                  |
| オーストラリア  |    | 397,131       | 0.2   | X                | X                 | X       | 32.89               | 0.09           | Australia                |
| その他      |    | 4,832,023     | 2.8   | 2,142,700        | 2,689,323         | 55.7    | 32.59               | 1.66           | Others                   |

注1:出典は資源エネルギー庁「石油輸入調査」。

注2:2社以下の集計数量に係る箇所は、秘匿措置(X)を講じている。

注3:「その他」は、輸入実績が2社以下の国。令和1年度の内訳は、ベトナム、マレーシア、ブルネイ、インドネシア、イラク、カナダ、メキシコ、アルジェリア、リビア、カメルーン、ガボン、アンゴラ、パプアニューギニア。

NOTE1: The source is "The oil import survey" by Agency for Natural Resources and Energy.

NOTE2: As for sign of "X", the number of companies means two or less. Therefore, import volume does not describe the kind of the contract clearly.

 $NOTE 3: Others\ include\ Viet\ Nam, Malaysia, Brunei, Indonesia, Iraq, Canada, Mexico, Algeria, Libya, Cameroon, Gabon, Angola, Papua\ New\ Guinea.$ 

The number of companies that imported it from these countries is two or less.

(5)原油国別、契約期間別、CIF総額(令和1年) / Import of Crude Oil Value(CIF) by Country and Contract(C.Y.2019)

| 区分       | 1           | CIF総額(千ドル) (10 <sup>3</sup> 5 | 3)            |                          |
|----------|-------------|-------------------------------|---------------|--------------------------|
|          | 合計          | 長期契約                          | スポット契約        | Country                  |
| 国名       | Total Value | Term Contract                 | Spot Contract |                          |
| 合 計      | 73,679,149  | 51,399,120                    | 22,280,029    | Total                    |
|          |             |                               |               |                          |
| カザフスタン   | 478,618     | X                             | X             | Kazakhstan               |
| イラン      | 1,096,145   | X                             | X             | Iran                     |
| バーレーン    | 1,191,160   | X                             | X             | Bahrain                  |
| サウジアラビア  | 25,949,859  | 24,012,729                    | 1,937,130     | Saudi Arabia             |
| クウェート    | 6,121,381   | 5,936,815                     | 184,566       | Kuwait                   |
| カタール     | 6,463,467   | 3,061,003                     | 3,402,464     | Qatar                    |
| オマーン     | 1,416,533   | X                             | X             | Oman                     |
| アラブ首長国連邦 | 22,191,496  | 12,936,199                    | 9,255,297     | United Arab Emirates     |
| ロシア      | 3,798,763   | 1,560,769                     | 2,237,994     | Russia                   |
| アメリカ合衆国  | 1,561,075   | X                             | X             | United States of America |
| エクアドル    | 885,159     | _                             | 885,159       | Ecuador                  |
| オーストラリア  | 190,982     | X                             | X             | Australia                |
| その他      | 2,334,511   | 1,123,715                     | 1,210,796     | Others                   |

注1:出典は資源エネルギー庁「石油輸入調査」。

注2:2社以下の集計金額に係る箇所は、秘匿措置(X)を講じている。

注3:「その他」は、輸入実績が2社以下の国。令和1年の内訳は、ベトナム、マレーシア、ブルネイ、インドネシア、イラク、カナダ、メキシコ、コロンビア、 アルジェリア、カメルーン、ガボン、アンゴラ、パプアニューギニア。

 ${\tt NOTE1:} The \ source \ is \ "The \ oil \ import \ survey" by \ Agency \ for \ Natural \ Resources \ and \ Energy.$ 

NOTE2: As for sign of "X", the number of companies means two or less. Therefore, import value does not describe the kind of the contract clearly.

 $NOTE3: Others\ include\ Viet\ Nam, Malaysia, Brunei, Indonesia, Iraq, Canada, Mexico, Colombia, Algeria, Cameroon, Gabon, Angola, Papua\ New\ Guinea.$ The number of companies that imported it from these countries is two or less.

(6)原油国別、契約期間別、CIF総額(令和1年度) / Import of Crude Oil Value(CIF) by Country and Contract(F.Y.2019

|          | 区分 |             | CIF総額(千ドル) (10 <sup>3</sup> \$ | 3)            |                          |
|----------|----|-------------|--------------------------------|---------------|--------------------------|
|          |    | 合計          | 長期契約                           | スポット契約        | Country                  |
| 国名       |    | Total Value | Term Contract                  | Spot Contract |                          |
|          |    |             |                                |               |                          |
| 合 計      |    | 73,099,975  | 49,756,973                     | 23,343,002    | Total                    |
| カザフスタン   |    | 697,666     | v                              | X             | Kazakhstan               |
|          |    | *           | Λ                              | Λ             |                          |
| イラン      |    | 287,290     | 287,290                        | _             | Iran                     |
| バーレーン    |    | 1,011,816   | _                              | 1,011,816     | Bahrain                  |
| サウジアラビア  |    | 25,008,305  | 23,293,201                     | 1,715,104     | Saudi Arabia             |
| クウェート    |    | 6,473,400   | 6,391,378                      | 82,022        | Kuwait                   |
| カタール     |    | 6,735,222   | 2,972,565                      | 3,762,657     | Qatar                    |
| オマーン     |    | 1,242,507   | X                              | X             | Oman                     |
| アラブ首長国連邦 |    | 23,881,119  | 13,288,119                     | 10,593,000    | United Arab Emirates     |
| ロシア      |    | 3,468,881   | 1,445,135                      | 2,023,746     | Russia                   |
| アメリカ合衆国  |    | 1,168,466   | X                              | X             | United States of America |
| エクアドル    |    | 876,179     | X                              | X             | Ecuador                  |
| オーストラリア  |    | 186,512     | X                              | X             | Australia                |
| その他      |    | 2,062,612   | 890,363                        | 1,172,249     | Others                   |

注1:出典は資源エネルギー庁「石油輸入調査」。

注2:2社以下の集計金額に係る箇所は、秘匿措置(X)を講じている。

注3:「その他」は、輸入実績が2社以下の国。令和1年度の内訳は、ベトナム、マレーシア、ブルネイ、インドネシア、イラク、カナダ、メキシコ、 アルジェリア、リビア、カメルーン、ガボン、アンゴラ、パプアニューギニア。

NOTE1: The source is "The oil import survey" by Agency for Natural Resources and Energy.

NOTE2: As for sign of "X", the number of companies means two or less. Therefore, import value does not describe the kind of the contract clearly.

NOTE3: Others include Viet Nam, Malaysia, Brunei, Indonesia, Iraq, Canada, Mexico, Algeria, Libya, Cameroon, Gabon, Angola, Papua New Guinea. The number of companies that imported it from these countries is two or less.

### (7)原油国別船積数量、FOB、運賃総額及び保険料総額(令和1年)/

Shipped Quantity.FOB.Freight and Insurance by Country (C.Y.2019)

| 区分       |                  | FOB         | 運賃総額       | 保険料総額      |                          |
|----------|------------------|-------------|------------|------------|--------------------------|
|          | Shipped Quantity |             | Freight    | Insurance  | Country                  |
|          | (バレル)            | (ドル/バレル)    | (千ドル)      | (千ドル)      | Country                  |
| 国名       | (barrel)         | (\$/barrel) | $(10^3\$)$ | $(10^3\$)$ |                          |
| 合 計      | 1,106,938,286    | 64.84       | 1,890,496  | 15,310     | Total                    |
| カザフスタン   | 6,902,713        | 65.83       | 25,117     | 66         | Kazakhstan               |
| イラン      | 17,136,615       | 62.28       | 27,947     | 968        | Iran                     |
| バーレーン    | 18,353,374       | 63.14       | 32,102     | 309        | Bahrain                  |
| サウジアラビア  | 390,767,063      | 64.72       | 655,207    | 4,426      | Saudi Arabia             |
| クウェート    | 92,703,981       | 64.21       | 168,245    | 871        | Kuwait                   |
| カタール     | 98,345,288       | 64.08       | 159,660    | 1,248      | Qatar                    |
| オマーン     | 21,156,798       | 65.30       | 34,919     | 116        | Oman                     |
| アラブ首長国連邦 | 330,575,927      | 65.52       | 528,498    | 5,240      | United Arab Emirates     |
| ロシア      | 56,059,956       | 66.97       | 46,285     | 701        | Russia                   |
| アメリカ合衆国  | 23,370,321       | 62.86       | 91,991     | 124        | United States of America |
| エクアドル    | 13,664,727       | 62.20       | 35,066     | 38         | Ecuador                  |
| オーストラリア  | 2,625,932        | 68.57       | 11,684     | 85         | Australia                |
| その他      | 35,275,591       | 64.05       | 73,775     | 1,119      | Others                   |

注1:出典は資源エネルギー庁「石油輸入調査」。

注2:「その他」は、輸入実績が2社以下の国。令和1年の内訳は、ベトナム、マレーシア、ブルネイ、インドネシア、イラク、カナダ、メキシコ、コロンビア、アルジェリア、カメルーン、ガボン、アンゴラ、パプアニューギニア。

 ${\tt NOTE1:}$  The source is "The oil import survey" by Agency for Natural Resources and Energy.

NOTE2: Others include Viet Nam, Malaysia, Brunei, Indonesia, Iraq, Canada, Mexico, Colombia, Algeria, Cameroon, Gabon, Angola, Papua New Guinea.

The number of companies that imported it from these countries is two or less.

### (8)原油国別船積数量、FOB、運賃総額及び保険料総額(令和1年度)/

Shipped Quantity, FOB, Freight and Insurance by Country (F.Y.2019)

|          | 区分 | 船積数量             | FOB         | 運賃総額       | 保険料総額      |                          |
|----------|----|------------------|-------------|------------|------------|--------------------------|
|          |    | Shipped Quantity |             | Freight    | Insurance  | Country                  |
|          |    | (バレル)            | (ドル/バレル)    | (千ドル)      | (千ドル)      | Country                  |
| 国名       |    | (barrel)         | (\$/barrel) | $(10^3\$)$ | $(10^3\$)$ |                          |
| 合 計      |    | 1,091,699,978    | 65.17       | 1,937,391  | 16,305     | Total                    |
| カザフスタン   |    | 10,351,362       | 63.46       | 41,653     | 117        | Kazakhstan               |
| イラン      |    | 4,264,587        | 65.70       | 6,801      | 284        | Iran                     |
| バーレーン    |    | 15,361,612       | 64.00       | 28,400     | 300        | Bahrain                  |
| サウジアラビア  |    | 371,899,997      | 65.45       | 662,853    | 4,517      | Saudi Arabia             |
| クウェート    |    | 97,389,123       | 64.62       | 179,093    | 1,130      | Kuwait                   |
| カタール     |    | 101,480,206      | 64.63       | 174,630    | 1,544      | Qatar                    |
| オマーン     |    | 18,521,191       | 65.46       | 30,025     | 147        | Oman                     |
| アラブ首長国連邦 |    | 356,828,237      | 65.27       | 587,345    | 6,322      | United Arab Emirates     |
| ロシア      |    | 51,889,863       | 65.99       | 45,708     | 688        | Russia                   |
| アメリカ合衆国  |    | 17,118,812       | 64.32       | 67,179     | 146        | United States of America |
| エクアドル    |    | 13,629,765       | 61.73       | 34,650     | 30         | Ecuador                  |
| オーストラリア  |    | 2,503,047        | 70.11       | 11,804     | 85         | Australia                |
| その他      |    | 30,462,176       | 65.47       | 67,250     | 997        | Others                   |

注1:出典は資源エネルギー庁「石油輸入調査」。

注2:「その他」は、輸入実績が2社以下の国。令和1年度の内訳は、ベトナム、マレーシア、ブルネイ、インドネシア、イラク、カナダ、メキシコ、アルジェリア、リビア、カメルーン、ガボン、アンゴラ、パプアニューギニア。

 ${\tt NOTE1:} The \ source \ is \ {\tt ``The \ oil \ import \ survey"} by \ Agency \ for \ Natural \ Resources \ and \ Energy.$ 

NOTE2: Others include Viet Nam, Malaysia, Brunei, Indonesia, Iraq, Canada, Mexico, Algeria, Libya, Cameroon, Gabon, Angola, Papua New Guinea.

The number of companies that imported it from these countries is two or less.

石油製品需給動態統計調查

# 石油製品製造業者・輸入業者月報 (その1)

(平成31年 月 分)

政府統計

| 첱        | 《大臣  | 1部   |
|----------|------|------|
| 童        | 経済産業 | 出部数  |
| 11111111 | %E   | 型型   |
| 統        | 光    | 月12日 |
| 幹        | 丑    | 器    |
| 華        | 提    | 提出期日 |
|          |      |      |

|     | 液化天然 <sup>がス</sup> (LNG) | (t)       | X1     |      |                            |       |         |        |         |                |                          |      |                |        |        |      |
|-----|--------------------------|-----------|--------|------|----------------------------|-------|---------|--------|---------|----------------|--------------------------|------|----------------|--------|--------|------|
|     | ガス<br>・ B ( L            | (t)       | TAT    |      |                            |       |         | /      |         |                |                          |      |                |        |        |      |
|     | 液化石油<br>P·P、P·BBB        | (t)       | 1      |      |                            |       |         |        |         |                |                          |      |                |        |        |      |
|     |                          | (t)       | 4      |      |                            |       |         |        |         |                |                          |      |                |        |        |      |
|     | グリースパ                    | (t)       | 7      |      |                            |       |         |        |         |                |                          |      |                |        |        |      |
|     | アスファルト グリース パラフィン        | (t)       | -      |      |                            |       |         |        |         |                |                          |      |                |        |        |      |
|     | 思                        | (k1)      | =      |      |                            |       |         |        |         |                |                          |      |                |        |        |      |
|     | 3・C重油                    | (k1)      |        |      |                            |       |         |        |         |                |                          |      |                |        |        |      |
|     | 重<br>A 重 油 B             | (k1)<br>E |        |      |                            |       |         |        |         |                |                          |      |                |        |        |      |
|     | 型 期                      | (k1)      | ū      |      |                            |       |         |        |         |                |                          |      |                |        |        |      |
|     | 灯 油                      | (k1)      | ٦      |      |                            |       |         |        |         |                |                          |      |                |        |        |      |
|     |                          | (k1)      | >      |      |                            |       | _       |        |         |                |                          |      |                |        |        |      |
|     | ンナフサ                     | (k1)      | a      |      |                            |       |         |        |         |                |                          |      |                |        |        |      |
|     | ガソリン                     | (k1)      | _      |      |                            | 1     | 10      |        | ٠       | ~              |                          |      |                | 2      |        | 1    |
| Д   | 梅                        | 中         | 0101   | 0102 | 0103                       | 0104  | 10105   | ₹ 0106 | 0107    | £ 0108         | 0109                     | 0110 | <u> 1</u> 0111 | į 0112 | Ł 0113 | 0114 |
| 妆   | 田田田                      |           | (100項人 | X    | 入業者より<br>・ 融 通             | こりの購入 | こよる増量   | こりの返還  | 引 間受 入量 | 5業者向販売         | i入業者への<br>融 運            | 出    | - よる減量         | 消費     | 明払出量   | 庫量   |
| 目別受 |                          |           | 生産部門よ  | 崳    | 製造業者・輸入業者より<br>の 購 入 ・ 融 通 | 販売業者よ | 品種振替に   | 石油化学よ  | その他の月   | 消費者・販売業者向販売    | 製造業者・輸入業者への<br>販 売 ・ 融 通 | 輸    | 品種振替に          | 回      | その他の月  | 末在   |
| 暗   |                          | 严         | ×      | 田    | 配                          | 熨     | $\prec$ | ■      | 1       | _ <i>``</i> >~ |                          |      |                |        |        | 月    |

| . 0              |
|------------------|
| <b>・ド輸出を含みます</b> |
| 「輸出」にはボン         |
| ただし、             |
| ド輸入を含みません。       |
| 「輸入」にはボン         |
| (洪)              |

| 完              |         | 2      |              | 海    |                          |
|----------------|---------|--------|--------------|------|--------------------------|
| 統計調査番号         |         | 9 0 0  | <b></b>      | 都消府県 |                          |
| ( 程事) (        |         |        |              |      | ( 世語)                    |
| - ±)           |         | - ±)   |              |      |                          |
| 本 社 ス は<br>  * | 되 (기 17 | #<br>H |              |      | 作 成 者 の 所 属語 署 名 及 び 氏 名 |
| 处              |         | - 47   | <del>√</del> | - 1  | 者の名                      |
| **             |         | *      | * *          |      | 告 義 務                    |
| 쇰              |         | 1      | <b>+</b>     |      | 報氏                       |

**(R** 

田

#

查票番号

6

0

 $\infty$ 

中

妝


占

(平成 年 月 日作成)

経済産業省(資源エネルギー庁資源・燃料部政策課)

石油製品需給動態統計調查







 $\widehat{\mathbb{R}}$ 

町

(平成31年

世

在

 $\mathbb{H}$ 

皿

消費者·販売業者向販売量

⇔ 卓

Ш

严

2. 品目別月間払出量(燃料油等)

В

Ø

0202

 $\gamma$ 

 $\supset$ 

 $\geq$ 

 $\tilde{\mathcal{R}}$ 

竣

泔

Щ

#

重

-Ш

 $\geq$  $\overline{\phantom{a}}$ 

0201

 $\supset$ 

 $\tilde{\mathcal{R}}$ 

竣

恒

Щ

#

重

-Ш

Ш

пΞ

0203

 $\overline{\phantom{a}}$ 

 $\geq$ 

 $\tilde{\mathcal{R}}$ 

Щ

割

6

0204

4

7

+

Щ

伙

 $\frac{1}{2}$ 

無

户

V

0205

4

V

+

 $\boxplus$ 

abla

6

ψ

| 重  | 産業大臣 | 数 1部  |
|----|------|-------|
| 計調 | 経済産  | 提出部   |
| 統  | 先    | 翌月12日 |
| 基幹 | 丑    |       |
| ## | 掃    | 提出    |
|    |      |       |
| (6 | ]    |       |

浟 靊 レギュラー

各 币 継 #

尔

Щ

#

妝  $\vdash$ 

濉

噩

統計調査番号

中

中

妝

占

継 緻

뻢

都道府県

省(資源エネルギー庁資源・燃料部政策課)

貅

涶

旍 粱

 $^{\circ}$ 

0 中

 $\infty$ 查

9

0 0

> を 継 伯

日作成) 町 #

(平成



0206

ガンリンエンジン用潤滑油

0207

ィーガアエンジン用潤滑油

Ĩh

0208

共

槧

鬞

Щ

囯

#

刮

6

W

票

0210

無

被

꽳

槧

0211

無

Н

廿

属

金

0209

無

槧

鬞

Щ

 $\lambda$ 

ζ,`

 $\langle \cdot \rangle$ 

Н

事

ෞ

0212

無

蘂

亃

鬞

#

無

0213

無

槧

鬞

承回

Щ

定

の都、

刮

6

N

0214

無

槧

鬞

0

刮

6

Y



## 

石油製品製造業者・輸入業者月報 (その3)

 基 幹 統 計 調 査

 提 出 先
 経済産業大臣

 提出期 型 翌月12日 提出部数 1部

(平成31年 月 分)

| ×                            | $\widehat{}$  |          |   |   |   |   |   |   |   |
|------------------------------|---|----------|---|---|---|---|---|---|---|
| 天<br>祭<br>九                  | Z (±)   | Ν        |   |   |   |   |   |   |   |
| 液化活                          | L<br>(  |          |   |   |   |   |   |   |   |
| K                            | B (   |          |   |   |   |   |   |   |   |
| 田                            | B<br>(t   | M        |   |   |   |   |   |   |   |
| P<br>不                       | P · B   |          |   |   |   |   |   |   |   |
| 液化                           | • P. (t)  | Γ        |   |   |   |   |   |   |   |
|                              |   |          |   |   |   |   |   |   |   |
| 1                            | t<br>T  | K        |   |   |   |   |   |   |   |
| ٠                            | $\begin{array}{cccccccccccccccccccccccccccccccccccc$  |          |   |   |   |   |   |   |   |
| =                            | į į   | ſ        |   |   |   |   |   |   |   |
| 3                            |   |          |   |   |   |   |   |   |   |
|                              | -<br>-<br>-<br>-<br>-<br>-<br>-<br>-<br>-<br>-<br>-<br>-<br>-<br>-<br>-<br>-<br>-<br>-<br>- | I        |   |   |   |   |   |   |   |
| 1                            | \ \ \ \ \   |          |   |   |   |   |   |   |   |
|                              |   |          |   |   |   |   |   |   |   |
| <u> </u>                     | # (K1)  | Н        |   |   |   |   |   |   |   |
|                              | 重 油 B・C重油 編 得 (K1) (K1) (K1) (K1) (K1)  |          |   |   |   |   |   |   |   |
| 無                            | • C ∄<br>(K1)   | G        |   |   |   |   |   |   |   |
|                              | B<br>無  |          |   |   |   |   |   |   |   |
| 1111                         | 重<br>K1)  | Œ        |   |   |   |   |   |   |   |
|                              | A   |          |   |   |   |   |   |   |   |
| 7                            | <b>∄</b> (∃   | E        |   |   |   |   |   |   |   |
| Ē                            | <u>(</u> )<br>坐   |          |   |   |   |   |   |   |   |
| j                            | ∰<br>(K1)   | D        |   |   |   |   |   |   |   |
| <u>1</u>                     | ₹   |          |   |   |   |   |   |   |   |
| \$\frac{\( \frac{1}{\chi} \) |   |          |   |   |   |   |   |   |   |
| ;;<br>H                      | <b>黎</b><br>米 N   | )        |   |   |   |   |   |   |   |
|                              |   |          |   |   |   |   |   |   |   |
|                              | /<br>(K1)   | В        |   |   |   |   |   |   |   |
| 7                            | (K1)  |          |   |   |   |   |   |   |   |
| 2                            | (K1)  | A        |   |   |   |   |   |   |   |
| 中                            | 国一小、等   |          |   |   |   |   |   |   |   |
|                              |   |          |   |   |   |   |   |   |   |
| 梅                            | <u>ئر</u><br>ا<br>ا   |          | 3 | 3 | 3 | 3 | 3 | 3 | 3 |
| <u>ا ۲</u>                   | Ш   |          |   |   |   |   |   |   |   |
|                              | ☐ /4<br>4   | 一多名      |   |   |   |   |   |   |   |
| 3. 国 別                       | 日 4 4 5 7 1   | メは中      |   |   |   |   |   |   |   |
| რ /                          | Ē   | <u>H</u> |   |   |   |   |   |   |   |

| (左 : K1) | 平 家 單        | E     | G |            |
|----------|--------------|-------|---|------------|
| <u></u>  | 界            | 無     |   |            |
|          | 規            | B・C重油 | F |            |
|          | 事            | A 重 A | 日 |            |
|          | 尹            |       | D |            |
|          | 松            | Ħ     |   |            |
|          | 毋            |       | C |            |
|          | Ĭ            |       |   |            |
|          | 2            | 然 芦 油 | В |            |
|          | \ 11 \(\mu\) | )     | A |            |
|          | 台            |       | / | 703        |
|          | 無            | 1     | 1 | 4          |
|          |              | Ш     |   | $\prec$    |
| 一条       |              |       |   | 輸          |
| オー       |              |       |   | <u>*</u> _ |
| ボン       |              |       |   | 7          |
| 4. 7     |              | ᄪ     |   | ¥          |

(注) ボンド輸入は、「1. 品目別受払」の外数とし、月間受入量の「輸入」に含めません。

|        | K        | _                                       |           |        |    |   |   |   |   |   |   |
|--------|----------|---|-----------|--------|----|---|---|---|---|---|---|
|        | 液化天然扩    | ( L N G                                 | (t)       | N      |    |   |   |   |   |   |   |
|        | 油ガス      | B · B                                   | (t)       | W      |    |   |   |   |   |   |   |
|        | 液化石      | P · P · B                               | (t)       | L      |    |   |   |   |   |   |   |
|        | 11       | ベンノイン                                   | (t)       | K      |    |   |   |   |   |   |   |
|        | 1        | ر<br>ا ر ک                              | (t)       | J      |    |   |   |   |   |   |   |
|        | 1        | 油 アスファルト クリース ハフノイン P・P、P・B B ・ B (LNG) | (t)       | Ι      |    |   |   |   |   |   |   |
|        | E        | 更                                       | (K1)      | Н      |    |   |   |   |   |   |   |
|        | 押        | B·C重油                                   | (K1)      | G      |    |   |   |   |   |   |   |
|        | 重        | 洪                                       | _         |        |    |   |   |   |   |   |   |
|        |          | <br>世<br>本                              | (K1)      | E      |    |   |   |   |   |   |   |
|        | <u>1</u> | Z<br>H                                  | (K1)      | D      |    |   |   |   |   |   |   |
|        | ジェッシュ    | 大然 芦 油                                  | (K1)      | Э      |    |   |   |   |   |   |   |
|        | ſ        |   | (K1)      | В      |    |   |   |   |   |   |   |
|        | 11 67 21 | + / / / R                               | 等<br>(K1) | А      |    |   |   |   |   |   |   |
|        | 各        |   | コード国子、番   |        |    |   |   |   |   |   |   |
|        | 無        |   | П         |        | 57 | 2 | 2 | 2 | 2 | 2 | 2 |
| 5.国别輸出 |          | ш<br>Щ                                  | を対対は日田    | 国人は出版名 |    |   |   |   |   |   |   |

(注) ボンド輸出は、「1. 品目別受払」の内数とし、月間払出量の「輸出」に含めてください。

**(R** 

Щ

#

阜

查票番

統計調査番号

6

0

9

0 0

都道府県

单

0 梅梅

 企業名

 (平成年月日作成)

産 業 省 (資源エネルギー庁資源・燃料部政策課)

経済



無

Ш

严

無

画

谷

種

無

政府統計

### 石油製品製造業者・輸入業者月報 (その4) 石油製品需給動態統計調查

経済産業大臣 查 噩 11111111 光 箈  $\boldsymbol{\Xi}$ 枓 基 ヹ

|    |           |     |         | (证明31年    | (\$\frac{1}{2} |       |    | 提 出 分      | 先 経済産業大臣   | _ |
|----|-----------|-----|---------|-----------|----------------|-------|----|------------|------------|---|
|    |           |     |         | + 10 3(+) |                |       |    | 提出期日 翌月12日 | 2月 提出部数 1部 |   |
|    |           |     |         |           |                |       |    |            |            |   |
|    |           |     |         |           |                |       |    |            | (単位 : KI)  |   |
| 重口 | <u>*/</u> | ĄX  | $\prec$ | 消         |                | 田     |    | 転送         | 月末在庫       |   |
|    |           | 直受入 | 転入      |           | 電力 用           | 石油化学用 | 8  |            |            |   |
|    |           | Α   | В       | C         | О              | 田     | ĹŢ | Ů          | Н          |   |
|    |           |     |         |           |                |       |    |            |            | - |
|    |           |     |         |           |                |       |    |            |            |   |
|    |           |     |         |           |                |       |    |            |            |   |
|    |           |     |         |           |                |       |    |            |            |   |
|    |           |     |         |           |                |       |    |            |            |   |
|    |           |     |         |           |                |       |    |            |            |   |
|    |           |     |         |           |                |       |    |            |            |   |
|    |           |     |         |           |                |       |    |            |            |   |
|    |           |     |         |           |                |       |    |            |            |   |
|    |           |     |         |           |                |       |    |            |            |   |
|    |           |     |         |           |                |       |    |            |            |   |
|    |           |     |         |           |                |       |    |            |            |   |
|    |           |     |         |           |                |       |    |            |            |   |
|    |           |     |         |           |                |       |    |            |            |   |
|    |           |     |         |           |                |       |    |            |            |   |
|    |           |     |         |           |                |       |    |            |            |   |
|    |           |     |         |           |                |       |    |            |            |   |
|    |           |     |         |           |                |       |    |            |            |   |
|    |           |     |         |           |                |       |    |            |            |   |
|    |           |     |         |           |                |       |    |            |            |   |
|    |           |     |         |           |                |       |    |            |            |   |
|    |           |     |         |           |                |       |    |            |            |   |
|    |           |     |         |           |                |       |    |            |            |   |

| *      |       |   |      |  |
|--------|-------|---|------|--|
| В      | 1 9   | 台 | 番    |  |
| 争      | 2 0   | 梅 |      |  |
| 番号     | 0     | 所 | 型    |  |
| 調査票割   | 5 8 1 | 継 | 翷    |  |
| 統計調査番号 | 9 0 0 | ተ | 都道府県 |  |
|        |       |   |      |  |

(注) 記入しきれない場合は、別用紙に記入してください。

岙 継 넴

夲

币

粣

#

日作成) Щ # (平成

省(資源エネルギー庁資源・燃料部政策課)

継

腄

茨 滋

|         | _           |                        |      |                                |                   |          |   |  |  |  |  |  |  |  |        |
|---------|-------------|------------------------|------|--------------------------------|-------------------|----------|---|--|--|--|--|--|--|--|--------|
|         |             |                        |      | mal mal                        | <u>*</u> /_       | 72       |   |  |  |  |  |  |  |  |        |
|         | Ι,          | _1                     |      | 原供給者<br>(Original<br>Supplier) | u<br>I            | 71       |   |  |  |  |  |  |  |  |        |
|         |             |                        | 超    | - E S S                        |                   | 20       |   |  |  |  |  |  |  |  |        |
|         | 1           | 栓角座案大臣<br>翌 月 15 日     |      | er.)                           | 3/                | 69       |   |  |  |  |  |  |  |  |        |
|         | 1           | 姓 翌                    |      | 送主<br>(Shipper)                | u<br>I            | 89       |   |  |  |  |  |  |  |  | 1      |
|         |             |                        |      |                                |                   | 9 67     |   |  |  |  |  |  |  |  |        |
|         | Ι,          | 11                     | .t=  | 用能区分                           | П — <u>г</u>      | 99 99    |   |  |  |  |  |  |  |  | Ш.     |
|         | 1           | 提出期日                   | 提出部数 | 各                              | <u>*/</u>         | 64 6     |   |  |  |  |  |  |  |  |        |
|         | 4           | 湖 端                    | 提工   | 船舶名称                           | u<br>I            | 63       |   |  |  |  |  |  |  |  | . 1-   |
|         | L           |                        |      | 型                              |                   | 62       |   |  |  |  |  |  |  |  | (電話番号  |
|         |             |                        |      | 典                              |                   | 60 61    |   |  |  |  |  |  |  |  | 電描描    |
|         |             |                        |      | 丑                              | <u>*</u>          | 59 6     | - |  |  |  |  |  |  |  |        |
|         |             |                        |      | 類                              | Ú                 | 28       |   |  |  |  |  |  |  |  |        |
|         |             |                        |      | <del>11C</del>                 |                   | 57       |   |  |  |  |  |  |  |  |        |
|         |             |                        |      | ш                              | ш                 | 5 56     |   |  |  |  |  |  |  |  |        |
|         |             |                        |      |                                |                   | 54 55    | - |  |  |  |  |  |  |  |        |
|         |             |                        |      | ыл                             | 田                 | 53       |   |  |  |  |  |  |  |  | 柘      |
|         |             |                        |      | 侃                              |                   | 52       |   |  |  |  |  |  |  |  | 作成者の職名 |
| 줕       |             |                        |      | 類                              | 併                 | 51       |   |  |  |  |  |  |  |  | おから    |
|         |             |                        |      | 岩                              |                   | 49 50    |   |  |  |  |  |  |  |  | 作瓦     |
|         |             |                        |      | \$                             |                   | 48 4     |   |  |  |  |  |  |  |  |        |
| 開       |             |                        |      | 無                              | Wt%               | 47       |   |  |  |  |  |  |  |  |        |
|         | $\supseteq$ |                        |      |                                | Wt                | 46       | · |  |  |  |  |  |  |  |        |
|         | 6           | $\widehat{\mathbb{A}}$ |      | 揺                              |                   | 4 45     | _ |  |  |  |  |  |  |  |        |
| $\prec$ | (201)       | H                      |      | I<br>英                         | ഥ                 | 43 44    |   |  |  |  |  |  |  |  |        |
|         | 脈           | ,                      |      | Д                              | °09               | 42       |   |  |  |  |  |  |  |  |        |
|         | 極           | 1年                     |      | A                              |                   | 41       |   |  |  |  |  |  |  |  |        |
|         | 霝           | (平成31年                 |      | 柘                              |                   | 9 40     |   |  |  |  |  |  |  |  |        |
|         | 無           | (平)                    |      | 種                              | <u>*</u> /_       | 38 39    | - |  |  |  |  |  |  |  |        |
| _       | 迪           |                        |      | 無                              | ń                 | 37       |   |  |  |  |  |  |  |  |        |
| 共       |             |                        |      | ~                              |                   | 36       |   |  |  |  |  |  |  |  |        |
|         |             |                        |      |                                |                   | 35       |   |  |  |  |  |  |  |  |        |
|         |             |                        |      | 岫                              |                   | 33 34    |   |  |  |  |  |  |  |  |        |
| 伍       |             |                        |      | 燅                              | <br>\A            | 32 3     |   |  |  |  |  |  |  |  |        |
|         | '           |                        |      | 民                              | 拉                 | 31       |   |  |  |  |  |  |  |  |        |
|         |             |                        |      | 極                              | 浀                 | э<br>э   |   |  |  |  |  |  |  |  |        |
| (5      | 1           |                        |      |                                |                   | 28 29 百万 |   |  |  |  |  |  |  |  |        |
|         | <u> </u>    |                        |      |                                | ₩ %               | 27 2     |   |  |  |  |  |  |  |  |        |
|         |             |                        |      | 型                              | 事業リード             | 26       |   |  |  |  |  |  |  |  |        |
|         |             |                        |      | 軽                              |                   | 1 25     |   |  |  |  |  |  |  |  |        |
|         |             |                        |      | 盘                              | (型)<br>(型)<br>(素) | 23 24    |   |  |  |  |  |  |  |  | Г      |
|         |             |                        |      |                                | 得 n               | 22 2     |   |  |  |  |  |  |  |  |        |
|         |             |                        |      |                                | ш                 | 21       |   |  |  |  |  |  |  |  |        |
|         |             |                        |      | ш                              | ш.                | 20       |   |  |  |  |  |  |  |  |        |
|         |             |                        |      | $\vdash$                       | 田                 | 18 19    |   |  |  |  |  |  |  |  |        |
|         |             |                        |      | 纸                              |                   | 17 18    |   |  |  |  |  |  |  |  |        |
|         | Ţ           | <u> </u>               |      | 民                              | 111               | 16 1     |   |  |  |  |  |  |  |  | l L    |
|         | 1 数         | 2                      |      | 〜                              | 卅                 | 15       |   |  |  |  |  |  |  |  |        |
|         | 1 2         | Š                      |      |                                |                   | 3 14     | _ |  |  |  |  |  |  |  |        |
| _       |             |                        |      | 表開口                            | <u> </u>          | 12 13    |   |  |  |  |  |  |  |  |        |
|         |             |                        |      |                                |                   |          |   |  |  |  |  |  |  |  | 1      |

省(資源エネルギー庁資源・燃料部政策課) 継 涶 浜 滋

Ш

Щ

#

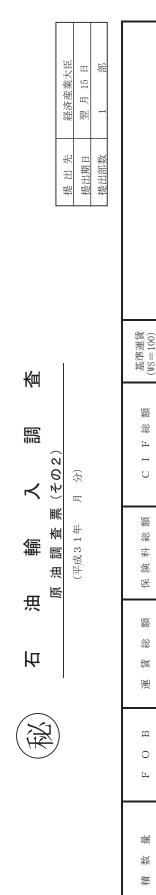
松 1

作成年月日

及び氏名

業名 넴

調査種別 企業コード



政府統計

| 垂                |             |   |         |  |  |   |   |   |   |   |   |   |
|------------------|-------------|---|---------|--|--|---|---|---|---|---|---|---|
| 基準運賃<br>(WS=100) | 単位: \$ /Mt  | 51 52 53 54                               | •       |  |  | • | • | • |   | • |   | • |
| C I F 総額         | \$ 0        |   | 十億 百万 千 |  |  |   |   |   |   |   |   |   |
| 保險料総額            | 単位:1,000 \$ | 42  | ₩       |  |  |   |   |   | • |   | • | • |
| 運賃総額             | 単位:1,000 \$ | 28 29 30 31 32 33 34 35 36                | 百万 千    |  |  |   |   |   |   |   |   |   |
| F O B            | 単位:\$/B     | 24 25 26 27 28 29                         |         |  |  |   | • |   |   |   | • | · |
| 船積数量             | 単位:バーレル     | 14 15 16 17 18 19 20 21 22 23 24 25 26 27 | 百万<br>千 |  |  |   |   |   |   |   |   |   |
| 表開口契約期間          |             | 12 13 14                                  |         |  |  |   |   |   |   |   |   |   |

経済産業省(資源エネルギー庁資源・燃料部政策課)

企業名

企業コード

調査種別 1 2

Ш

町

#

平

作成年月日

(電話番号

作成者の職名 及 び 氏 名